STAFF PERSPECTIVES CAMPUS CLIMATE

National results are shown in NAVY & WHITE |

results are shown in GRAY & BLACK

The campus climate for diversity spans multiple aspects of identity and encompasses a variety of contexts. In 2020, staff shared their views related to policies, professional relationships, and workload.

Opinions are fairly split about diversity-related hiring practices.

61% believe their institution has effective hiring practices and policies that increase staff diversity 48%

are satisfied with their institution's commitment to hiring underrepresented racial/ethnic minorities

Though some feel there is a chilly climate related to disability...

17% |



are displeased with the atmosphere for individuals with disabilities at their institution

7% have experienced discrimination due to their ability/disability status

...even more staff report climate issues related to age.



20% have experienced discrimination due to their age

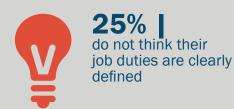
Staff have concerns about work capacity...



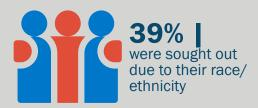
53% say that competing job priorities/ deadlines have been a source of stress



28% do not believe that their workload is manageable given the hours they are scheduled to work

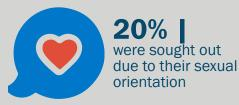


...which may be intensified for staff who are sought out by students due to their social identity.






35% were sought out due to their gender



Staff feel respected by some groups on

...and also share concerns about how they are perceived by colleagues.

campus more than others...



94% feel respected by students

71% | feel respected by faculty

68% feel respected by senior administrators



39% feel they have to work harder than their colleagues to be perceived as a competent administrator/staff member

17% |

do not feel that their contributions are valued by their department

10% do not feel that departmental colleagues care about their well-being

The Staff Climate Survey (SCS) is designed to assess the campus climate for diversity from the staff/administrator perspective.

HERI

Survey Source: Staff Climate Survey 2020

www.heri.ucla.edu/infographic/

facebook.com/HERI.CIRP in linkedin.com/company/heriucla

