The Changing First-Year Student: Challenges for 2011

AAC&U Annual Meeting January 27, 2011 San Francisco, CA

John H. Pryor
Higher Education Research Institute at UCLA



CIRP Freshman Survey

- Project of the Higher Education Research Institute at UCLA
- Comprehensive survey of incoming first-time full-time college students
- Beginning of longitudinal research program that continues with the YFCY, DLE, and CSS
- 45th year and over 15 million students total



CIRP Freshman Survey 2010

- Administered at
 - 420 colleges and universities
 - **261,511students**

- "Norms" (high response rates)
 - 279 colleges and universities
 - 201,818 students
 - Weighted to the 1.5 million entering students in four-year institutions



CIRP Conceptual Framework

- Student experience is comprehensive, multifaceted and inter-related, not focused on one or two issues
- Look at cognitive and affective domains
- Collect data that is:
 - Behavioral (what students do, i.e., study, interact, etc)
 - Psychological (attitudes, values, self-concept)
 - Environmental (campus climate, residence type)



Astin's I-E-O Model

ENVIRONMENT

YFCY/DLE/CSS


(e.g., residence, interactions with peers and faculty, curricular and co-curricular experiences)





INPUT

CIRP Freshman Survey
(previous academic performance,
financial concerns,
expectations, degree aspirations,
self-concept in high school, race, sex)



OUTCOME

YFCY/DLE/CSS

(gains in college, satisfaction with college, retention, post-college plans)



Emotional Health
Financial Concerns
Political Views
"Hidden" Disabilities
Gay and Lesbian Support
College Expectations

2010 FRESHMAN SURVEY FINDINGS



Emotional Health

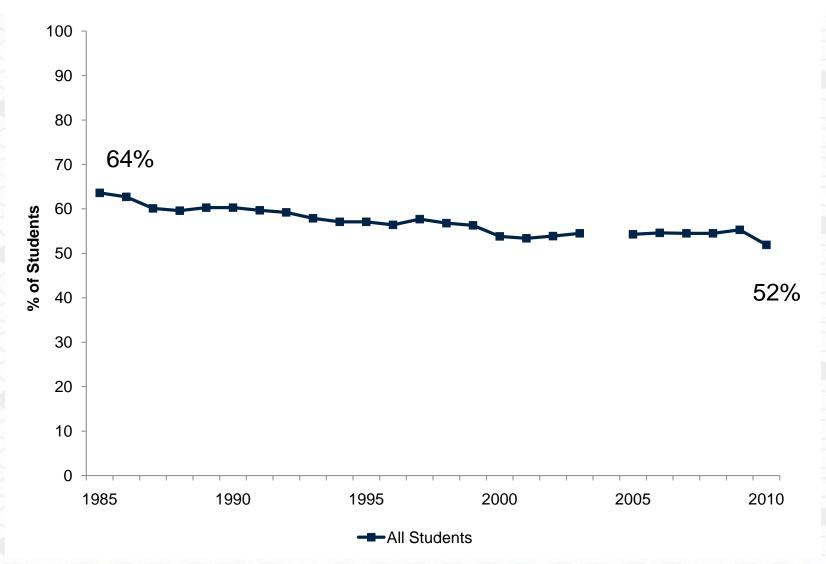
- **Financial Concerns**
- **Political Views**
- "Hidden" Disabilities
- Gay and Lesbian Support
- College Expectations

2010 FRESHMAN SURVEY FINDINGS



Emotional Health Self-Rating at 25-Year Low

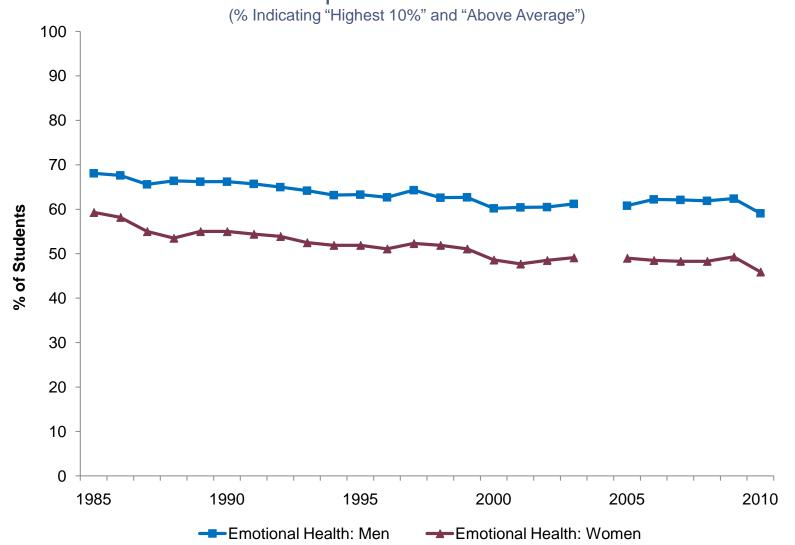
(% Indicating "Highest 10%" and "Above Average")





Fewer Women Rate Emotional Health High

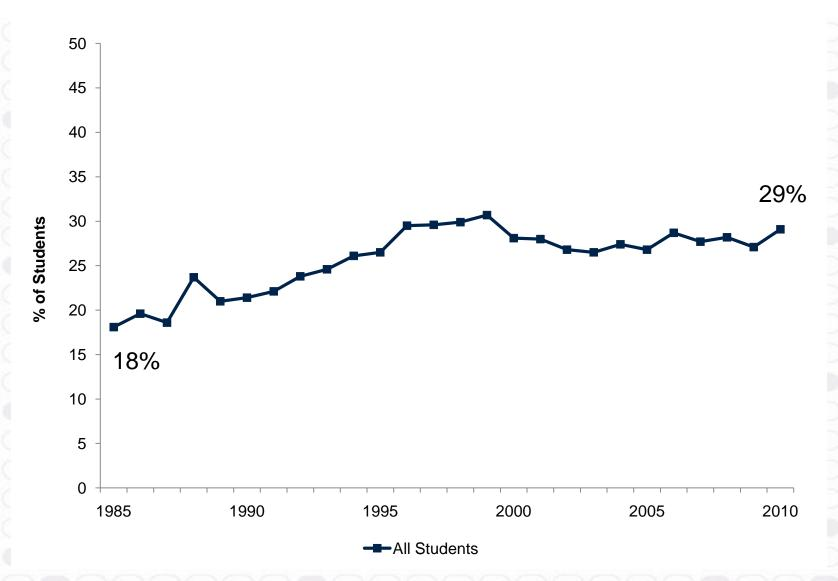
Gap Increased 50%





Increase in Feeling Overwhelmed

(% Indicating "Frequently" During Senior Year of High School)

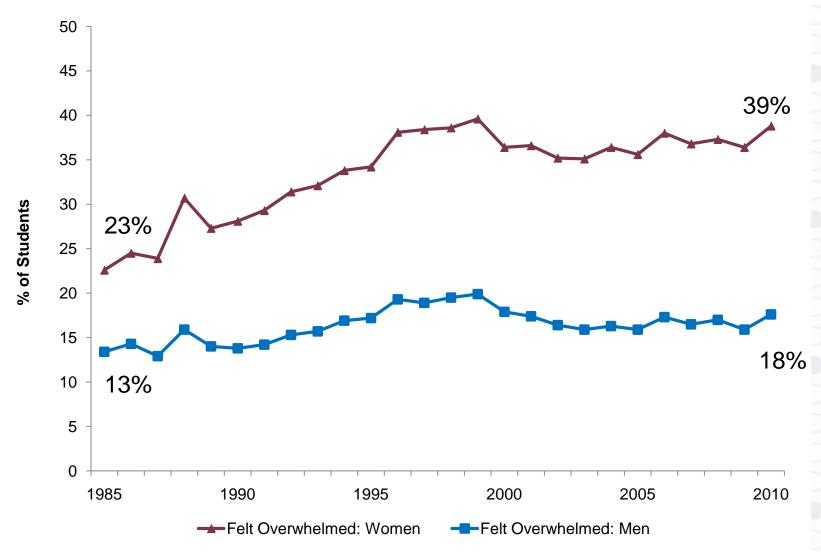




More Women Feeling Overwhelmed

Gap Increased 100%

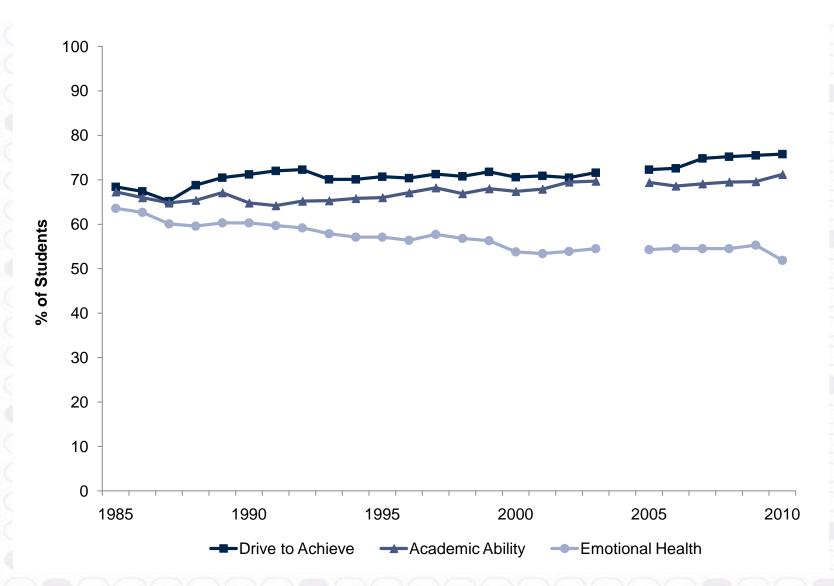
(% Indicating "Frequently" During Senior Year of High School, by Sex)





Trends in Student Self-Ratings

(% Indicating "Highest 10%" and "Above Average")





Summary

- Lower levels of emotional health and higher levels of feeling overwhelmed point towards increased stress in college.
- Women more likely to be impacted, gap increasing.
- Points towards increased importance of stress management and potential strain on counseling resources.



Emotional Health

Financial Concerns

Political Views

"Hidden" Disabilities

Gay and Lesbian Support

College Expectations

2010 FRESHMAN SURVEY FINDINGS



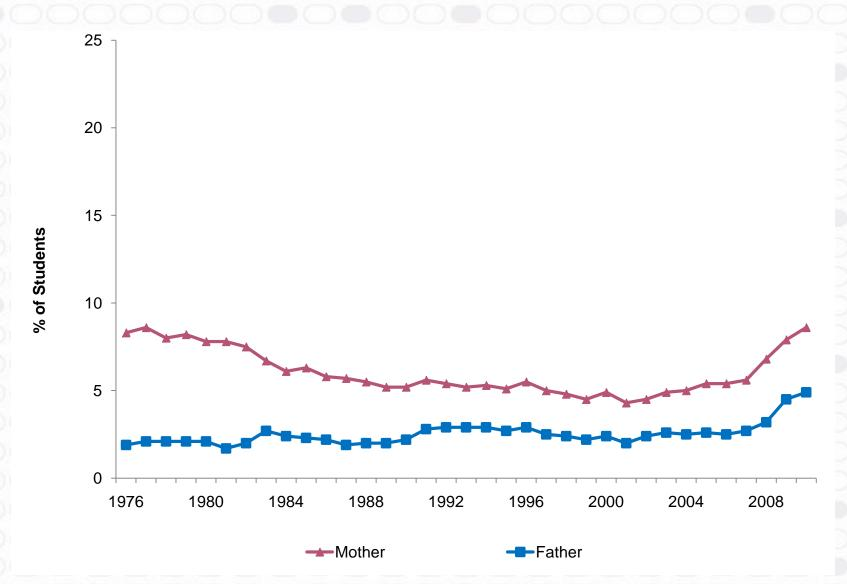
Funding College

- 53.1% using loans to attend college, similar to 2009
 - Up from 44.8% 9 years ago

- 73.4% receiving grants, scholarships, etc.
 - Up from 70.0% in 2009

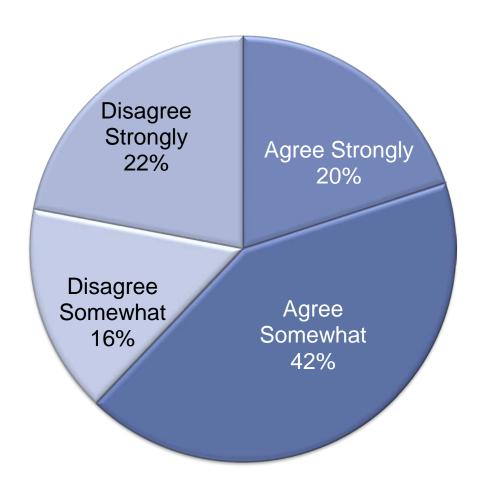


Continued High Parental Unemployment





"The Current Economic Situation Significantly Affected My College Choice"





Summary

- Economic situation continues to impact students.
 - More receive grants this year
 - Continued high numbers taking loans
 - Continued impact on college choice



Emotional Health

Financial Concerns

Political Views

"Hidden" Disabilities

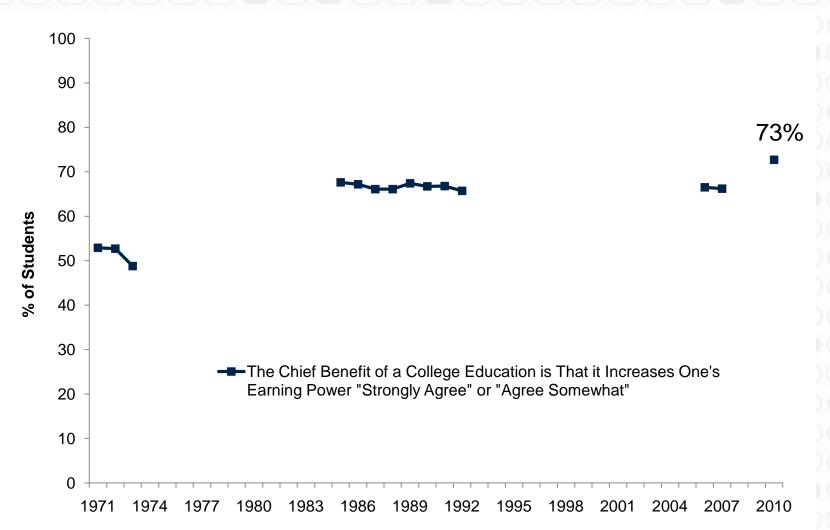
Gay and Lesbian Support

College Expectations

2010 FRESHMAN SURVEY FINDINGS

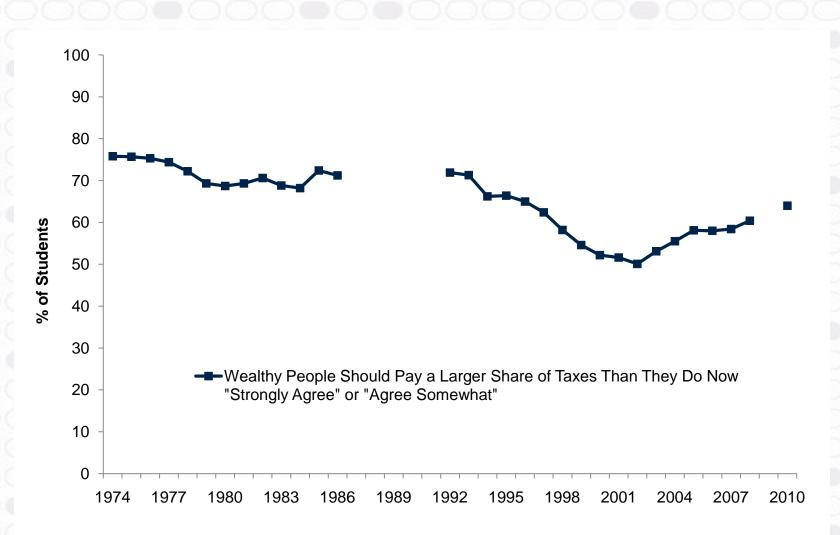


Recent Increase in "Chief Benefit of a College Education is that it Increases Earning Power"





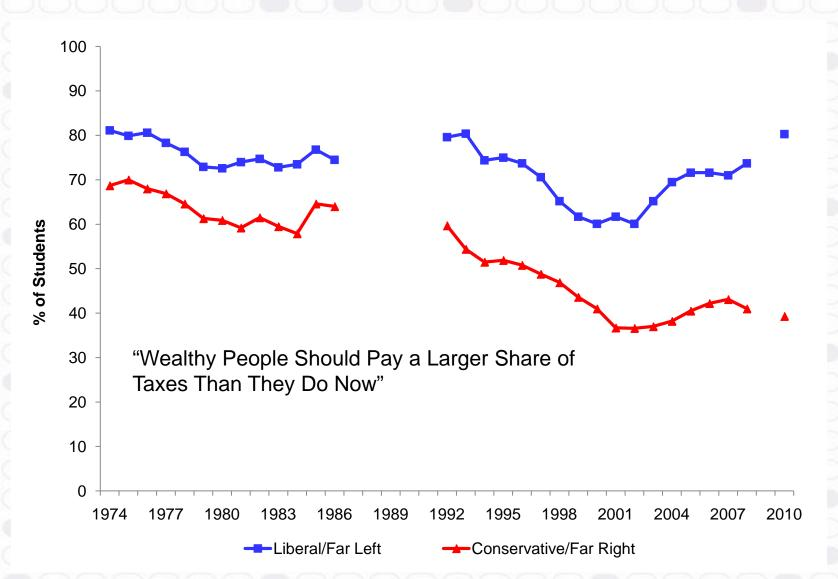
Recent Return to Higher Levels of Support for Wealthy People Paying More Taxes





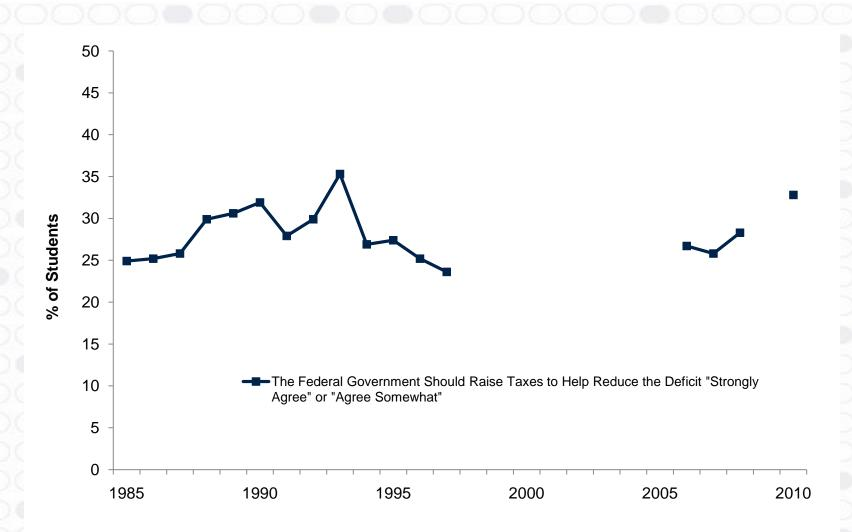
Polarization of Taxation by Political Orientation Increases

(% Indicating "Agree Strongly" and "Agree Somewhat")



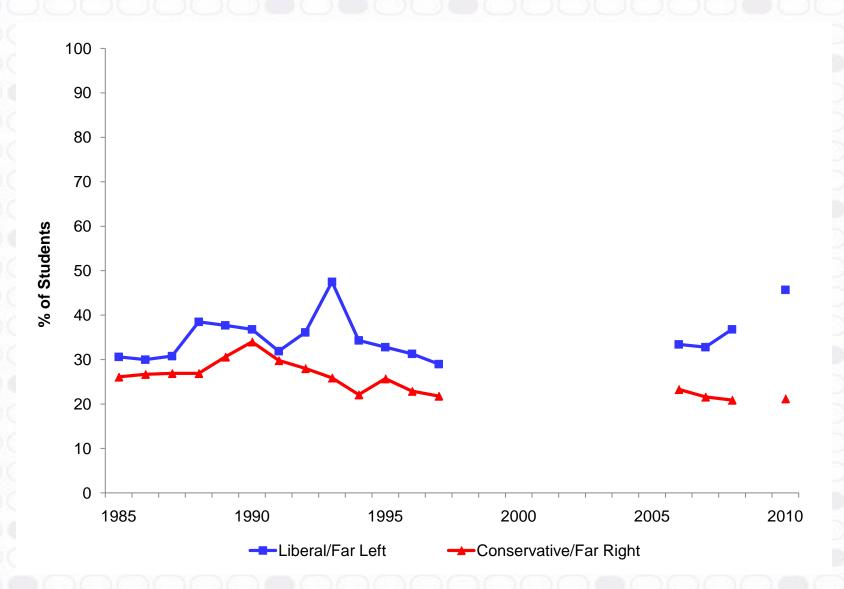


Increased Support for Raising Taxes to Reduce the Deficit



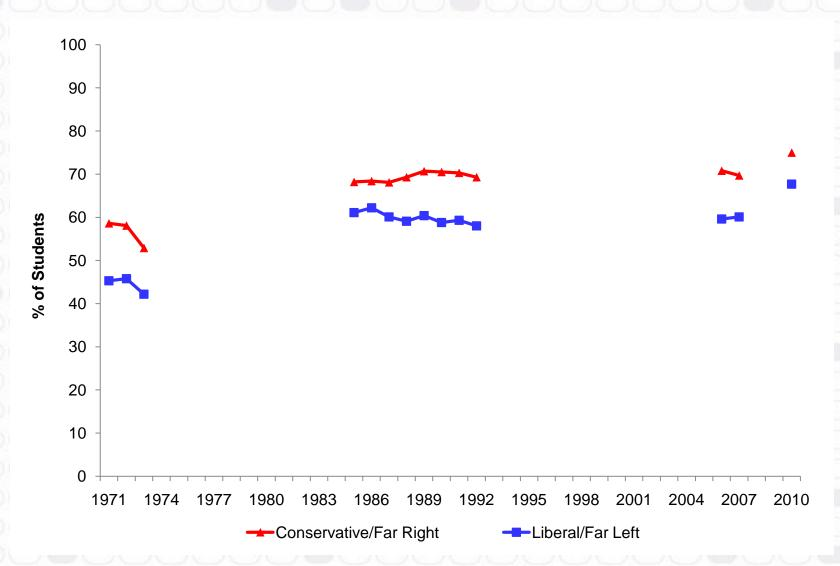


Increased Polarization By Political Orientation Increase Taxes to Reduce Deficit



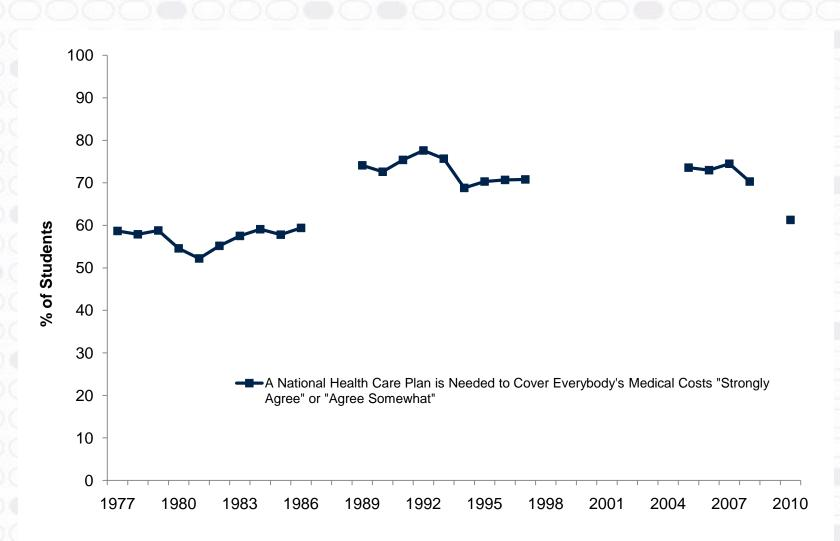


Chief Benefit is Increasing Earning Power by Political Orientation



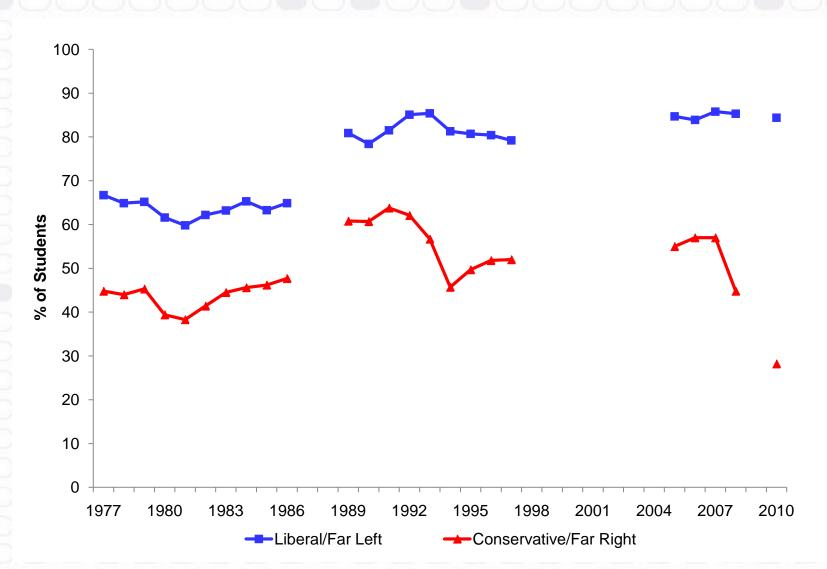


Recent Drop in Support for National Health Care





Support for National Health Care by Political Orientation





Summary

- Impact of the economy on student political views.
- Student more than ever see college as a way to increase earning power.
- Increased polarization of the political groups points towards potential student conflict, opportunity to promote civil discourse.



Emotional Health

Financial Concerns

Political Views

"Hidden" Disabilities

Gay and Lesbian Support

College Expectations

2010 FRESHMAN SURVEY FINDINGS



"Hidden" Disabilities

• New question in 2010:

Do you have any of the following disabilities or medical conditions?

Learning disability (dyslexia, etc.)

Attention-deficit/hyperactivity disorder (ADHD)

Physical disability (speech, sight, mobility, hearing, etc.)

Chronic illness (cancer, diabetes, autoimmune disorders, etc.)

Psychological disorder (depression, etc.)

Other

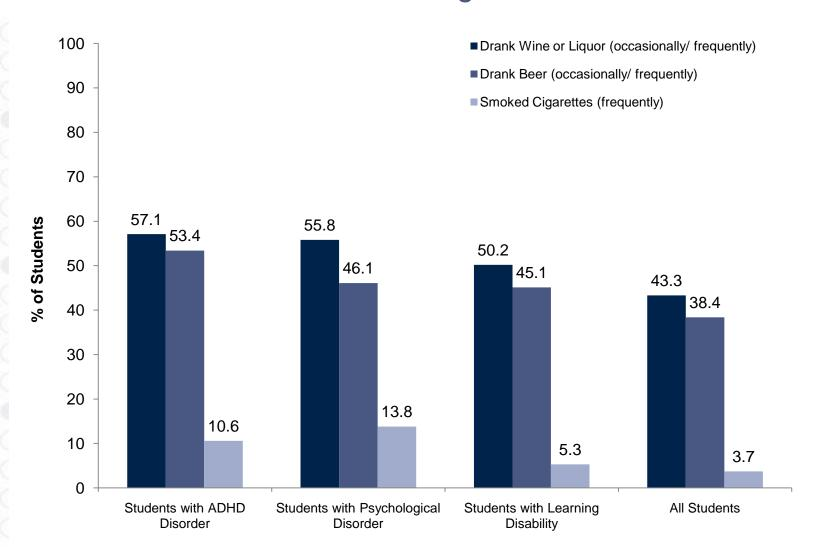


Incoming Students Reporting a Disability/Medical Condition

			All
Disability/Medical Condition	Men	Women	Students
Attention-deficit/hyperactivity disorder			
(ADHD)	6.4	3.8	5.0
Psychological disorder			
(depression, etc.)	2.6	4.9	3.8
Learning disability			
(dyslexia, etc.)	3.1	2.7	2.9
Physical disability (speech, sight, mobility, hearing, etc.)	2.7	2.7	2.7
Chronic illness (cancer, diabetes, autoimmune disorders, etc.)	1.3	2.1	1.8
Other	2.8	3.6	3.3
One reported disability/medical condition	11.9	11.9	11.9
2+ reported disabilities/medical conditions	2.5	2.9	2.7



Students with "Hidden" Disabilities Exhibit Greater Level of Risk Behaviors as High School Seniors



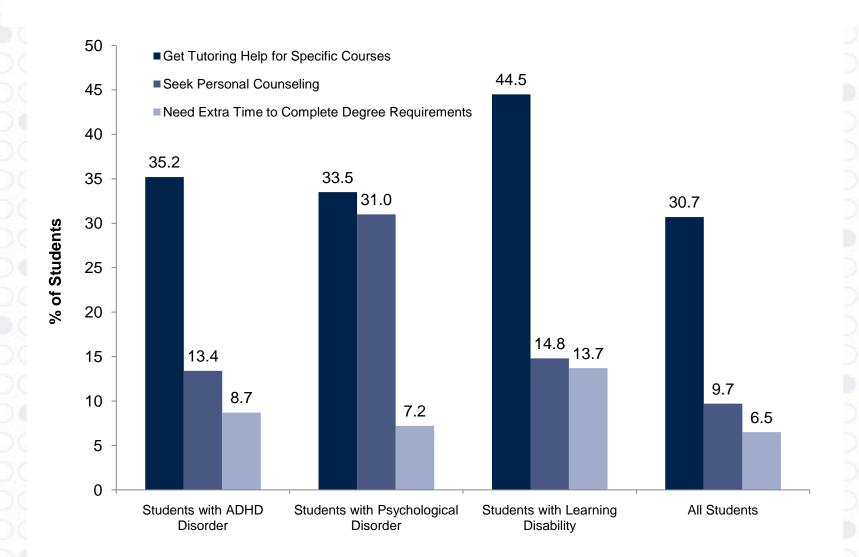


Comparative Characteristics

Disorder	Psychological Disorder	Students with Learning Disability	All Students
29.5	33.3	27.7	25.8
16.7	20.6	12.4	22.9
28.6	17.2	23.3	27.2
20.0	1 / .2	20.0	27.2
40.2	64.2	53 5	70.5
	29.5	29.5 33.3 16.7 20.6 28.6 17.2	29.5 33.3 27.7 16.7 20.6 12.4 28.6 17.2 23.3



Greater Expected Use of Support Services





Summary

- Students reporting single and multiple disabilities.
- Greater demands for services and resources not only for immediate effects of disability but also greater likelihood of alcohol and tobacco use.



Emotional Health

Financial Concerns

Political Views

"Hidden" Disabilities

Gay and Lesbian Support

College Expectations

2010 FRESHMAN SURVEY FINDINGS

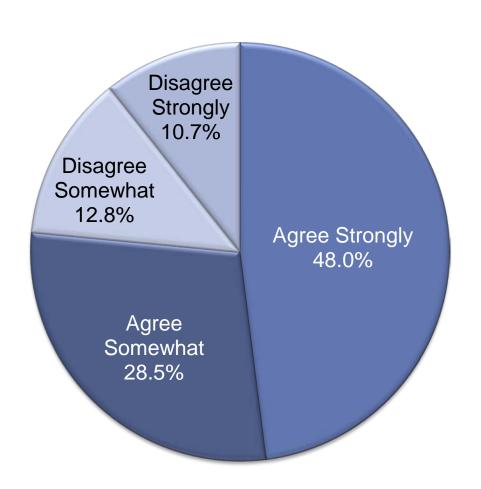


Support for Gays and Lesbians

- New question in 2010
 - "Gays and Lesbians should have the legal right to adopt a child"
 - Agree Strongly
 - Agree Somewhat
 - Disagree Somewhat
 - Disagree Strongly



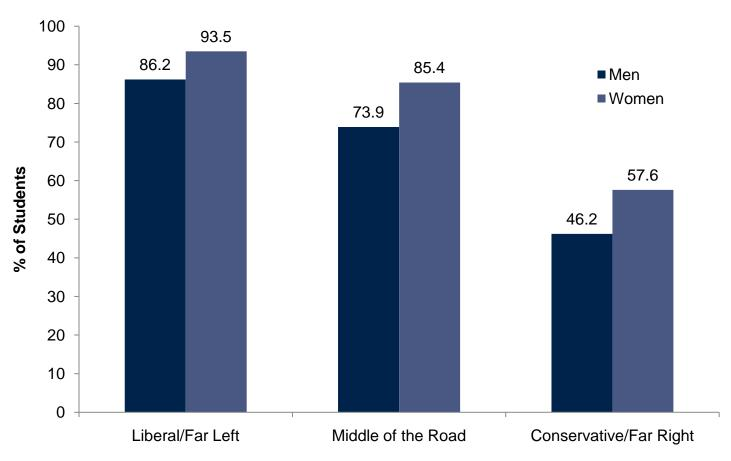
"Gays and Lesbians Should Have the Legal Right to Adopt a Child"

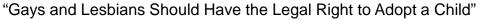




Over Half of Conservative Students Support the Legal Right of Gays and Lesbians to Adopt

(% Indicating "Agree Strongly" or "Agree Somewhat")







Emotional Health

Financial Concerns

Political Views

"Hidden" Disabilities

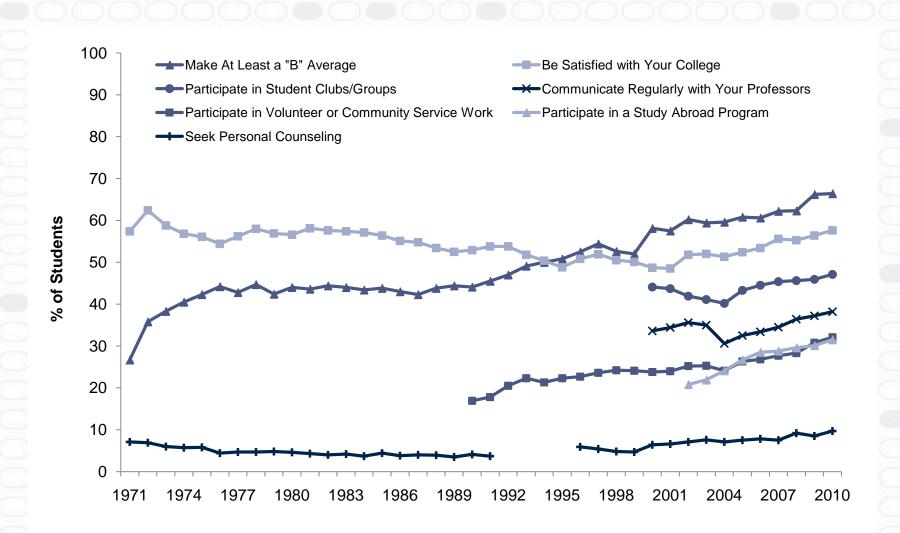
Gay and Lesbian Support

College Expectations

2010 FRESHMAN SURVEY FINDINGS



Trends in Expectations for College (% Indicating "Highest 10%" and "Above Average")





Summary

- Higher levels of feeling overwhelmed before coming to college and lower emotional health indicate potential for higher stress in college.
- Financial situation continues to impact student perceptions, affect social and political views.
- Political orientation polarizes students.
- Students entering college with multiple disabilities and expectations to use services.
- Good levels of support for gay and lesbian rights.
- Great expectations of the college experience



For More Information

www.heri.ucla.edu

john.pryor@ucla.edu



