THE AMERICAN FRESHMAN: NATIONAL NORMS FALL 2009

EXPANDED EDITION John H. Pryor Sylvia Hurtado Linda DeAngelo Laura Palucki Blake Serge Tran

The American Freshman: National Norms Fall 2009

Prepared by the Staff of the Cooperative Institutional Research Program

John H. Pryor Sylvia Hurtado Linda DeAngelo Laura Palucki Blake Serge Tran

Higher Education Research Institute Graduate School of Education & Information Studies University of California, Los Angeles

Distributed in association with University of California Press Berkeley, Los Angeles, London 2009

Higher Education Research Institute University of California, Los Angeles

Sylvia Hurtado, Professor and Director

HERI Affiliated Scholars

Walter R. Allen, Allan Murray Cartter Professor of Higher Education

Alexander W. Astin, Founding Director and Senior Scholar

Helen S. Astin, Senior Scholar

Mitchell J. Chang, Professor

Patricia M. McDonough, Professor

José Luis Santos, Assistant Professor

Linda J. Sax, Associate Professor

Rick Wagoner, Assistant Professor

Victor B. Sáenz, Assistant Professor, University of Texas at Austin

The Higher Education Research Institute (HERI) is based in the Graduate School of Education & Information Studies at the University of California, Los Angeles. The Institute serves as an interdisciplinary center for research, evaluation, information, policy studies, and research training in post-secondary education.

CIRP Advisory Committee

Betsy O. Barefoot

Co-Director and Senior Scholar

Policy Center on the First Year of College

Victor M. H. Borden

Associate Vice President and Professor

Indiana University

C. Anthony Broh

Consultant

Broh Consulting Services

Mark L. Gunty

Assistant Director of Institutional Research

University of Notre Dame

Kurt J. Keppler

Vice President for Student Affairs

Valdosta State University

David Shulenburger

Vice President for Academic Affairs

National Association of State Universities

and Land Grant Colleges

Sylvia Hurtado

Professor and Director, HERI

(ex-officio)

John H. Pryor

Director, CIRP

(ex-officio)

ACKNOWLEDGEMENTS: Cover design by Escott & Associates. Page layout and text design by The Oak Co. The authors wish to thank Kimberly R. Kelly, Colleen Quinn and Melissa Aragon for their assistance in the preparation of this book.

Published by the Higher Education Research Institute.

Distributed in association with University of California Press, Berkeley, Los Angeles, London 2009 Suggested citation:

Pryor, J. H., Hurtado, S., DeAngelo, L., Palucki Blake, L., & Tran, S. (2009). *The American freshman: National norms fall 2009*. Los Angeles: Higher Education Research Institute, UCLA.

To purchase additional copies of this monograph, please visit www.heri.ucla.edu or www.ucpress.edu An e-book edition with expanded tables is also available.

Copyright © 2009

By the Regents of the University of California

ISBN 978-1-878477-47-7 (paperback)

ISBN 978-1-878477-49-1 (e-book, expanded edition)



This report is dedicated to the memory of Eric Lee Dey, Professor at the University of Virginia and formerly the University of Michigan. Alexander Astin, the founder of CIRP, appointed Eric as the first person to succeed him as director of CIRP. Eric also served as associate director of HERI from 1991–93. He advanced survey research in higher education throughout his career, and published numerous articles using CIRP data. We are grateful for his contributions to HERI and to the field of higher education.

CONTENTS

| Introduction | 1 |
|--|-----------|
| The American Freshman: National Norms Fall 2009 | 5 |
| Introduction The American Freshman: National Norms Fall 2009 Financial Concerns Dominate Post-Election Changes in Political Orientation, Political Engagement, and Political Views Predispositions for Personal and Social Responsibility: Interconnections between Volunteerism, Perspective-Taking, and Values More Students Taking AP Classes and Exams, Racial/Ethnic Group Differences Still Evident Special Tutoring or Remedial Work Veterans Entering as First-Time, Full-Time Incoming Students Summary References The 2009 National Norms Full-Time, First-Time Freshmen by Institution Type All Respondents Male Respondents Female Respondents Full-Time, First-Time Freshmen by Institution Type and Selectivity Public/Private Universities and Nonsectarian 4-year Colleges Public, Catholic, and Other Religious 4-year Colleges Appendix A: Research Methodology Appendix B: The 2009 CIRP Freshman Survey Instrument Appendix C: Institutions Participating in the 2009 Freshman Survey Appendix D: The Precision of the Normative Data and Their Comparisons | |
| · · · · · · · · · · · · · · · · · · · | 8 |
| · · · · · · · · · · · · · · · · · · · | 10 |
| · · · · · · · · · · · · · · · · · · · | 13 |
| Special Tutoring or Remedial Work | 14 |
| Veterans Entering as First-Time, Full-Time Incoming Students | 15 |
| Summary | 16 |
| Financial Concerns Dominate Post-Election Changes in Political Orientation, Political Engagement, and Political Views Predispositions for Personal and Social Responsibility: Interconnections between Volunteerism, Perspective-Taking, and Values More Students Taking AP Classes and Exams, Racial/Ethnic Group Differences Still Evident Special Tutoring or Remedial Work Veterans Entering as First-Time, Full-Time Incoming Students Summary References The 2009 National Norms Full-Time, First-Time Freshmen by Institution Type All Respondents Male Respondents Female Respondents Female Respondents Full-Time, First-Time Freshmen by Institution Type and Selectivity Public/Private Universities and Nonsectarian 4-year Colleges Public, Catholic, and Other Religious 4-year Colleges Appendix A: Research Methodology Appendix B: The 2009 CIRP Freshman Survey Instrument Appendix C: Institutions Participating in the 2009 Freshman Survey Appendix D: The Precision of the Normative Data and Their Comparisons | |
| The 2009 National Norms | |
| Full-Time, First-Time Freshmen by Institution Type | |
| · | 19 |
| · | 43 |
| | 67 |
| | 0.4 |
| | 91 115 |
| Public, Catholic, and Other Religious 4-year Colleges | 113 |
| Appendix A: Research Methodology | 139 |
| Appendix B: The 2009 CIRP Freshman Survey Instrument | 147 |
| Appendix C: Institutions Participating in the 2009 Freshman Survey | 153 |
| Appendix D: The Precision of the Normative Data and Their Comparisons | 163 |
| About the Authors | 167 |

INTRODUCTION

Recent years have seen a resurgence of interest in accountability and assessment in higher education on a broad scale. Myriad forces have combined to bring us here, including calls from the federal government, state governments, education associations and watchdogs, as well as parents and students. With the cost of higher education increasing, and the means to pay for it decreasing, many have called for evidence that colleges and universities have an impact on their students. The Cooperative Institutional Research Program (CIRP) was founded over 40 years ago to assess the impact of college on two levels. First, to assist participating institutions at the local level by providing them with the answers to the latest questions about students and college impact through participation in the CIRP surveys. Secondly, by combining the results in a national representation of different types of colleges, we at the Higher Education Research Institute (HERI) provide benchmarking data to institutions. We also use the data in monographs, publications, and presentations that further the knowledge base about college students and college impact at the national level. As always, we remain committed to our mission of fostering institutional improvement and informing educational policy.

Colleges and universities that have collected longitudinal data using CIRP surveys—combining and matching the CIRP Freshman Survey data with subsequent data from the Your First College Year Survey and the College

Senior Survey—have found themselves in a good place to answer questions about institutional effectiveness. Data from the HERI Faculty Survey adds another perspective to what we know about the experiences and work life of faculty at our institutions.

With the cost of higher education increasing, and the means to pay for it decreasing, many have called for evidence that colleges and universities have an impact on their students.

A number of important studies using CIRP data were published this year, and here we highlight only a few (more can be found on the HERI website at www.heri.ucla.edu). Denson and Chang (2009) used CIRP Freshman Survey and College Senior Survey (CSS) data to examine racial diversity on campus, replicating findings that indicate that students who participate in classes and workshops that examine diversity show higher levels of academic skills, self-efficacy, and racial-cultural engagement. They also demonstrated on an institutional level that students on campuses with high levels of participation in such activities showed increases in these outcomes, regardless of their own personal

involvement. That the effects of such efforts on campus are so far reaching is encouraging to those working in the field to address inequity, especially when segments of the population prove hard to engage in such programs.

A centerpiece of our mission is providing valuable and actionable information to participating institutions.

Park (2009) showed that satisfaction with diversity on campus was influenced not only by the demographic make-up of the institution, but also satisfaction with campus climate and student attitudes towards issues such as affirmative action and racial discrimination. Since previous research using CIRP data (Astin, 1993) indicates a link between student satisfaction and retention, this is an important area for institutions to be aware of in their retention efforts.

DeAngelo (2009) portrayed the myriad ways in which an institution can impact a student's desire to pursue a PhD. Although previous CIRP research has indicated the importance of interacting with faculty in influencing PhD aspirations, this study underscored the importance of faculty encouragement for graduate study specifically in the desire to pursue the PhD, which was even more important than the actual experience of conducting research with a faculty member. DeAngelo's paper is a must read for institutions wishing to increase their ability to encourage students to pursue the PhD.

In a look at methodological issues, DeAngelo and Tran (2009) illustrated the high correlation between self-reported and actual SAT scores by matching CIRP Freshman Survey data and SAT data obtained directly from the College Board.

CIRP is continually improving. This includes revising our survey instruments as we further refine what we discover is important about the college experience and student outcomes.

These last few years we have placed an increased emphasis on multiple outcomes measures, expanded the already large range of college experiences we measure, and crafted new questions that allow us to measure the underlying constructs of the surveys with greater precision.

Because a centerpiece of our mission is providing valuable and actionable information to participating institutions, we have also made extensive additions to the reports that help campuses spend more time discussing results. This started with the addition of PowerPoint executive summaries of institutional data, which were made available several years ago, to the most recent additions of significance testing and graphical depictions of results.

We would occasionally hear from institutions that there was so much information in the CIRP surveys that it was sometimes overwhelming. To assist in processing the information we have rolled out two significant additions to standard reports. These include CIRP Constructs and CIRP Themes. The CIRP Themes organize results around a theme such as academic preparation, diversity, civic engagement, and academic enhancement experiences. The CIRP Constructs go one step further by combining the results of multiple questions that measure a

common underlying experience or outcome into one scale. To determine these broad underlying areas more precisely, we use Item Response Theory (IRT) to combine individual survey items into global measures that capture these areas. For the first time this monograph and the reports for our participating institutions contain results on several of these constructs.

It is a challenging time to be in higher education, as this year's findings concerning the impact of the economy on incoming first-year students illustrate. We encourage you to fully explore the results discussed in this monograph and the many other publications using CIRP data to assist in our joint quest to improve higher education.




John H. Pryor

Director

Cooperative Institutional Research Program



Sylvia HurtadoDirector
Higher Education Research Institute



THE AMERICAN FRESHMAN: NATIONAL NORMS FALL 2009

Economic concerns are at the forefront of the first-year student experience in 2009, reflecting the impact of the global economic downturn. The CIRP Freshman Survey documents both immediate effects, in terms of students' choice and funding for college, and portends long-term effects, such as major/career selection and changes in life goals. In recent years we have seen increases in political

(Pryor, Hurtado, DeAngelo, Sharkness, Romero, Korn, and Tran, 2008). The impact of sociohistorical factors such as the economy, the election of President Obama, and the President's call to service, will be important to follow in future first-year cohorts as well as with the CIRP follow-up surveys (the Your First College Year

engagement, social agency, and civic engagement

Economic concerns are at the forefront of the first-year student experience in 2009, reflecting the impact of the global economic downturn.

Survey and the College Senior Survey) that will help determine whether there are lasting effects on this generation of students.

The results in this monograph are based upon data from 219,864 first-time, full-time first-year students at 297 four-year colleges and universities of varying levels of selectivity and type in the United States. These data have been statistically adjusted to reflect the responses of the 1.4 million first-time full-time first-year students entering 1,555 four-year colleges and universities across the country in 2009. This means that differences of one percentage point reflect the characteristics, behavior, or attitudes of roughly 14,000 students nationally. This is the 44th consecutive year of the CIRP Freshman Survey. Collectively, the CIRP surveys contain data on over 15 million students over that time span.

Financial Concerns Dominate

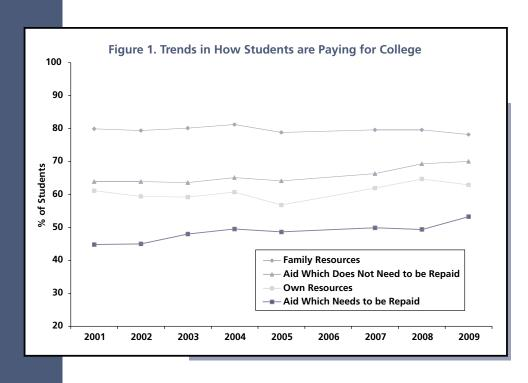
Today more incoming first-year students are concerned with their ability to finance their college education, with two out of three students reporting "some" (55.4%) or "major" (11.3%) concerns. Although the percentage with "major" concerns did not change appreciably from 2008, those with "some" concerns moved up 2.2 percentage points and continued to climb to its highest level since 1971. In practical terms, since last year roughly 30,000 more students now have some concern that they will not be able to finance their college education.

Most students (78.2%) still plan on funding their first year of college through family resources (such as parents), a figure that has been fairly stable since 2001, when we revised the response categories for this set of questions (see Figure 1). In our 2008 monograph we reported that more students were looking towards using their own resources from working and personal savings and in aid that need not be repaid, such as grants

(Pryor et al., 2008). We also reported that the percentage of first-year students taking out loans to pay for college in 2008 had not moved appreciably. As the economic downturn expanded in 2009 the percentage of first-year students using funds from sources that need not be repaid continued to climb (now at 70.0%, the highest in this nine-year period). We now also find, however, that incoming students are more likely to turn to loans, with 53.3% reporting using loans, up 3.9 percentage points from 49.4% in 2008 and at the highest point in this nine-year period. Most of these loans were in the range of \$3,000 to \$6,000, according to responses on the survey. Recent data from The Project on Student Debt at The Institute for College Access & Success reveals that average debt for graduating seniors in 2008 was \$23,200, up from \$18,650 in 2004, a figure that is rising annually by about 6% (Reed & Cheng, 2009). This means a greater debt burden upon graduation. Although in our study the overall figure of those in 2009 using aid that need not be repaid inched

up only slightly (from 69.3% in 2008 to 70.0% in 2009), more students are receiving grants for higher amounts. Those who report receiving aid of \$10,000 or more moved from 24.1% in 2008 to 26.1% in 2009.

While the need seems to be greater, getting a job to help pay college expenses was about as likely this year (49.3%) as last year (49.4%). This might reflect a pragmatic, or even a hopeful view of employment, as fewer students had jobs as high-school seniors in 2009 (62.8%) than their peers last year (66.4%) or in 2007 (69.3%). This likely is a reflection of the state of

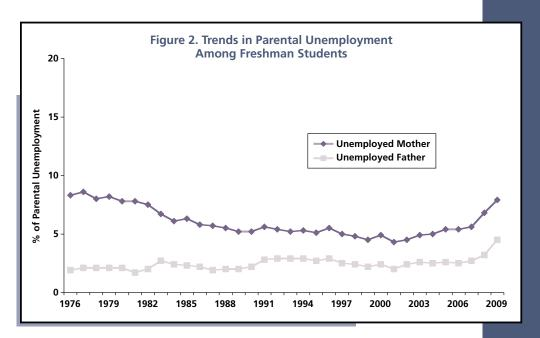


employment in the United States for youth. The US Bureau of Labor Statistics corroborates this finding, reporting that the youth labor force employment rate for July 2009 was 4.6 percentage points down from the same month in 2008 (to 51.4% from 56.0%) (US Bureau of Labor Statistics, 2009).

Students were not unique in having difficulty finding jobs.

More parents of incoming first-year students were unemployed in 2009 (see Figure 2). Four and a half percent of students reported that their fathers were unemployed, this is higher than at any other time in the 44-year history of the CIRP Freshman Survey. In addition, 7.9% of students reported that their mothers were unemployed, the highest percentage since 1979. As might be expected, parental employment status is related to the level of concern about financing college. Students with both parents employed comprise 83.5% of the population, and are the least likely to have major concerns, at 9.8%. Students who have two parents but only one is employed (10.0% of the population in the survey), are more likely to have major concerns, at 17.9%. In one-parent families in which that parent is employed (5.2% of the population in the survey), 15.5% of students had major concerns and when that parent is unemployed (0.5% of the population in the survey) the percentage climbs to 27.9%. In two-parent families in which both parents are unemployed (0.8% of the population in the survey), concerns about financing college climb further to 33.0% with major concerns about financing college.

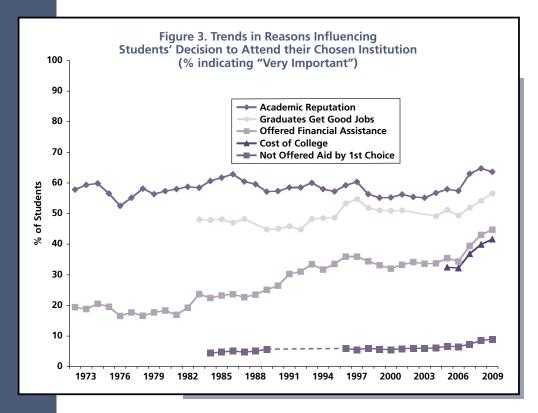
In this economic downturn fewer incoming first-year students plan to major in or seek a



career in business. Potential business majors dropped from 16.8% in 2008 to 14.4% in 2009, the lowest level seen for this category in 35 years. Business career aspirations also dropped from 14.1% in 2008 to 12.1% in 2009. This now puts business career aspirations at an all-time low going back to 1976.

Students were not unique in having difficulty finding jobs. More parents of incoming first-year students were unemployed in 2009.

College choice continues to be influenced by the economy. Last year saw all-time highs in the importance of cost and financial aid, and those trends continued this year, breaking all such records (see Figure 3). "The cost of attending this college" was a "very important" factor in determining where to attend for 41.6% of students, the highest it has ever been since this question was added to the survey. An offer of financial aid was a "very important" determining factor for 44.7% of incoming college students



in 2009, up from 43.0% in 2008 and 39.4% in 2007. Not being offered aid by their first choice was a "very important" reason for choosing their current college for 8.9% of incoming first-years, and the highest this figure has been since the question was first asked in 1984. Given the rising amount of debt burden, it is not surprising that the "graduates get good jobs" reason for choosing a college increased in importance in 2009 to 56.5%, the highest level seen since this question was introduced in 1983. With the job outlook for recent graduates diminishing, however, colleges will need to be able to deal with increasingly anxious students and monitor how such anxieties impact college experiences that may affect retention and degree attainment.

Post-Election Changes in Political Orientation, Political Engagement, and Political Views

Although a drop in the percentage of first-year students identifying as liberal might at first seem like a reaction to President Obama's first year in office, it actually follows a pattern seen in CIRP Freshman Survey data since President Carter was elected in 1976. As we reported last year (Pryor, et al., 2008), the 2008 first-year class contained the highest percentage of liberals since 1973, at 31.0%. In 2009, this dropped two percentage points to 29.0%, returning to preelection levels (29.3% in 2007). Following a political party change in the White House, regardless of the political party in the White House, in the next year there is a slight drop in the

percentage of liberal students and a slight increase in the percentage of conservative students (see Figure 4). The exception to this rule is for George W. Bush in 2001, when the percentages of liberal students increased (up 2.1 percentage points) and conservative students remained fairly stable (a change of 0.2 percentage points) in the year following the election.

Fewer first-year students in 2009 are discussing politics "frequently" than their counterparts were just one year ago. This year, 33.1% of first-year students reported discussing politics "frequently" during the last year, a drop of 2.5 percentage points from 35.6% in 2008. This slight drop in the year following the election of a new president is consistent with drops in discussing politics one year after a new presidential administration takes office in all years in which this question was asked on the freshman survey. Again, the exception to this rule is in 2001, in which we would have expected a decrease following an election year. In 2001 the percentage discussing politics "frequently" was

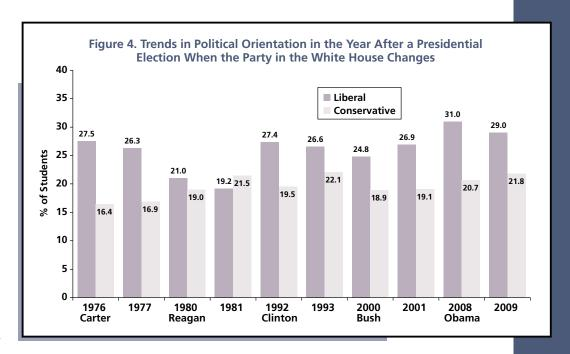
up from 16.4% in 2000 to 20.9%, an increase of 4.5 percentage points. These changes were likely due somewhat in part to the September 11th attacks (since a good number of schools administered the CIRP Freshman Survey before September 11th, the effect of the attacks is limited in the 2001 data).

The percentage of first-year students reporting that

keeping up to date with political affairs is "very important" or "essential" dropped also this year to 36.0% from 39.5% in 2008. This drop is consistent with drops in this personal goal among first-year students in the year after the election of a new president going back to President Reagan, but again we see an exception in the year after the 2000 election. In 2001 the percentage of students reporting that keeping up to date with political affairs was "very important" or "essential" grew to 31.4% from 28.1% rather than declined.

The percentage indicating that helping to promote racial understanding was "very important" or "essential" also dropped this year, perhaps as a result of the historic election of our first African American president. In 2008, just prior to electing President Obama, 37.3% of incoming first-year students indicated that helping to promote racial understanding was personally "very important" or "essential" compared to 33.1% in 2009, a drop of 4.2 percentage points. Drops were seen across all racial groups.

The drop in the importance of helping to promote racial understanding, however, must



be taken in context of the other items in this section of the survey on personal goals and values, many of which showed corresponding drops. Developing a meaningful philosophy of life dropped 3.4 percentage points. Influencing social values dropped 2.6 percentage points. The top goal for the second year in a row is being well off financially, at 78.1%, the highest this figure has been since first asked in 1966. The importance of raising a family is now the second-most-prevalent goal, at 74.7%. Thus, perhaps in a reaction to the economic downturn, in some students there is focusing inward towards achieving financial security and a corresponding drop in goals more in line with social agency. Colleges and universities with missions focused on increasing students' social values accustomed to record numbers of students embracing those personal goals will likely need to also address the concerns that students have about their own economic situation. As we will see in the next section, there are actions that campuses can take that can move students towards higher degrees of social agency and enable them to develop perspective-taking skills.

Predispositions for Personal and Social Responsibility: Interconnections between Volunteerism, Perspective-Taking, and Values

A renewed emphasis on personal and social responsibility is one of the hallmarks of the early twenty-first century. This renewal is evident in efforts such as calls to engage and renew community that came in response to the scholarship about the impending crisis emanating from the decline in community life in the United States (Putnam, 2000), to calls to service in the wake of events such as Hurricane Katrina, and to the expansion of national service programs such as AmeriCorps and Learn and Serve America. In higher education, these efforts have been matched by a new recognition of the importance of developing personal and social responsibility among students as a core goal of a college education. In 2004, the Association of American Colleges and Universities articulated five dimensions of personal and social responsibility for college students: Striving for Excellence, Cultivating Personal and Academic Integrity, Contributing to a Larger Community,

Figure 5. Trends in the Expectation for Doing Volunteer or Community Service Work in College

40
35
30
25
8 15
10
Participate in Volunteer or Community Service Work in College "Very Good Chance"

A record number of incoming first-year students expect to participate in community service or volunteer work during college.

Taking Seriously the Perspectives of Others, and Developing Competence in Ethical and Moral Reasoning (AAC&U, 2004). In this section we report on first-year college student predispositions related to two of these dimensions—contributing to a larger community, or social agency, and taking seriously the perspectives of others, or pluralistic orientation.

Volunteerism is central to developing a commitment to contribute to the larger community. This year, a record number of incoming first-year students expect to participate in community service or volunteer work during college, with 30.8% indicating that there is a "very good chance" they plan to engage civically in this manner. An additional 41.3% of freshmen in 2009 indicate that there is "some chance" they will volunteer during college, and less than

10 percent (6.3%) stated they have no intention of volunteering while they are in college. When this question was introduced to the CIRP Freshman Survey in 1990, only 16.9% of students indicated that there was a "very good chance" they would engage in volunteer or community service work during college, an increase of 82.2% in just under 20 years (see Figure 5). Though this rise has been steady since the early 90s, increases in this expectation picked up steam in the end of this decade, rising 27.8% just since 2004.

1991

1994

1997

2000

2003

2006

2009

Table 1. Expectation for Volunteering or Community Service Work in College by Participation in Volunteer Work in High School (percentages)

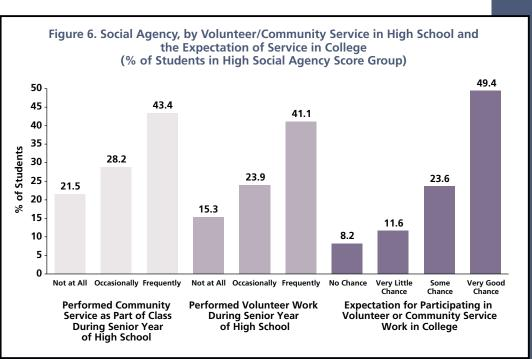
| Expectation for Volunteering/ | Frequenc | y of Volunteering in H | ligh School |
|-------------------------------|------------|------------------------|-------------|
| Community Service Work | Not at All | Occasionally | Frequently |
| No Chance | 20.9 | 4.9 | 1.7 |
| Very Little Chance | 40.2 | 24.2 | 8.0 |
| Some Chance | 30.8 | 48.5 | 33.4 |
| Very Good Chance | 8.2 | 22.3 | 56.9 |

Volunteer participation in high school predisposes students to volunteering and community service while in college. As shown in Table 1, as the frequency of volunteering in the year prior to

college increases so does the expectation for volunteering and community service in college. Most students who volunteered "frequently" in their last year of high school (56.9%) indicated that there was a "very good chance" they would continue volunteering in college. Of those students who did not volunteer in high school only a very small minority, 8.2%, expect to volunteer in college. Further, very few students (1.7%) who previously volunteered "frequently" reverse this trend and have no expectation that they will continue in college, whereas one out of five students (20.9%) who did not volunteer previously expects that they will continue in this fashion. Evidence also indicates that students who expect to volunteer in college actually do

volunteer. Results from a nationally representative sample of students at the end of the first year of college show that among students that indicate that there is a "very good chance" they will volunteer in college, 79.8% actually do so within the first year of college (DeAngelo, Hurtado, & Pryor, forthcoming). As high-school seniors, 85.3% of incoming first-year students volunteered "frequently" or "occasionally," the highest percentage since this question was asked in 1984.

Volunteering is also connected to social agency values among first-year students. A CIRP Construct formed from six items on the survey, Social Agency, measures the extent to which students' value political and social involvement in their community as a personal goal (see page 146 for the items used to create this and other CIRP Constructs). As shown in Figure 6, first-years who have volunteered or participated in community service as part of class in the year prior to starting college are much more likely to begin college with a high score on Social Agency values than those who have not had these experiences. In addition, as the frequency of service increases from "not at all" to "occasionally" to "frequently" so does the likelihood that a



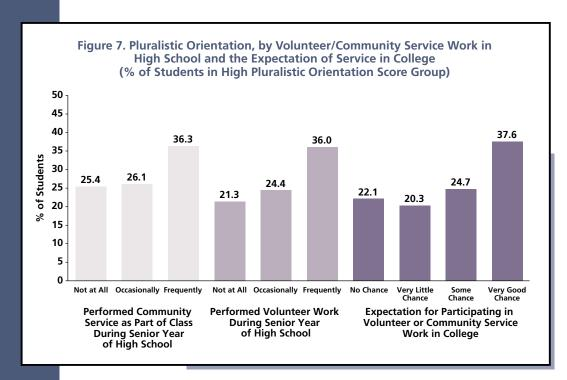
Incoming students who have volunteered in high school or expect to volunteer in college have a stronger pluralistic orientation than students without these experiences and expectations.

student will begin college with a stronger inclination toward social agency. For instance, among first-year students who reported that they "frequently" participated in community service as part of a class during the year prior to starting college, 43.4% score high on *Social Agency*, as compared to 28.2% of students who "occasionally" reported this activity, and 21.5% of students who did not report this activity. Further, regardless of service in high school, those who expect to engage in community service or volunteer work in college are much more likely to be committed to social agency than those without this expectation. Among

incoming first-years that report that there is a "very good chance" they will volunteer in college a near majority (49.4%) score high on *Social Agency* as compared to 11.6% of students who indicate that there is "very little chance," and a mere 8.2% of students who indicate that there is "no chance" they will volunteer or do community service work during college.

In addition to developing a commitment to the larger community, volunteer and community service work also predisposes students to take the perspectives of others seriously, especially when the commitment to volunteerism is strong. As shown in Figure 7, incoming students who have volunteered in high school or expect to volunteer in college have a stronger pluralistic orientation than students without these experiences and expectations. A CIRP Construct formed from five self-ratings variables on the survey, *Pluralistic Orientation* measures the skills and dispositions for living and working in a diverse society (see page 146 for the individual

items that make up the CIRP Constructs). Among students who volunteered "frequently" in high school or performed in community service as part of a class on a frequent basis a much higher percentage have a high Pluralistic Orientation score (36.0% and 36.3%, respectively) than do students who did these activities "occasionally" (24.4% and 26.1%, respectively) or "not at all" (23.1% and 25.4%, respectively). The same



pattern is evident among those who expect to do volunteer or community service work in college. Among students who indicate that there is a "very good chance" they will volunteer in college, 37.6% begin college with a high score on *Pluralistic Orientation* as compared to only 24.7% of those who indicate there is "some chance," 20.3% of those who indicate there is "very little chance," and 22.1% of those who indicate there is "no chance" they will volunteer or engage in community service work.

Thus despite the fact that we see slight decreases in the values and beliefs that contribute to social agency, institutions that wish to increase such values in their students know that the high desirability for community service and volunteering among incoming students, once achieved, can bring these levels up during college, potentially ameliorating the overarching economic concerns of students.

More Students Taking AP Classes and Exams, Racial/Ethnic Group Differences Still Evident

Since 2006 there have been slight increases in the number of incoming first-year students who report taking Advance Placement (AP) classes and exams in high school. Today more than two-thirds (67.9%) of all first-time, full-time entering students report taking at least one AP course in high school. While fewer students follow through to take AP examinations, the percentage taking at least one exam went up almost 10 percentage points from slightly over half, 50.9%, to 60.3% in the last five years.

Despite these increases, we continue to see differences between racial/ethnic groups in AP experiences (see Table 2). Opportunities in high schools often determine if students gain access to AP courses. While only 5.4% of entering firstyear students at four-year institutions reported attending a school where no AP courses were offered, this percentage was much higher among American Indian (9.1%) and African American (6.8%) students compared with White (5.3%) and Hispanic (3.6%) students. Hispanic students (at 54.3%) compare very favorably relative to other groups who report taking between 1 to 4 AP classes in high school (49.9% for White, 50.0% for multiracial students, 45.3% for African American students, and a low of 39.1% for American Indian students). However, Asian American students are more than twice as likely to take between 5 to 9 AP courses in high school compared to White students (33.8% and 15.4%, respectively). Asian American students

Table 2. Number of AP Courses Taken in High School, by Race and Ethnicity (percentages)

| Race/Ethnicity | Not offered at my High School | None | 1 to 4 | 5 to 9 | 10 to 14 |
|-----------------|-------------------------------|------|--------|--------|----------|
| American Indian | 9.1 | 41.0 | 39.1 | 9.2 | 0.8 |
| Asian | 5.8 | 11.0 | 42.5 | 33.8 | 6.4 |
| Black | 6.8 | 39.2 | 45.3 | 7.6 | 0.8 |
| Hispanic | 3.6 | 21.0 | 54.3 | 18.9 | 1.9 |
| White | 5.3 | 27.8 | 49.9 | 15.4 | 1.5 |
| Multi-Racial | 4.9 | 24.8 | 50.0 | 17.8 | 2.0 |
| Other | 7.8 | 24.7 | 47.6 | 17.1 | 2.5 |

are also four times more likely (6.4%) to report taking between 10 to 14 AP courses in high school compared with White students (1.5%). This pattern by race/ethnicity is similar for AP exam-taking, albeit with lower percentages.

Special Tutoring or Remedial Work

There has been a steady rise in the percentage of college students entering four-year institutions who report that they have had remedial work or special tutoring in high school in English, reading, math, social studies, science, and foreign languages. In fact, reported remedial work in high school by incoming college students is at the highest levels ever reported in the survey (with the one exception of social studies which reaches a similar high percentage in 1980). Students are most likely to report that they had remedial work in math and least likely in social studies. Looking across all categories, approximately one in five students (21.2%) entering a four-year college as a first-year student today has had special tutoring or remedial work in high school. And, almost twice as many (38.7%) believe that they will need special tutoring or remedial work in college.

There are some distinct gaps between having had tutoring or remedial work in the past and the perception of needing it during college (see Table 3). As might be predicted given the large numbers having had such work in high school, the subject area with the largest perceived need for remediation is mathematics. Although nearly one quarter (24.4%) feel they will need special tutoring or remediation in mathematics, only 14.5% indicated they had received special tutoring or done remedial work in the past. Similar gaps exist between expecting to need special tutoring or remedial work and having had some in the past for science (12.3% vs. 6.1%), writing (11.9% vs. 5.8%), and foreign language (11.3% vs. 5.9%). Two subject areas showing decreases in needing special tutoring or remediation are reading (6.5% vs. 5.0%) and social studies (4.5% vs. 3.9%). Disparities are also evident when we look at tutoring and remedial work by gender. Women are more likely to indicate they expect to need special tutoring or remediation than men in mathematics (29.2% vs. 18.8%) and science (15.1% vs. 8.9%). Men were more likely to indicate they need special tutoring or remediation in English (10.2% vs. 8.5%).

Table 3. Special Tutoring or Remedial Work in High School and College by High School Core Subject Areas (percentages)

| Subject Area | Had Special Tutoring or Remedial Work in High School | Need Special Tutoring or Remedial Work in College |
|----------------------|---|--|
| English | 7.2 | 9.2 |
| Reading | 6.5 | 5.0 |
| Mathematics | 14.5 | 24.4 |
| Social Studies | 4.5 | 3.9 |
| Science | 6.1 | 12.3 |
| Foreign Language | 5.9 | 11.3 |
| Writing | 5.8 | 11.9 |
| One or More Subjects | 21.2 | 38.7 |

Veterans Entering as First-Time, Full-Time Incoming Students

In 2009, given the renewed influx of veterans to college, we reintroduced the veteran status item on the CIRP Freshman Survey. This allows both HERI and the individual institutions using the survey to compare veterans entering college with non-veterans, as well as prepare for longitudinal studies that can examine the veteran student experience. Most of our schools, 202, reported having at least one entering first-year student who was a military veteran, comprising a total of 595 students reporting veteran status in this year's freshman norms.

Almost two-thirds of the veterans, 60.3%, were men. As we would expect, veterans tend to be older compared to their classmates, and as a result, fewer planned to live in college residence halls compared with students entering these same 202 colleges (59.9% versus 79.0%).

Although a similar proportion plan to live with family or other relatives (13.0% vs. 14.5%), they are much more likely to be living in a private home, apartment, or room (18.9% vs. 2.8%) or other type of campus housing (5.0% vs. 2.9%) compared to other students.

In terms of academic preparation, Figure 8 shows that veterans tend to report receiving significantly lower high-school grades than other students entering the same colleges. For example, at the high end of the grade continuum, other students are twice more likely (23.1%) to report receiving A or A+ grades than veterans (11.5%). At the lower end of the continuum, only 4.6% of students reported receiving a C+ or less in high school compared with 19.8% of veterans.

In a similar pattern as seen with the lower high school grades, more than half of veterans (57.6%) did not take AP classes (see Table 4). This was because either they were not offered at their high school (9.0%) or because they did not take any (48.6%) for some other reason.

Veterans are more likely to rate themselves higher on leadership ability.

This is compared with 5.3% (not offered) and 27.0% (not taken) among other students. Understandably, lower high school grades may have prevented students from enrolling in advanced course work. At the same time, veterans reported a need for special tutoring or remedial work in mathematics (35.8%) and writing (20.7%) at higher levels than other students at the same colleges (24.3% for math, 11.6% for writing). This pattern is important

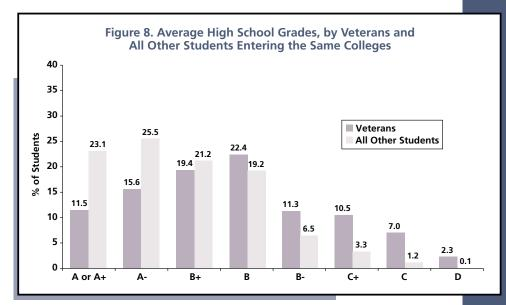


Table 4. Veterans Compared to Students at the Same Colleges (percentages)

| Survey Item | Veterans | Other Students |
|---|----------|----------------|
| AP Courses taken during high school | | |
| Not offered at my HS | 9.0 | 5.3 |
| None taken | 48.6 | 27.0 |
| Will need special tutoring or remedial work in: | | |
| Mathematics | 35.8 | 24.3 |
| Writing | 20.7 | 11.6 |
| CIRP Constructs "High Score Group" | | |
| Academic Self-Concept | 21.0 | 24.9 |
| Social Self-Concept | 43.6 | 29.6 |
| Self-Ratings: "Highest 10%" or "Above Average" | | |
| Leadership ability | 72.2 | 62.2 |
| "Very Good Chance" that I will: | | |
| Participate in student clubs/groups | 34.6 | 45.9 |
| Discuss course content with students outside of class | 37.1 | 46.1 |

in that most of the veterans have not been in a classroom context (as evidenced by responses on the survey) recently.

A smaller percentage of veterans are in the high score group on the Academic Self-Concept CIRP Construct (21.0% vs. 25.9% for all other students), but a much higher percentage of veterans are in the high score group on the Social Self-Concept CIRP Construct (43.6% vs. 29.6%) (see page 146 for a list of the items that comprise the CIRP Constructs). In particular, veterans are more likely to rate themselves higher on leadership ability. Though this is the case, fewer veterans expect that there is a "very good chance" that they will become involved in student clubs or groups (34.6% vs. 45.9%) or discuss course content with students outside of class (37.1% vs. 46.1%). It will be important for campuses to introduce veterans to both the academic and social milieu in college, engaging them socially and assisting them in meeting their academic goals.

Summary

The global economic downturn is having an impact on the characteristics, attitudes, and beliefs of incoming first-time students at four-year institutions. They are more concerned about finances, more likely to take out loans and need grants in higher amounts. They will likely be graduating with higher debts and have shifted majors and career aspirations away from business fields. Although the values of these students coming into college show a slight retrenching towards financial security and less towards social agency, there is hope that their increased desire for volunteering and community service will foster an increase in such attitudes during their college careers.

Although more first-year students are taking AP classes and exams, we also see an increase in students who feel that they will need special tutoring or remedial work in college. Disparity in the opportunities to take AP classes in high school persists among American Indian and African American students. At the same time that colleges and universities need to accommodate

such a wide range of abilities, from more remediation to more incoming students placing into higher level courses, they are under tremendous financial burdens. These burdens often lead more towards cuts in course offerings rather than expansions, and have potential to lead towards disappointment and frustration among both faculty and students.

The influx of veterans into colleges and universities indicates perhaps a need for special services in today's colleges and universities. They are more likely to report a need for special tutoring

and remediation, and their academic self-concept is lower. Although veteran students would benefit from increased involvement in the college community, they will need encouragement from student affairs personnel and faculty in order to increase their likelihood of success in college. As these students move through college it will be important to continue to monitor their behaviors, attitudes, and beliefs if we are to successfully intervene to ensure that their college experience allows them to attain their academic goals.

References

Association of American Colleges and Universities (AAC&U). (2004). *Taking responsibility for the quality of the baccalaureate degree*. Washington, DC: Association of American Colleges and Universities.

Astin, A. W. (1993). What matters in college?: Four critical years revisited. San Francisco: Jossey-Bass.

DeAngelo, L. (2009). *PhD Aspirations: The effect of grades, academic self-confidence, faculty encouragement and research on undergraduates.* Paper presented at the annual meeting of the American Educational Research Association, San Diego, CA.

DeAngelo, L., Hurtado, S., & Pryor, J. H. (2010, forthcoming). *Your first college year: National norms for the 2008 YFCY survey.* Los Angeles: Higher Education Research Institute, UCLA.

DeAngelo, L., & Tran, S. (2009). *Relying on self-reported SAT scores in college impact studies: Issues of accuracy and implications.* Paper presented at the annual meeting of the Association for the Study of Higher Education, Vancouver, BC.

Denson, N., & Chang, M. J. (2009). Racial diversity matters: The impact of diversity-related student engagement and institutional context. *American Educational Research Journal*, 46(2), 322–353.

Park, J. J. (2009). Are we satisfied?: A look at students satisfaction with diversity at traditionally white institutions. *The Review of Higher Education*, 32(3), 291–320.

Pryor, J. H., Hurtado, S., DeAngelo, L., Sharkness, J., Romero, L. C., Korn, W. S., & Tran, S. (2008). *The American freshman: National norms fall 2008.* Los Angeles: Higher Education Research Institute, UCLA.


Putnam, R. D. (2000). *Bowling alone: The collapse and revival of American community.* New York: Simon & Schuster.

Reed, M., & Cheng, D. (2009). Student debt and the class of 2008. http://projectonstudentdebt.org/files/pub/classof2008.pdf accessed on December 16, 2009.

US Bureau of Labor Statistics. (2009). Employment and unemployment among youth summary. Economic News Release, www.bls.gov/news.release/youth.nr0.htm accessed on December 15, 2009.

2009 National Norms

First-Time Full-Time Freshmen Men and Women



| | All Bacc | | alaureate itutions | | | 4-year Coll | eges | | Unive | Universities | | ck College Universiti | |
|---|--------------|------------|-----------------------|------------|------------|-------------|------------|------------|------------|--------------|-------------|--------------------------|-------------|
| | Institutions | 4-yr Coll | Universities | Public | Private | Nonsec | Catholic | Oth Relig | Public | Private | All HBCU | Public | Private |
| First-time, Full-time Freshmen | 219,864 | 120,900 | 98,964 | 42,939 | 77,961 | 30,456 | 19,955 | 27,550 | 62,216 | 36,748 | 5,490 | 2,340 | 3,150 |
| How old will you be on December 31 of this year? | | | | | | | | | | | | | |
| 17 or younger | 1.7 | 1.7 | 1.8 | 1.7 | 1.6 | 1.6 | 1.9 | 1.6 | 1.7 | 2.0 | 2.5 | 1.9 | 3.3 |
| 18 | 68.0 | 68.2 | 67.6 | 70.0 | 65.8 | 66.7 | 69.6 | 63.1 | 67.2 | 69.2 | 68.4 | 65.4 | 72.8 |
| 19 | 28.7 | 28.0 | 29.8 | 26.2 | 30.4 | 29.2 | 27.3 | 33.3 | 30.3 | 27.9 | 25.9 | 28.5 | 22.0 |
| 20 or older | 1.6 | 2.0 | 8.0 | 2.0 | 2.1 | 2.5 | 1.2 | 2.0 | 0.8 | 0.9 | 3.3 | 4.2 | 1.8 |
| Is English your native language? | | | | | | | | | | | | | |
| Yes | 91.6 | 93.2 | 89.1 | 92.8 | 93.7 | 92.2 | 92.6 | 95.8 | 89.3 | 88.6 | 98.5 | 98.7 | 98.2 |
| No | 8.4 | 6.8 | 10.9 | 7.2 | 6.3 | 7.8 | 7.4 | 4.2 | 10.7 | 11.4 | 1.5 | 1.3 | 1.8 |
| In what year did you graduate from high school? | | | | | | | | | | | | | |
| 2009 | 98.0 | 97.4 | 99.0 | 97.3 | 97.6 | 97.0 | 98.8 | 97.6 | 99.1 | 98.7 | 96.0 | 94.6 | 98.0 |
| 2008 | 1.3 | 1.6 | 0.7 | 1.6 | 1.6 | 2.1 | 8.0 | 1.6 | 0.6 | 1.0 | 2.4 | 3.1 | 1.3 |
| 2007 or earlier | 0.5 | 0.7 | 0.2 | 0.8 | 0.6 | 0.8 | 0.4 | 0.5 | 0.3 | 0.2 | 1.3 | 1.8 | 0.5 |
| Passed G.E.D./Never completed high school | 0.1 | 0.2 | 0.0 | 0.3 | 0.2 | 0.1 | 0.1 | 0.3 | 0.0 | 0.0 | 0.4 | 0.4 | 0.3 |
| How many miles is this college from your permanent home? | | | | | | | | | | | | | |
| 5 or less | 4.8 | 6.1 | 2.8 | 7.1 | 4.7 | 3.8 | 7.2 | 4.3 | 2.8 | 2.9 | 6.0 | 5.9 | 6.3 |
| 6 to 10 | 6.0 | 7.6 | 3.4 | 9.3 | 5.5 | 4.6 | 9.5 | 4.4 | 3.2 | 3.8 | 6.0 | 5.1 | 7.5 |
| 11 to 50 | 24.4 | 26.9 | 20.5 | 30.9 | 21.5 | 19.1 | 30.9 | 19.4 | 22.1 | 14.4 | 14.1 | 15.0 | 12.9 |
| 51 to 100 | 17.8 | 17.6 | 18.2 | 18.2 | 16.8 | 15.2 | 17.4 | 18.2 | 20.4 | 9.8 | 14.9 | 17.7 | 10.8 |
| 101 to 500 | 33.0 | 27.9 | 40.8 | 25.4 | 31.2 | 29.4 | 26.1 | 35.5 | 42.2 | 35.6 | 33.9 | 38.8 | 26.7 |
| Over 500 | 14.1 | 14.0 | 14.3 | 9.1 | 20.4 | 27.9 | 8.9 | 18.1 | 9.2 | 33.5 | 25.0 | 17.7 | 35.8 |
| What was your average grade in high school? | | | | | | | | | | | | | |
| A or A+ | 22.6 | 17.4 | 30.6 | 14.7 | 20.9 | 20.4 | 18.6 | 22.6 | 27.3 | 43.0 | 9.5 | 7.2 | 12.8 |
| A- | 25.5 | 22.3 | 30.4 | 21.1 | 23.8 | 24.9 | 24.4 | 22.4 | 29.9 | 32.6 | 11.3 | 9.3 | 14.2 |
| B+ | 21.5 | 22.8 | 19.5 | 23.7 | 21.6 | 22.4 | 23.8 | 19.7 | 20.7 | 14.8 | 20.4 | 19.1 | 22.4 |
| B | 19.5 | 22.8 | 14.5 | 25.2 | 19.5 | 19.5 | 21.8 | 18.6 | 16.4 | 7.5 | 21.6 | 21.6 | 21.7 |
| B- | 6.5 | 8.5 | 3.3 | 9.2 4.5 | 7.7 | 7.3 | 6.8 | 8.5 | 3.7 | 1.5 | 15.2 | 17.0 | 12.7 |
| C+ C | 3.2 1.2 | 4.5 1.7 | 1.2 0.5 | 1.6 | 4.5 1.9 | 3.9 1.6 | 3.4 1.1 | 5.5 2.7 | 1.4 0.5 | 0.5 0.2 | 15.1 6.5 | 17.8 7.6 | 11.1 4.9 |
| D | 0.1 | 0.1 | 0.0 | 0.1 | 0.1 | 0.1 | 0.0 | 0.1 | 0.0 | 0.2 | 0.3 | 0.3 | 0.4 |
| From what kind of high school did you graduate? | 0.1 | 0.1 | 0.0 | 0.1 | 0.1 | 0.1 | 0.0 | 0.1 | 0.0 | 0.0 | 0.4 | 0.5 | 0.4 |
| Public school (not charter or magnet) | 78.2 | 78.2 | 78.1 | 83.5 | 71.2 | 71.0 | 62.6 | 75.7 | 82.5 | 61.2 | 78.4 | 84.3 | 69.8 |
| Public charter school | 1.8 | 2.1 | 1.2 | 2.4 | 1.7 | 1.8 | 1.9 | 1.5 | 1.2 | 1.1 | 5.2 | 4.6 | 6.1 |
| Public magnet school | 3.1 | 2.8 | 3.5 | 2.8 | 2.9 | 3.5 | 2.0 | 2.6 | 3.3 | 3.9 | 8.0 | 6.8 | 9.9 |
| Private religious/parochial school | 10.5 | 10.4 | 10.7 | 7.8 | 13.8 | 10.2 | 25.5 | 12.0 | 8.7 | 18.3 | 5.6 | 3.0 | 9.4 |
| Private independent college-prep school | 5.9 | 5.7 | 6.3 | 3.0 | 9.3 | 12.9 | 7.6 | 6.3 | 3.9 | 15.3 | 2.6 | 1.3 | 4.7 |
| Home school | 0.6 | 0.8 | 0.3 | 0.6 | 1.1 | 0.6 | 0.5 | 1.9 | 0.3 | 0.3 | 0.1 | 0.0 | 0.2 |
| Prior to this term, have you ever taken courses for credit at this institution? | | | | | | | | | | | | | - |
| No | 95.9 | 95.7 | 96.3 | 95.7 | 95.7 | 95.4 | 95.2 | 96.2 | 96.4 | 96.1 | 92.2 | 94.3 | 89.2 |
| Yes | 4.1 | 4.3 | 3.7 | 4.3 | 4.3 | 4.6 | 4.8 | 3.8 | 3.6 | 3.9 | 7.8 | 5.7 | 10.8 |
| Since leaving high school, have you ever taken | | | J., | | | | | 2.0 | 3.0 | | | j., | . 3.0 |
| courses, whether for credit or not for credit, at any other institution (university, 4- or 2-year | | | | | | | | | | | | | |
| college, technical, vocational, or business school)? | 00.4 | 00.0 | 00.3 | 00.0 | 00.3 | 00.0 | 00.0 | 00.5 | 00.0 | 00.4 | 00.0 | 00.4 | 0.4.4 |
| No Yes | 89.1 | 89.6 | 88.2 | 89.9 | 89.2 | 89.6 | 89.6 | 88.5 | 88.0 | 89.1 | 86.8 | 88.4 | 84.4 |
| Yes | 10.9 | 10.4 | 11.8 | 10.1 | 10.8 | 10.4 | 10.4 | 11.5 | 12.0 | 10.9 | 13.2 | 11.6 | 15.6 |

| | All Bacc | | alaureate titutions | | | 4-year Coll | eges | | Unive | ersities | Black Colleges and Universities | | |
|--|--------------|-----------|------------------------|--------|---------|-------------|----------|-----------|--------|----------|------------------------------------|--------|---------|
| | Institutions | 4-yr Coll | Universities | Public | Private | Nonsec | Catholic | Oth Relig | Public | Private | All HBCU | Public | Private |
| Where do you plan to live during the fall term? With my family or other relatives | 14.2 | 19.2 | 6.5 | 25.5 | 10.7 | 10.4 | 17.8 | 7.5 | 6.6 | 6.0 | 9.3 | 7.4 | 12.0 |
| Other private home, apartment, or room | 2.8 | 2.6 | 3.2 | 3.4 | 1.5 | 2.3 | 17.0 | 0.8 | 3.9 | 0.4 | 2.9 | 3.0 | 2.7 |
| College residence hall | 79.5 | 75.0 | 86.4 | 66.8 | 85.9 | 85.1 | 79.8 | 89.7 | 84.8 | 92.2 | 84.0 | 85.2 | 82.2 |
| Fraternity or sorority house | 0.5 | 0.1 | 1.1 | 0.1 | 0.2 | 0.4 | 0.0 | 0.1 | 1.4 | 0.1 | 0.0 | 0.0 | 0.0 |
| Other campus student housing | 2.7 | 2.8 | 2.6 | 3.8 | 1.5 | 1.6 | 1.1 | 1.7 | 2.9 | 1.2 | 3.3 | 3.6 | 2.7 |
| Other Campus student nousing | 0.3 | 0.3 | 0.3 | 0.4 | 0.2 | 0.2 | 0.1 | 0.3 | 0.3 | 0.1 | 0.6 | 0.8 | 0.3 |
| To how many colleges other than this one did you apply for admission this year? | 0.5 | 0.5 | 0.5 | 0.1 | 0.2 | 0.2 | 0.1 | 0.5 | 0.5 | 0.1 | 0.0 | 0.0 | 0.5 |
| None | 14.1 | 14.5 | 13.3 | 16.0 | 12.6 | 12.5 | 9.3 | 14.3 | 14.6 | 8.4 | 9.1 | 9.9 | 7.8 |
| One | 10.5 | 11.1 | 9.7 | 12.4 | 9.4 | 8.4 | 7.6 | 11.3 | 10.7 | 5.9 | 7.3 | 7.5 | 6.8 |
| Two | 13.3 | 14.3 | 11.8 | 15.9 | 12.3 | 10.8 | 10.7 | 14.6 | 12.9 | 7.3 | 12.8 | 13.5 | 11.8 |
| Three | 15.7 | 17.2 | 13.5 | 18.3 | 15.8 | 14.5 | 15.3 | 17.4 | 14.5 | 9.5 | 18.7 | 19.1 | 18.1 |
| Four | 13.3 | 14.1 | 12.0 | 14.2 | 13.9 | 13.4 | 14.9 | 14.0 | 12.5 | 10.3 | 17.4 | 17.9 | 16.7 |
| Five | 9.9 | 9.9 | 10.0 | 9.3 | 10.7 | 11.0 | 12.1 | 9.6 | 9.9 | 10.5 | 12.7 | 12.9 | 12.4 |
| Six | 7.1 | 6.4 | 8.3 | 5.3 | 7.7 | 8.2 | 9.7 | 6.3 | 7.8 | 10.4 | 7.5 | 6.7 | 8.6 |
| Seven to ten | 12.6 | 9.9 | 16.9 | 7.2 | 13.5 | 16.0 | 16.0 | 9.7 | 14.2 | 27.2 | 10.2 | 9.0 | 12.1 |
| Eleven or more | 3.3 | 2.5 | 4.5 | 1.4 | 4.1 | 5.2 | 4.3 | 2.8 | 3.0 | 10.5 | 4.3 | 3.4 | 5.7 |
| Were you accepted by your first choice college? | | | | | | | | | | | | | |
| Yes | 79.2 | 81.7 | 75.3 | 81.8 | 81.6 | 80.0 | 80.9 | 83.7 | 76.8 | 69.6 | 78.0 | 78.4 | 77.4 |
| No | 20.8 | 18.3 | 24.7 | 18.2 | 18.4 | 20.0 | 19.1 | 16.3 | 23.2 | 30.4 | 22.0 | 21.6 | 22.6 |
| Is this college your: | | | | | | | | | | | | | |
| First choice? | 60.7 | 60.6 | 60.8 | 59.7 | 61.8 | 63.1 | 58.5 | 62.0 | 61.3 | 59.1 | 43.8 | 41.0 | 48.0 |
| Second choice? | 25.9 | 27.0 | 24.3 | 28.2 | 25.3 | 25.3 | 28.5 | 23.7 | 24.3 | 24.2 | 31.5 | 33.8 | 28.3 |
| Third choice? | 8.7 | 8.3 | 9.2 | 8.3 | 8.4 | 7.7 | 9.0 | 8.9 | 8.9 | 10.3 | 15.1 | 15.8 | 14.1 |
| Less than third choice? | 4.7 | 4.1 | 5.7 | 3.8 | 4.5 | 3.8 | 4.0 | 5.4 | 5.5 | 6.4 | 9.5 | 9.4 | 9.6 |
| Citizenship status: | | | | | | | | | | | | | |
| U.S. citizen | 96.5 | 97.1 | 95.7 | 97.8 | 96.2 | 94.3 | 97.7 | 97.4 | 96.3 | 93.5 | 99.0 | 99.3 | 98.5 |
| Permanent resident (green card) | 2.0 | 1.5 | 2.7 | 1.6 | 1.3 | 1.7 | 1.5 | 0.8 | 2.6 | 2.8 | 0.5 | 0.3 | 0.8 |
| Neither | 1.5 | 1.4 | 1.6 | 0.6 | 2.5 | 4.0 | 8.0 | 1.8 | 1.1 | 3.7 | 0.5 | 0.4 | 0.7 |
| Are you a veteran? | | | | | | | | | | | | | |
| No | 99.7 | 99.6 | 99.8 | 99.5 | 99.6 | 99.7 | 99.7 | 99.6 | 99.8 | 99.8 | 99.0 | 99.0 | 99.1 |
| Yes | 0.3 | 0.4 | 0.2 | 0.5 | 0.4 | 0.3 | 0.3 | 0.4 | 0.2 | 0.2 | 1.0 | 1.0 | 0.9 |
| Are your parents: | 70.2 | 67.4 | 75.0 | CE E | 60.2 | 60.0 | 70.2 | 60.4 | 72.0 | 70.0 | 22.2 | 20.0 | 25.5 |
| Both alive and living with each other? | 70.2 | 67.1 | 75.0 | 65.5 | 69.2 | 69.8 | 70.3 | 68.1 | 73.9 | 78.9 | 32.3 | 30.0 | 35.5 |
| Both alive, divorced or living apart? | 26.1 | 28.8 | 21.8 | 30.3 | 26.8 | 26.5 | 25.7 | 27.5 | 22.8 | 18.1 | 59.7 | 61.6 | 57.0 |
| One or both deceased? | 3.8 | 4.1 | 3.2 | 4.2 | 4.0 | 3.7 | 3.9 | 4.4 | 3.2 | 2.9 | 8.0 | 8.4 | 7.5 |
| Have you had any special tutoring or remedial work in any of the following subjects? | | | | | | | | | | | | | |
| English | 7.2 | 7.9 | 6.2 | 7.6 | 8.3 | 8.7 | 8.1 | 8.1 | 6.3 | 6.0 | 13.6 | 14.8 | 12.0 |
| Reading | 6.5 | 7.2 | 5.4 | 7.0 | 7.5 | 7.6 | 7.5 | 7.3 | 5.6 | 4.9 | 13.4 | 14.6 | 11.6 |
| Mathematics | 14.5 | 16.1 | 12.0 | 15.3 | 17.3 | 18.4 | 17.7 | 15.8 | 11.8 | 12.6 | 16.5 | 16.0 | 17.3 |
| Social Studies | 4.5 | 5.0 | 3.8 | 4.9 | 5.1 | 4.9 | 5.1 | 5.4 | 4.0 | 3.3 | 11.3 | 12.4 | 9.6 |
| Science | 6.1 | 6.7 | 5.4 | 6.1 | 7.4 | 7.7 | 7.0 | 7.2 | 5.3 | 5.8 | 10.6 | 11.2 | 9.6 |
| Foreign Language | 5.9 | 6.5 | 5.1 | 6.0 | 7.0 | 7.1 | 6.9 | 6.9 | 5.1 | 5.1 | 9.8 | 10.1 | 9.3 |
| Writing | 5.8 | 6.4 | 5.0 | 6.1 | 6.7 | 7.1 | 6.4 | 6.5 | 5.0 | 5.1 | 10.3 | 11.2 | 8.9 |

| | All Bacc | | alaureate itutions | | | 4-year Coll | eges | | Unive | ersities | Black Colleges and Universities | | |
|---|--------------|-----------|-----------------------|--------|---------|-------------|----------|-----------|--------|----------|------------------------------------|--------|---------|
| | Institutions | 4-yr Coll | Universities | Public | Private | Nonsec | Catholic | Oth Relig | Public | Private | All HBCU | Public | Private |
| Do you feel you will need any special tutoring or remedial work in any of the following subjects? | | | | | | | | | | | | | |
| English | 9.2 | 10.3 | 7.6 | 10.6 | 10.0 | 10.1 | 8.5 | 10.6 | 8.1 | 5.6 | 16.8 | 19.8 | 12.3 |
| Reading | 5.0 | 5.4 | 4.4 | 5.6 | 5.2 | 5.3 | 4.9 | 5.1 | 4.6 | 3.5 | 10.0 | 12.6 | 6.2 |
| Mathematics | 24.4 | 27.1 | 20.3 | 28.7 | 24.9 | 22.8 | 26.1 | 26.6 | 21.8 | 14.4 | 44.0 | 46.1 | 41.0 |
| Social Studies | 3.9 | 4.5 | 3.0 | 4.7 | 4.2 | 3.7 | 3.7 | 5.0 | 3.2 | 2.3 | 10.6 | 12.1 | 8.5 |
| Science | 12.3 | 12.9 | 11.4 | 13.0 | 12.7 | 11.0 | 14.1 | 13.9 | 12.0 | 9.1 | 22.3 | 23.5 | 20.6 |
| Foreign Language | 11.3 | 12.7 | 9.2 | 12.4 | 13.2 | 11.3 | 12.8 | 15.4 | 9.3 | 8.5 | 23.9 | 22.9 | 25.4 |
| Writing | 11.9 | 13.2 | 9.9 | 12.8 | 13.7 | 14.4 | 12.0 | 13.7 | 10.2 | 8.6 | 20.3 | 22.8 | 16.5 |
| How many Advanced Placement <u>courses</u> did you take in high school? | | | | | | | | | | | | | |
| Not offered at my high school | 5.4 | 5.9 | 4.6 | 4.8 | 7.2 | 7.2 | 5.2 | 8.2 | 4.3 | 5.6 | 8.3 | 8.4 | 8.1 |
| None | 26.7 | 33.7 | 16.2 | 35.5 | 31.3 | 28.5 | 34.9 | 32.4 | 18.3 | 8.1 | 43.1 | 46.8 | 37.7 |
| 1 to 4 | 49.2 | 49.2 | 49.3 | 49.9 | 48.3 | 48.0 | 50.5 | 47.4 | 50.9 | 43.2 | 42.2 | 39.7 | 45.9 |
| 5 to 9 | 16.6 | 10.2 | 26.2 | 8.8 | 12.0 | 14.7 | 8.8 | 10.7 | 23.5 | 36.8 | 5.0 | 3.5 | 7.2 |
| 10 to 14 | 1.9 | 0.8 | 3.4 | 0.7 | 1.0 | 1.3 | 0.5 | 1.0 | 2.8 | 5.8 | 0.9 | 1.0 | 0.7 |
| 15+ | 0.2 | 0.2 | 0.3 | 0.2 | 0.2 | 0.3 | 0.1 | 0.2 | 0.2 | 0.5 | 0.6 | 0.6 | 0.4 |
| How many Advanced Placement exams did you take in high school? | | | | | | | | | | | | | |
| Not offered at my high school | 5.7 | 6.4 | 4.7 | 5.4 | 7.6 | 7.3 | 5.5 | 9.0 | 4.7 | 4.9 | 9.6 | 10.0 | 9.0 |
| None | 34.0 | 42.1 | 22.2 | 44.5 | 38.9 | 35.2 | 43.2 | 40.8 | 25.0 | 12.1 | 51.8 | 55.7 | 46.2 |
| 1 to 4 | 44.7 | 43.1 | 47.1 | 43.1 | 43.0 | 44.0 | 44.1 | 41.3 | 47.6 | 45.1 | 34.1 | 30.9 | 38.6 |
| 5 to 9 | 14.0 | 7.9 | 23.1 | 6.5 | 9.7 | 12.5 | 6.7 | 8.2 | 20.5 | 32.7 | 3.6 | 2.4 | 5.2 |
| 10 to 14 | 1.4 | 0.5 | 2.7 | 0.4 | 0.7 | 0.9 | 0.3 | 0.6 | 2.2 | 4.8 | 0.5 | 0.5 | 0.6 |
| 15+ | 0.1 | 0.1 | 0.2 | 0.1 | 0.2 | 0.2 | 0.1 | 0.1 | 0.1 | 0.3 | 0.5 | 0.5 | 0.3 |
| What is the highest academic degree that you intend to obtain?—Highest Planned | | | | | | | | | | | | | |
| None | 0.8 | 1.1 | 0.5 | 1.0 | 1.1 | 1.2 | 1.0 | 1.2 | 0.6 | 0.4 | 2.1 | 2.2 | 1.9 |
| Vocational certificate | 0.1 | 0.1 | 0.1 | 0.1 | 0.2 | 0.2 | 0.2 | 0.2 | 0.1 | 0.1 | 0.2 | 0.2 | 0.1 |
| Associate (A.A. or equivalent) | 0.5 | 0.6 | 0.3 | 0.6 | 0.7 | 0.6 | 0.5 | 0.8 | 0.3 | 0.2 | 0.7 | 0.7 | 0.7 |
| Bachelor's degree (B.A., B.S., etc.) | 22.1 | 24.5 | 18.6 | 26.1 | 22.4 | 22.5 | 19.3 | 23.9 | 20.5 | 11.7 | 12.7 | 16.0 | 8.0 |
| Master's degree (M.A., M.S., etc.) | 42.4 | 43.5 | 40.7 | 45.2 | 41.3 | 41.0 | 44.0 | 40.2 | 41.6 | 37.4 | 34.3 | 39.3 | 27.0 |
| Ph.D. or Ed.D. | 18.2 | 17.2 | 19.8 | 16.1 | 18.5 | 19.1 | 17.5 | 18.5 | 19.4 | 21.4 | 28.5 | 25.4 | 33.1 |
| M.D., D.O., D.D.S., or D.V.M. | 9.8 | 7.4 | 13.4 | 6.2 | 9.0 | 8.3 | 11.0 | 8.7 | 12.3 | 17.7 | 11.3 | 7.2 | 17.2 |
| J.D. (Law) | 4.5 | 3.8 | 5.4 | 3.1 | 4.8 | 5.2 | 4.8 | 4.3 | 4.2 | 9.8 | 6.7 | 5.1 | 9.1 |
| B.D. or M.DIV. (Divinity) | 0.3 | 0.3 | 0.2 | 0.3 | 0.4 | 0.2 | 0.2 | 0.6 | 0.2 | 0.2 | 0.8 | 0.7 | 0.8 |
| Other | 1.3 | 1.4 | 1.0 | 1.3 | 1.6 | 1.6 | 1.5 | 1.6 | 0.9 | 1.3 | 2.7 | 3.3 | 2.0 |

| | All Bacc | | alaureate itutions | | | 4-year Coll | eges | | Unive | ersities | Black Colleges and Universities | | |
|--|---|---|--|---|---|---|---|---|---|--|--|---|---|
| | Institutions | 4-yr Coll | Universities | Public | Private | Nonsec | Catholic | Oth Relig | Public | Private | All HBCU | Public | Private |
| What is the highest academic degree that you intend to obtain?—Highest Planned at This College | | | | | | | | | | | | | |
| None Vocational certificate Associate (A.A. or equivalent) Bachelor's degree (B.A., B.S., etc.) Master's degree (M.A., M.S., etc.) Ph.D. or Ed.D. M.D., D.O., D.D.S., or D.V.M. J.D. (Law) B.D. or M.DIV. (Divinity) | 1.2 0.2 1.9 69.4 20.2 3.4 1.8 0.7 0.1 | 1.6 0.2 2.5 72.0 18.7 2.5 0.7 0.4 0.1 | 0.7 0.1 1.0 65.7 22.5 4.7 3.4 1.1 | 1.9 0.2 2.8 69.7 20.7 2.4 0.7 0.3 0.1 | 1.3 0.2 2.3 75.0 16.1 2.6 0.7 0.5 0.1 | 1.0 0.1 2.0 76.5 15.7 2.4 0.5 0.5 0.1 | 1.1 0.2 2.0 67.1 22.6 4.0 1.3 0.4 0.1 | 1.7 0.3 2.6 77.1 13.5 2.2 0.6 0.5 0.2 | 0.7 0.1 1.0 64.7 23.6 4.8 3.2 0.8 0.1 | 0.5 0.1 0.8 68.9 18.8 4.0 3.9 2.0 | 3.1 0.4 2.6 65.2 17.9 5.8 1.7 1.1 | 3.8 0.6 2.5 59.5 22.8 5.9 1.2 1.3 0.6 | 2.1 0.2 2.7 72.8 11.2 5.8 2.3 0.8 0.3 |
| Other | 1.1 | 1.2 | 0.9 | 1.1 | 1.3 | 1.3 | 1.2 | 1.3 | 0.8 | 0.9 | 1.8 | 1.9 | 1.7 |
| How would you describe the racial composition of the high school you last attended? Completely non-White Mostly non-White Roughly half non-White Mostly White Completely White | 3.4 12.6 24.4 52.2 7.4 | 3.6 12.7 25.4 51.2 7.1 | 2.9 12.6 22.8 53.8 7.8 | 4.0 13.9 26.6 48.9 6.6 | 3.2 11.0 23.8 54.3 7.7 | 3.0 10.7 23.1 55.5 7.7 | 3.6 10.8 20.4 57.2 8.1 | 3.2 11.4 26.1 51.7 7.6 | 3.0 13.3 23.0 52.8 7.9 | 2.7 10.1 22.2 57.6 7.4 | 18.6 35.5 25.8 18.2 1.8 | 18.8 37.6 26.1 15.9 1.6 | 18.3 32.5 25.4 21.7 2.1 |
| How would you describe the racial composition of the neighborhood where you grew up? Completely non-White Mostly non-White Roughly half non-White Mostly White Completely White | 5.9 11.2 13.7 49.8 19.3 | 6.7 11.5 14.1 48.7 19.1 | 4.8 10.8 13.0 51.6 19.7 | 7.0 12.3 14.8 48.2 17.8 | 6.3 10.5 13.1 49.3 20.9 | 5.8 10.1 13.0 50.1 21.1 | 6.4 10.8 12.7 49.0 21.2 | 6.7 10.7 13.3 48.7 20.6 | 4.8 11.1 13.0 50.7 20.3 | 4.6 9.6 13.1 55.3 17.4 | 31.6 32.1 19.3 14.3 2.7 | 32.7 31.8 20.0 13.1 2.5 | 29.9 32.6 18.4 16.1 3.0 |
| HOW MUCH OF YOUR FIRST YEAR'S EDUCATIONAL EXPENSES (ROOM, BOARD, TUITION, AND FEES) DO YOU EXPECT TO COVER FROM: | | | | | | | | | | | | | |
| Family resources (parents, relatives, spouse, etc.) None Less than \$1,000 \$1,000-\$2,999 \$3,000-\$5,999 \$6,000-\$9,999 \$10,000 + | 21.8 11.2 13.0 12.3 10.7 31.0 | 25.1 12.7 14.1 12.5 10.4 25.1 | 16.6 9.0 11.2 11.9 11.1 40.1 | 29.3 14.0 15.3 12.9 10.2 18.3 | 19.6 10.9 12.6 12.0 10.7 34.1 | 18.8 9.1 10.8 10.8 10.2 40.4 | 19.5 11.0 13.1 12.9 10.7 32.8 | 20.5 12.7 14.3 13.0 11.3 28.2 | 17.9 9.9 12.2 12.9 11.8 35.2 | 11.7 5.6 7.3 8.0 8.3 59.0 | 38.4 21.4 16.8 10.2 4.6 8.5 | 43.1 22.8 17.1 9.5 2.9 4.6 | 31.6 19.3 16.4 11.3 7.1 14.3 |
| My own resources (savings from work, work- study, other income) None Less than \$1,000 \$1,000-\$2,999 \$3,000-\$5,999 \$6,000-\$9,999 \$10,000 + | 37.1 26.3 23.1 8.5 2.6 2.3 | 39.3 26.9 21.5 7.7 2.4 2.2 | 33.8 25.4 25.7 9.7 2.9 2.4 | 41.9 28.0 19.6 7.0 1.9 1.7 | 35.9 25.4 24.0 8.8 3.0 3.0 | 37.0 24.4 24.0 8.6 2.8 3.3 | 34.0 25.3 25.0 9.3 3.3 3.0 | 35.5 26.6 23.5 8.7 3.1 2.6 | 32.7 26.2 26.1 9.9 3.0 2.3 | 38.1 22.6 24.4 9.1 2.7 3.2 | 54.0 27.1 13.6 3.8 0.7 0.9 | 56.6 26.9 11.2 3.8 0.7 0.8 | 50.1 27.4 17.0 3.7 0.8 1.0 |

| | All Bacc | | alaureate itutions | | | 4-year Coll | eges | | Unive | ersities | | ck College Universit | |
|--|--------------|--------------|-----------------------|--------------|--------------|--------------|--------------|--------------|--------------|-------------|------------|-------------------------|------------|
| | Institutions | 4-yr Coll | Universities | Public | Private | Nonsec | Catholic | Oth Relig | Public | Private | All HBCU | Public | Private |
| HOW MUCH OF YOUR FIRST YEAR'S EDUCATIONAL EXPENSES (ROOM, BOARD, TUITION, AND FEES) DO YOU EXPECT TO COVER FROM: | | | | | | | | | | | | | |
| Aid which need <u>not</u> be repaid (grants, scholarships, military funding, etc.) | | | | | | | | | | | | | |
| None | 30.0 | 29.1 | 31.3 | 35.1 | 21.2 | 26.3 | 19.5 | 16.6 | 32.1 | 28.6 | 23.7 | 24.4 | 22.6 |
| Less than \$1,000 | 6.7 | 6.2 | 7.6 | 8.3 | 3.4 | 3.6 | 3.3 | 3.3 | 8.7 | 3.2 | 6.3 | 6.8 | 5.6 |
| \$1,000-\$2,999 | 13.0 | 12.3 | 13.9 | 15.6 | 8.0 | 7.7 | 8.1 | 8.3 | 15.8 | 6.6 | 14.9 | 16.3 | 12.7 |
| \$3,000-\$5,999 | 13.3 | 14.0 | 12.2 | 16.5 | 10.7 | 9.3 | 10.7 | 12.2 | 13.6 | 6.6 | 20.0 | 23.0 | 15.7 |
| \$6,000-\$9,999 | 10.9 | 11.2 | 10.5 | 9.7 | 13.1 | 12.1 | 13.2 | 14.2 | 11.3 | 7.3 | 13.1 | 12.0 | 14.6 |
| \$10,000 + | 26.1 | 27.1 | 24.5 | 14.8 | 43.6 | 41.1 | 45.1 | 45.5 | 18.5 | 47.7 | 22.1 | 17.6 | 28.8 |
| Aid which must be repaid (loans, etc.) | | | | | | | | | | | | | |
| None | 46.7 | 46.0 | 47.8 | 52.0 | 37.9 | 41.7 | 34.6 | 35.5 | 46.9 | 50.9 | 37.8 | 40.8 | 33.2 |
| Less than \$1,000 | 3.8 | 4.0 | 3.3 | 4.5 | 3.4 | 2.7 | 3.5 | 4.0 | 3.7 | 2.1 | 7.0 | 7.0 | 7.1 |
| \$1,000–\$2,999 | 9.6 | 10.4 | 8.4 | 11.0 | 9.7 | 8.5 | 9.9 | 10.8 | 8.9 | 6.7 | 14.0 | 16.0 | 11.1 |
| \$3,000–\$5,999 | 17.2 | 17.2 | 17.1 | 16.1 | 18.6 | 15.7 | 20.9 | 20.7 | 17.6 | 15.3 | 16.8 | 17.9 | 15.3 |
| \$6,000-\$9,999 | 10.3 | 10.2 | 10.5 | 8.2 | 12.9 | 11.6 | 13.8 | 13.7 | 11.0 | 8.9 | 10.5 | 9.5 | 12.0 |
| \$10,000 + | 12.5 | 12.2 | 12.9 | 8.2 | 17.6 | 19.9 | 17.2 | 15.3 | 12.0 | 16.1 | 13.9 | 8.9 | 21.4 |
| Other than above | | | | | | | | | | | | | |
| None | 93.4 | 93.1 | 93.8 | 93.7 | 92.3 | 93.0 | 91.6 | 91.9 | 94.0 | 93.2 | 91.5 | 91.5 | 91.6 |
| Less than \$1,000 | 2.4 | 2.5 | 2.3 | 2.6 | 2.5 | 2.2 | 2.6 | 2.8 | 2.3 | 2.1 | 3.0 | 3.1 | 2.8 |
| \$1,000–\$2,999 | 1.4 | 1.5 | 1.4 | 1.4 | 1.6 | 1.4 | 1.8 | 1.8 | 1.4 | 1.4 | 2.1 | 2.0 | 2.3 |
| \$3,000-\$5,999 | 1.0 | 1.0 | 1.0 | 0.9 | 1.2 | 1.1 | 1.3 | 1.2 | 1.0 | 1.0 | 1.6 | 1.7 | 1.4 |
| \$6,000-\$9,999 | 0.6 | 0.6 | 0.6 | 0.5 | 0.8 | 0.7 | 0.9 | 8.0 | 0.5 | 0.6 | 0.5 | 0.5 | 0.3 |
| \$10,000 + | 1.1 | 1.2 | 1.0 | 0.9 | 1.6 | 1.6 | 1.7 | 1.5 | 0.8 | 1.8 | 1.3 | 1.2 | 1.5 |
| What is your <u>best estimate</u> of your parents' total | | | | | | | | | | | | | |
| income last year? | | | | | | | | | | | | | |
| Less than \$10,000 | 4.0 | 4.8 | 2.8 | 5.0 | 4.6 | 3.8 | 4.4 | 5.4 | 2.9 | 2.1 | 16.4 | 18.5 | 13.2 |
| \$10,000 to \$14,999 | 3.0 | 3.4 | 2.2 | 3.7 | 3.0 | 2.8 | 2.5 | 3.5 | 2.4 | 1.7 | 8.2 | 9.7 | 6.0 |
| \$15,000 to \$19,999 | 2.7 | 3.0 | 2.2 | 3.2 | 2.6 | 2.5 | 2.7 | 2.8 | 2.4 | 1.4 | 5.0 | 5.2 | 4.8 |
| \$20,000 to \$24,999 | 3.7 | 4.1 | 3.1 | 4.4 | 3.7 | 3.2 | 3.8 | 4.3 | 3.4 | 2.0 | 8.5 | 9.0 | 7.7 |
| \$25,000 to \$29,999 | 3.4 | 3.9 | 2.8 | 4.0 | 3.6 | 3.3 | 3.6 | 3.9 | 3.1 | 1.9 | 6.2 | 6.6 | 5.7 |
| \$30,000 to \$39,999 | 6.1 | 6.6 | 5.2 | 6.7 | 6.5 | 5.9 | 6.3 | 7.2 | 5.6 | 3.9 | 10.0 | 10.2 | 9.7 |
| \$40,000 to \$49,999 | 7.2 | 7.8 | 6.3 | 7.9 | 7.6 | 6.8 | 7.8 | 8.3 | 6.8 | 4.5 | 9.8 | 9.8 | 9.6 |
| \$50,000 to \$59,999 | 8.2 10.8 | 8.9 | 7.2 | 8.9 | 9.0 | 8.2 | 8.9 | 9.9 | 7.5 | 5.7 | 8.3 | 7.8 | 8.9 8.9 |
| \$60,000 to \$74,999 | 14.0 | 11.4 14.0 | 10.0 13.9 | 11.3 14.4 | 11.5 13.5 | 11.0 13.3 | 11.3 13.8 | 12.2 13.6 | 10.6 14.3 | 7.8 12.0 | 8.6 7.9 | 8.4 7.0 | 8.9 9.3 |
| \$75,000 to \$99,999 \$100,000 to \$149,999 | 17.6 | 16.0 | 13.9 | 16.7 | 15.5 | 16.2 | 16.0 | 13.6 | 20.0 | 12.0 | 7.9 6.1 | 4.9 | 9.3 7.9 |
| \$150,000 to \$149,999 \$150,000 to \$199,999 | 7.8 | 6.9 | 9.3 | 6.7 | 7.1 | 8.0 | 7.7 | 5.9 | 8.9 | 19.5 | 2.7 | 2.0 | 7.9 3.6 |
| \$200,000 to \$199,999 \$200,000 to \$249,999 | 4.4 | 3.6 | 5.4 | 3.2 | 4.2 | 4.9 | 4.4 | 3.4 | 4.8 | 7.9 | 0.7 | 0.3 | 1.5 |
| \$250,000 to \$243,555 \$250,000 or more | 7.2 | 5.5 | 9.7 | 3.9 | 7.7 | 10.1 | 6.9 | 5.7 | 7.3 | 18.8 | 1.6 | 0.5 | 3.0 |
| Do you have any concern about your ability to | 7.2 | 3.3 | J., | 3.5 | | 10 | 0.5 | 3., | 7.5 | 10.0 | 1.0 | 0.0 | 3.0 |
| finance your college education? | | | | | | | | | | | | | |
| None (I am confident that I will have sufficient funds) | 33.3 | 33.7 | 32.7 | 34.8 | 32.2 | 33.7 | 30.6 | 31.5 | 31.8 | 35.9 | 27.0 | 27.8 | 25.9 |
| Some (but I probably will have enough funds) | 55.4 | 54.6 | 56.7 | 53.8 | 55.6 | 54.7 | 57.0 | 56.0 | 57.5 | 53.7 | 52.4 | 52.2 | 52.6 |
| Major (not sure I will have enough funds to complete | 33.4 | 3 1.0 | 30.7 | 33.0 | 33.0 | 3, | 37.0 | 30.0 | 3,.5 | 33.7 | 32.7 | 32.2 | 32.0 |
| college) | 11.3 | 11.7 | | I | | I | | 12.5 | 1 | | 20.6 | 20.0 | 21.5 |

| | All Bacc | | alaureate itutions | 4-year Colleges | | | | | | Universities | | Black Colleges and Universities | | |
|--|--------------|-----------|-----------------------|-----------------|---------|--------|----------|-----------|--------|--------------|----------|------------------------------------|---------|--|
| | Institutions | 4-yr Coll | Universities | Public | Private | Nonsec | Catholic | Oth Relig | Public | Private | All HBCU | Public | Private | |
| Your current religious preference: | | | | | | | | | | | | | | |
| Baptist | 10.9 | 13.8 | 6.3 | 14.4 | 13.0 | 8.3 | 6.6 | 20.8 | 6.3 | 6.4 | 52.4 | 53.7 | 50.5 | |
| Buddhist | 1.1 | 0.7 | 1.7 | 0.7 | 0.8 | 1.2 | 0.6 | 0.4 | 1.9 | 1.2 | 0.2 | 0.0 | 0.5 | |
| Church of Christ | 4.8 | 5.6 | 3.7 | 5.9 | 5.2 | 4.6 | 3.7 | 6.5 | 4.1 | 1.8 | 11.7 | 14.2 | 8.1 | |
| Eastern Orthodox | 0.6 | 0.6 | 0.8 | 0.6 | 0.5 | 0.6 | 0.7 | 0.3 | 0.7 | 1.1 | 0.1 | 0.0 | 0.1 | |
| Episcopalian | 1.3 | 1.3 | 1.4 | 1.1 | 1.5 | 1.8 | 0.9 | 1.4 | 1.3 | 1.9 | 0.8 | 0.7 | 1.0 | |
| Hindu | 0.7 | 0.3 | 1.4 | 0.3 | 0.4 | 0.7 | 0.3 | 0.2 | 1.2 | 2.0 | 0.1 | 0.1 | 0.1 | |
| Jewish | 2.6 | 1.8 | 3.7 | 1.7 | 2.0 | 3.9 | 0.4 | 0.9 | 3.1 | 6.1 | 0.0 | 0.0 | 0.1 | |
| LDS (Mormon) | 0.3 | 0.3 | 0.3 | 0.3 | 0.2 | 0.3 | 0.0 | 0.2 | 0.3 | 0.2 | 0.1 | 0.1 | 0.0 | |
| Lutheran | 3.8 | 3.3 | 4.7 | 2.9 | 3.7 | 2.3 | 2.4 | 5.9 | 5.3 | 2.2 | 0.2 | 0.2 | 0.3 | |
| Methodist | 4.6 | 4.6 | 4.4 | 4.5 | 4.8 | 3.7 | 2.4 | 7.1 | 4.8 | 3.1 | 4.3 | 4.0 | 4.7 | |
| Muslim | 1.0 | 0.8 | 1.2 | 0.7 | 0.8 | 0.9 | 1.3 | 0.5 | 1.1 | 1.6 | 0.7 | 0.6 | 0.8 | |
| Presbyterian | 2.9 | 2.8 | 3.2 | 2.4 | 3.2 | 2.7 | 1.5 | 4.7 | 3.1 | 3.5 | 0.5 | 0.3 | 0.7 | |
| Quaker | 0.2 | 0.2 | 0.2 | 0.1 | 0.3 | 0.3 | 0.2 | 0.3 | 0.2 | 0.2 | 0.0 | 0.0 | 0.1 | |
| Roman Catholic | 26.9 | 25.7 | 28.6 | 26.2 | 25.1 | 22.5 | 55.4 | 13.0 | 27.1 | 34.6 | 3.8 | 1.7 | 6.9 | |
| Seventh Day Adventist | 0.3 | 0.3 | 0.2 | 0.3 | 0.3 | 0.3 | 0.3 | 0.3 | 0.2 | 0.2 | 0.7 | 0.6 | 0.9 | |
| United Church of Christ/Congregational | 0.8 | 0.8 | 0.8 | 0.7 | 1.0 | 1.1 | 0.7 | 1.0 | 0.8 | 0.6 | 0.5 | 0.5 | 0.6 | |
| Other Christian | 12.7 | 14.1 | 10.7 | 13.7 | 14.6 | 11.3 | 8.1 | 21.1 | 11.2 | 8.6 | 14.5 | 14.1 | 15.1 | |
| Other Religion | 2.7 | 2.8 | 2.4 | 2.8 | 2.9 | 3.6 | 2.0 | 2.5 | 2.5 | 2.2 | 2.3 | 2.1 | 2.7 | |
| None | 21.9 | 20.2 | 24.4 | 20.7 | 19.6 | 29.8 | 12.4 | 12.8 | 24.9 | 22.6 | 6.9 | 7.1 | 6.6 | |
| Father's current religious preference: | | | | | | | | | | | | | | |
| Baptist | 10.8 | 13.6 | 6.6 | 14.3 | 12.8 | 8.8 | 6.7 | 20.0 | 6.7 | 6.2 | 51.0 | 51.4 | 50.5 | |
| Buddhist | 1.6 | 0.8 | 2.8 | 0.8 | 0.9 | 1.5 | 0.6 | 0.5 | 3.1 | 2.0 | 0.4 | 0.4 | 0.4 | |
| Church of Christ | 4.8 | 5.5 | 3.8 | 5.9 | 5.1 | 5.1 | 3.6 | 5.8 | 4.3 | 2.0 | 10.1 | 12.1 | 7.3 | |
| Eastern Orthodox | 0.8 | 0.7 | 0.9 | 0.7 | 0.7 | 0.8 | 1.0 | 0.5 | 0.8 | 1.3 | 0.1 | 0.0 | 0.2 | |
| Episcopalian | 1.6 | 1.5 | 1.7 | 1.3 | 1.9 | 2.5 | 1.1 | 1.7 | 1.5 | 2.4 | 0.6 | 0.5 | 0.9 | |
| Hindu | 1.0 | 0.5 | 1.7 | 0.4 | 0.6 | 0.9 | 0.4 | 0.3 | 1.5 | 2.4 | 0.1 | 0.1 | 0.2 | |
| Jewish | 3.3 | 2.5 | 4.5 | 2.2 | 2.8 | 5.1 | 1.0 | 1.3 | 3.8 | 7.4 | 0.1 | 0.1 | 0.1 | |
| LDS (Mormon) | 0.3 | 0.3 | 0.4 | 0.4 | 0.2 | 0.2 | 0.1 | 0.2 | 0.4 | 0.2 | 0.0 | 0.1 | 0.0 | |
| Lutheran | 4.6 | 3.9 | 5.6 | 3.5 | 4.5 | 3.1 | 2.9 | 6.8 | 6.3 | 2.9 | 0.3 | 0.3 | 0.2 | |
| Methodist | 5.1 | 5.0 | 5.1 | 5.0 | 5.1 | 4.2 | 2.8 | 7.1 | 5.5 | 3.6 | 3.8 | 3.2 | 4.7 | |
| Muslim | 1.3 | 1.2 | 1.6 | 1.1 | 1.2 | 1.4 | 1.7 | 0.9 | 1.5 | 2.0 | 2.5 | 2.5 | 2.5 | |
| Presbyterian | 3.4 | 3.3 | 3.6 | 2.9 | 3.8 | 3.4 | 2.0 | 5.2 | 3.5 | 4.1 | 0.6 | 0.5 | 0.7 | |
| Ouaker | 0.2 | 0.2 | 0.2 | 0.1 | 0.3 | 0.3 | 0.2 | 0.3 | 0.1 | 0.2 | 0.0 | 0.0 | 0.0 | |
| Roman Catholic | 30.4 | 29.3 | 31.9 | 30.3 | 28.1 | 26.8 | 55.4 | 15.8 | 30.6 | 36.8 | 4.1 | 2.3 | 6.7 | |
| Seventh Day Adventist | 0.3 | 0.4 | 0.3 | 0.4 | 0.3 | 0.3 | 0.4 | 0.3 | 0.3 | 0.3 | 0.7 | 0.7 | 0.7 | |
| United Church of Christ/Congregational | 0.8 | 0.8 | 0.8 | 0.7 | 1.0 | 1.2 | 0.6 | 1.0 | 0.8 | 0.6 | 0.5 | 0.5 | 0.4 | |
| Other Christian | 12.0 | 13.2 | 10.2 | 12.9 | 13.5 | 11.3 | 7.7 | 18.5 | 10.8 | 8.1 | 12.5 | 11.9 | 13.4 | |
| Other Religion | 2.0 | 2.1 | 1.9 | 2.1 | 2.1 | 2.5 | 1.7 | 1.8 | 2.0 | 1.6 | 2.3 | 2.3 | 2.3 | |
| None | 15.6 | 15.1 | 16.5 | 15.0 | 15.2 | 20.5 | 10.1 | 12.1 | 16.6 | 15.8 | 10.3 | 11.3 | 9.0 | |

| | All Bacc | | alaureate itutions | | | 1-year Coll | eges | | Unive | ersities | Black Colleges and Universities | | |
|--|--------------|-------------|-----------------------|-------------|-------------|--------------|--------------|--------------|-------------|--------------|------------------------------------|-------------|--------------|
| | Institutions | 4-yr Coll | Universities | Public | Private | Nonsec | Catholic | Oth Relig | Public | Private | All HBCU | Public | Private |
| Mother's current religious preference: | | | | | | | | | | | | | |
| Baptist | 11.5 | 14.5 | 7.0 | 15.0 | 13.8 | 9.5 | 7.2 | 21.4 | 7.1 | 6.7 | 53.7 | 54.3 | 52.8 |
| Buddhist | 1.7 | 0.9 | 3.0 | 0.8 | 0.9 | 1.5 | 0.6 | 0.5 | 3.3 | 2.1 | 0.2 | 0.1 | 0.3 |
| Church of Christ | 5.4 | 6.1 | 4.2 | 6.4 | 5.7 | 5.7 | 4.2 | 6.5 | 4.8 | 2.2 | 11.3 | 13.6 | 8.0 |
| Eastern Orthodox | 0.8 | 0.7 | 0.9 | 0.7 | 0.6 | 0.8 | 0.7 | 0.4 | 0.8 | 1.3 | 0.1 | 0.1 | 0.1 |
| Episcopalian | 1.9 | 1.8 | 1.9 | 1.6 | 2.1 | 2.8 | 1.1 | 1.9 | 1.8 | 2.6 | 0.9 | 0.8 | 1.1 |
| Hindu | 0.9 | 0.4 | 1.7 | 0.3 | 0.5 | 0.9 | 0.4 | 0.3 | 1.5 | 2.3 | 0.1 | 0.1 | 0.1 |
| Jewish | 3.1 | 2.3 | 4.3 | 2.1 | 2.6 | 4.8 | 0.6 | 1.2 | 3.6 | 6.8 | 0.1 | 0.1 | 0.1 |
| LDS (Mormon) | 0.4 | 0.4 | 0.4 | 0.5 | 0.2 | 0.3 | 0.1 | 0.2 | 0.4 | 0.2 | 0.1 | 0.1 | 0.0 |
| Lutheran | 4.7 | 4.1 | 5.7 | 3.7 | 4.6 | 3.1 | 2.9 | 7.0 | 6.4 | 2.9 | 0.2 | 0.3 | 0.2 |
| Methodist | 5.6 | 5.6 | 5.6 | 5.6 | 5.7 | 4.8 | 3.1 | 7.9 | 6.0 | 4.0 | 4.5 | 4.2 | 5.0 |
| Muslim | 1.1 | 0.9 | 1.4 | 0.9 | 0.9 | 1.1 | 1.3 | 0.6 | 1.3 | 1.8 | 0.9 | 0.8 | 1.0 |
| Presbyterian | 3.7 | 3.6 | 3.9 | 3.1 | 4.2 | 3.9 | 2.1 | 5.5 | 3.7 | 4.5 | 0.5 | 0.4 | 0.9 |
| Ouaker | 0.2 | 0.2 | 0.2 | 0.1 | 0.3 | 0.4 | 0.2 | 0.3 | 0.2 | 0.2 | 0.0 | 0.0 | 0.5 |
| Roman Catholic | 32.0 | 30.6 | 34.0 | 31.5 | 29.5 | 28.3 | 58.9 | 16.2 | 32.5 | 39.8 | 4.6 | 2.2 | 8.1 |
| Seventh Day Adventist | 0.3 | 0.4 | 0.3 | 0.4 | 0.4 | 0.4 | 0.4 | 0.4 | 0.3 | 0.3 | 0.7 | 0.7 | 0.7 |
| United Church of Christ/Congregational | 1.0 | 1.0 | 0.9 | 0.4 | 1.2 | 1.4 | 0.4 | 1.1 | 1.0 | 0.5 | 0.7 | 0.7 | 0.7 |
| Other Christian | 13.0 | 14.3 | 11.1 | 14.1 | 14.6 | 12.6 | 8.1 | 19.8 | 11.6 | 8.8 | 14.1 | 13.9 | 14.5 |
| | 2.1 | 2.2 | 2.1 | 2.1 | 2.2 | 2.8 | 1.7 | 1.9 | 2.2 | 1.8 | 2.5 | 2.5 | 2.5 |
| Other Religion | 10.6 | 10.1 | | 10.1 | 10.0 | 2.6 15.0 | 5.7 | 7.0 | 11.6 | 10.9 | 4.8 | 5.4 | 3.9 |
| None | 10.6 | 10.1 | 11.4 | 10.1 | 10.0 | 15.0 | 5./ | 7.0 | 11.0 | 10.9 | 4.8 | 5.4 | 3.9 |
| For the activities below, indicate which ones you "frequently" or "occasionally" did during the past year: Attended a religious service | 74.8 | 75.5 | 73.7 | 73.9 | 77.5 | 67.1 | 83.6 | 85.5 | 72.7 | 77.5 | 89.1 | 87.1 | 92.0 |
| Was bored in class* | 38.6 | 37.9 | 75.7 39.8 | 39.0 | 36.3 | 37.2 | 33.7 | 36.7 | 40.3 | 38.0 | 32.7 | 34.4 | 30.2 |
| | 26.2 | 25.8 | 26.7 | 24.5 | 27.6 | 37.2 27.9 | 26.8 | 27.6 | 26.2 | 28.5 | 39.0 | 36.3 | 43.0 |
| Participated in political demonstrations Tutored another student | 54.3 | 50.4 | 60.4 | 49.7 | 51.3 | 50.4 | 20.6 52.3 | 51.8 | 58.1 | 20.5 69.5 | 58.8 | 55.2 | 43.0 63.9 |
| Studied with other students | 87.4 | 86.1 | 89.4 | 85.6 | 86.7 | 85.9 | | 86.7 | 89.1 | 90.6 | 86.4 | 85.6 | 87.7 |
| | 20.9 | | | | | | 88.2 | | | | | | |
| Was a guest in a teacher's home | | 21.5 | 20.0 | 19.5 | 24.0 | 23.7 5.1 | 18.0 | 27.3 | 19.1 | 23.7 2.6 | 22.2 | 22.2 | 22.1 |
| Smoked cigarettes* Drank beer | 4.2 39.5 | 4.7 38.8 | 3.4 40.7 | 5.1 38.4 | 4.3 39.2 | 46.5 | 3.9 43.2 | 3.6 29.7 | 3.6 39.9 | 43.8 | 1.7 | 1.8 12.5 | 1.6 11.4 |
| | | 44.3 | 40.7 44.7 | 43.7 | | 52.2 | | 29.7 36.5 | 43.7 | | 12.1 34.7 | 35.6 | 33.4 |
| Drank wine or liquor | 44.4 | | | | 45.2 | | 47.7 | | | 48.2 | | | |
| Felt overwhelmed by all I had to do* | 27.1 | 27.7 | 26.0 | 26.7 | 29.2 | 29.0 | 29.2 | 29.3 | 25.6 | 27.4 | 24.7 | 24.4 | 25.2 |
| Felt depressed* | 6.1 | 6.7 | 5.3 | 6.4 | 7.0 | 7.1 | 6.0 | 7.5 | 5.2 | 5.4 | 9.4 | 10.1 | 8.3 |
| Performed volunteer work | 85.3 | 83.4 | 88.1 | 81.5 | 86.0 | 84.6 | 87.4 | 86.7 | 86.9 | 92.6 | 82.5 | 79.8 | 86.6 |
| Played a musical instrument | 44.0 | 41.9 | 47.1 | 40.6 | 43.6 | 43.4 | 37.5 | 47.0 | 46.1 | 51.1 | 38.0 | 37.2 | 39.2 |
| Asked a teacher for advice after class* | 27.3 | 27.3 | 27.4 | 25.9 | 29.0 | 29.4 | 28.5 | 28.8 | 26.4 | 31.0 | 34.3 | 32.5 | 36.8 |
| Voted in a student election* | 21.8 | 21.4 | 22.2 | 20.4 | 22.9 | 21.8 | 23.5 | 23.7 | 21.1 | 26.4 | 30.7 | 27.8 | 35.0 |
| Socialized with someone of another racial/ethnic | 60.5 | 60.0 | 50.4 | 60.4 | 60.4 | 60.0 | 65.7 | 60.6 | 67.0 | 740 | 50.0 | | 75.0 |
| group* | 68.5 | 68.2 | 69.1 | 68.1 | 68.4 | 69.3 | 65.7 | 68.6 | 67.8 | 74.0 | 69.8 | 66.0 | 75.3 |
| Came late to class | 57.5 | 57.5 | 57.5 | 58.8 | 55.8 | 57.7 | 52.9 | 55.3 | 57.4 | 58.1 | 63.5 | 63.8 | 63.0 |
| Used the Internet: | 7 | | 00 - | | 76.5 | | 76.0 | 74- | 76.5 | 05.5 | - | . | 70.0 |
| For research or homework* | 77.0 | 74.7 | 80.5 | 73.1 | 76.9 | 77.6 | 79.8 | 74.7 | 79.2 | 85.5 | 75.4 | 72.4 | 79.8 |
| To read news sites* | 43.4 | 41.0 | 47.2 | 40.0 | 42.4 | 44.8 | 44.6 | 38.8 | 45.3 | 54.3 | 44.4 | 41.1 | 49.2 |
| To read blogs* | 25.2 | 24.8 | 25.9 | 24.3 | 25.4 | 26.0 | 26.1 | 24.5 | 25.5 | 27.1 | 30.4 | 28.9 | 32.6 |
| To blog* | 13.9 | 14.4 | 13.3 | 14.4 | 14.4 | 13.6 | 14.7 | 15.1 | 13.5 | 12.3 | 18.7 | 18.4 | 19.2 |
| *responses for "frequently" only | | | | | | | | | | | | | |

| | All Bacc | | alaureate itutions | | | 4-year Coll | eges | | Unive | ersities | Black Colleges and Universities | | |
|--|--|--|--|--|--|--|--|--|--|--|--|--|--|
| | Institutions | 4-yr Coll | Universities | Public | Private | Nonsec | Catholic | Oth Relig | Public | Private | All HBCU | Public | Private |
| For the activities below, indicate which ones you "frequently" or "occasionally" did during the past year: Performed community service as part of a class Discussed religion* Discussed politics* Skipped school/class* *responses for "frequently" only | 59.0 30.3 33.1 2.5 | 58.7 30.0 30.5 2.7 | 59.5 30.7 37.0 2.3 | 56.8 27.5 28.8 2.7 | 61.1 33.3 32.8 2.6 | 58.9 28.8 33.9 2.8 | 66.7 32.2 32.0 2.1 | 60.7 38.4 32.2 2.6 | 58.6 28.8 35.1 2.2 | 62.9 37.9 44.4 2.4 | 60.5 31.5 26.3 3.6 | 56.7 28.1 20.8 3.6 | 66.1 36.4 34.3 3.5 |
| Student rated self as "Highest 10%" or "Above Average" as compared with the average person their age: Academic ability Artistic ability Computer skills Cooperativeness Creativity Drive to achieve Emotional health Leadership ability Mathematical ability Physical health Popularity Public speaking ability Self-confidence (intellectual) Self-confidence (social) Self-understanding Spirituality Understanding of others Writing ability Ability to see the world from someone else's perspective Tolerance of others with different beliefs Openness to having my own views challenged Ability to discuss and negotiate controversial issues | 69.6 28.9 39.4 74.3 55.5 75.5 55.3 61.8 44.1 55.9 38.8 37.2 60.2 52.3 58.5 38.4 67.4 46.2 | 63.0 28.7 37.6 73.2 55.3 73.3 53.2 60.3 37.9 54.5 37.9 35.3 57.5 51.8 57.4 39.5 66.8 44.1 | 79.8 29.3 42.1 76.0 55.9 78.8 58.5 64.0 53.7 58.0 40.3 40.0 64.3 53.0 60.2 36.8 68.3 49.5 | 61.0 27.2 38.2 72.6 53.8 71.7 52.9 59.7 37.4 53.9 37.5 34.3 56.6 52.3 56.8 38.6 66.2 42.8 62.8 69.4 56.7 60.9 | 65.6 30.8 36.8 74.0 57.3 75.4 53.5 61.2 38.5 55.3 38.4 36.7 58.8 51.0 58.2 40.7 67.6 46.0 | 67.0 37.0 38.0 72.8 61.4 75.2 52.3 59.5 39.4 54.0 37.8 36.6 58.2 49.1 58.5 34.3 67.3 47.2 | 64.4 23.3 36.7 76.0 51.8 76.4 54.2 61.4 37.2 57.4 39.2 35.3 56.3 51.5 55.4 38.6 67.5 44.2 | 64.8 28.1 35.5 74.2 55.7 75.2 54.5 63.0 38.2 55.7 38.6 37.4 60.7 52.7 59.2 48.4 67.9 45.6 | 77.6 28.6 41.9 75.6 55.1 77.4 57.7 62.6 51.9 57.5 39.3 37.8 62.5 52.6 59.0 35.6 67.3 47.0 | 88.4 31.6 42.7 77.7 58.9 84.2 61.5 69.6 60.3 60.1 44.1 48.3 70.9 54.6 64.6 41.2 72.0 58.9 | 59.1 28.7 46.3 71.9 61.2 82.8 55.0 71.6 36.4 52.5 49.8 41.7 75.4 71.5 72.2 58.3 67.7 46.4 | 54.7 27.8 46.1 69.7 60.2 81.1 52.8 69.9 34.8 51.4 48.8 39.2 74.8 71.3 71.9 58.8 65.9 43.5 | 65.4 30.1 46.5 75.1 62.7 85.4 58.1 73.9 38.7 54.2 51.3 45.4 76.4 71.8 72.6 57.6 70.3 50.6 |
| Ability to work cooperatively with diverse people What is the highest level of formal education obtained by your father? | 78.5 | 76.7 | 81.2 | 76.3 | 77.2 | 78.2 | 77.2 | 76.2 | 80.3 | 84.6 | 77.3 | 74.1 | 82.1 |
| Grammar school or less Some high school High school graduate Postsecondary school other than college Some college College degree Some graduate school Graduate degree | 4.1 5.2 19.3 3.2 14.5 28.4 2.1 23.0 | 4.5 6.0 22.4 3.6 15.5 26.8 1.8 19.4 | 3.5 4.1 14.7 2.7 13.0 30.9 2.4 28.6 | 5.3 6.6 23.4 3.7 16.4 26.4 1.6 | 3.4 5.1 21.1 3.4 14.3 27.4 2.2 23.1 | 3.1 4.5 18.8 3.0 13.4 28.0 2.3 26.8 | 4.6 5.4 21.9 3.9 14.8 27.6 2.1 19.7 | 3.2 5.6 23.1 3.6 15.0 26.5 2.1 20.8 | 3.9 4.5 16.1 2.9 13.8 31.3 2.3 25.2 | 2.2 2.7 9.5 2.1 10.2 29.3 3.0 41.1 | 6.6 11.6 33.2 3.7 18.8 15.8 1.0 9.3 | 6.8 12.8 36.0 4.1 18.7 14.1 0.5 7.0 | 6.3 9.9 29.2 3.2 18.9 18.2 1.7 12.7 |

| | All Bacc | All Bacc Institutions 4-year Colleges | | | | | Universities | | Bla and | | | | |
|--|--------------|---------------------------------------|--------------|--------|---------|--------|--------------|-----------|------------|---------|----------|--------|---------|
| | Institutions | 4-yr Coll | Universities | Public | Private | Nonsec | Catholic | Oth Relig | Public | Private | All HBCU | Public | Private |
| What is the highest level of formal education | | | | | | | | | | | | | |
| obtained by your <u>mother</u> ? | | | | | | | | | | | | | |
| Grammar school or less | 3.7 | 4.0 | 3.3 | 4.8 | 3.0 | 2.5 | 4.1 | 2.9 | 3.7 | 1.9 | 6.1 | 6.4 | 5.6 |
| Some high school | 3.8 | 4.1 | 3.2 | 4.9 | 3.2 | 2.8 | 3.6 | 3.3 | 3.5 | 2.0 | 6.5 | 7.4 | 5.2 |
| High school graduate | 17.4 | 19.6 | 13.9 | 20.5 | 18.5 | 16.5 | 20.1 | 19.7 | 15.1 | 9.4 | 23.1 | 25.2 | 20.1 |
| Postsecondary school other than college | 3.5 | 3.7 | 3.1 | 3.7 | 3.8 | 3.6 | 4.3 | 3.7 | 3.2 | 2.4 | 3.9 | 3.9 | 3.9 |
| Some college | 16.8 | 17.9 | 15.1 | 19.1 | 16.4 | 15.0 | 16.1 | 18.1 | 16.0 | 11.8 | 22.8 | 23.6 | 21.6 |
| College degree | 33.4 | 31.3 | 36.7 | 30.0 | 32.9 | 33.5 | 32.2 | 32.7 | 36.3 | 38.2 | 22.9 | 21.5 | 24.9 |
| Some graduate school | 2.7 | 2.5 | 3.1 | 2.2 | 2.9 | 3.0 | 2.8 | 2.9 | 2.9 | 4.0 | 2.2 | 1.7 | 2.8 |
| Graduate degree | 18.7 | 16.8 | 21.6 | 14.8 | 19.3 | 23.1 | 16.8 | 16.7 | 19.3 | 30.4 | 12.5 | 10.1 | 15.9 |
| During the past year, did you "frequently": | | | | | | | | | | | | | |
| Ask questions in class | 53.9 | 52.8 | 55.7 | 51.5 | 54.5 | 55.2 | 54.7 | 53.7 | 53.7 | 63.0 | 59.9 | 58.0 | 62.7 |
| Support your opinions with a logical argument | 57.8 | 54.6 | 62.8 | 53.2 | 56.4 | 59.4 | 54.1 | 54.3 | 60.3 | 72.2 | 53.0 | 48.8 | 59.1 |
| Seek solutions to problems and explain them to others | 51.2 | 48.3 | 55.8 | 47.2 | 49.9 | 51.7 | 48.6 | 48.6 | 53.1 | 65.8 | 49.6 | 46.5 | 54.1 |
| Revise your papers to improve your writing | 46.6 | 45.2 | 48.8 | 42.7 | 48.4 | 48.6 | 49.2 | 47.7 | 47.0 | 55.4 | 48.9 | 46.3 | 52.7 |
| Evaluate the quality or reliability of information you | | | | | | | | | | | | | |
| received | 36.9 | 34.9 | 40.2 | 33.3 | 36.9 | 38.7 | 35.3 | 35.9 | 38.0 | 48.5 | 38.6 | 35.9 | 42.5 |
| Take a risk because you feel you have more to gain | 39.3 | 39.4 | 39.2 | 39.3 | 39.5 | 40.4 | 39.4 | 38.5 | 38.4 | 42.3 | 44.0 | 43.1 | 45.4 |
| Seek alternative solutions to a problem | 44.3 | 43.3 | 45.9 | 42.8 | 44.0 | 45.1 | 43.6 | 42.9 | 44.6 | 50.6 | 46.1 | 43.3 | 50.1 |
| Look up scientific research articles and resources | 21.9 | 20.1 | 24.6 | 19.3 | 21.2 | 22.5 | 21.8 | 19.7 | 23.2 | 29.8 | 21.3 | 19.8 | 23.4 |
| Explore topics on your own, even though it was not | | | | | | | | | | | | | |
| required for a class | 30.9 | 29.6 | 33.0 | 28.6 | 30.9 | 34.2 | 27.7 | 29.0 | 31.4 | 39.1 | 29.3 | 26.7 | 33.1 |
| Accept mistakes as part of the learning process | 51.8 | 51.2 | 52.7 | 51.2 | 51.2 | 51.5 | 50.6 | 51.2 | 52.5 | 53.6 | 60.2 | 58.6 | 62.7 |
| Seek feedback on your academic work | 47.3 | 46.4 | 48.6 | 44.8 | 48.6 | 49.7 | 48.7 | 47.4 | 47.0 | 54.7 | 56.6 | 54.8 | 59.3 |
| Take notes during class | 66.5 | 66.1 | 67.0 | 63.8 | 69.2 | 67.7 | 73.8 | 68.6 | 65.5 | 72.8 | 74.8 | 73.1 | 77.5 |
| Work with other students on class assignments | 54.6 | 53.3 | 56.6 | 53.9 | 52.6 | 51.7 | 55.6 | 52.2 | 56.3 | 57.8 | 56.8 | 55.5 | 58.6 |

| | All Bacc | | alaureate itutions | | | 4-year Coll | eges | | Unive | ersities | | ck Colleg Universit | |
|---|--------------|------------|-----------------------|------------|------------|-------------|------------|------------|------------|------------|------------|------------------------|-------------|
| | Institutions | 4-yr Coll | Universities | Public | Private | Nonsec | Catholic | Oth Relig | Public | Private | All HBCU | Public | Private |
| Your probable career occupation: | | | | | | | | | | | | | |
| Accountant or actuary | 2.3 | 2.3 | 2.3 | 2.2 | 2.5 | 2.2 | 3.4 | 2.3 | 2.4 | 1.9 | 2.7 | 3.0 | 2.2 |
| Actor or entertainer | 1.3 | 1.6 | 0.9 | 1.6 | 1.5 | 1.7 | 0.7 | 1.8 | 0.8 | 1.2 | 1.6 | 1.6 | 1.7 |
| Architect or urban planner | 0.8 | 0.6 | 1.1 | 0.6 | 0.6 | 0.8 | 0.4 | 0.4 | 1.2 | 0.8 | 0.7 | 1.0 | 0.4 |
| Artist | 2.7 | 3.7 | 1.2 | 2.2 | 5.6 | 11.1 | 1.2 | 2.1 | 1.3 | 0.9 | 1.0 | 1.1 | 0.9 |
| Business (clerical) | 0.6 | 0.7 | 0.6 | 0.6 | 0.7 | 0.7 | 0.8 | 0.6 | 0.6 | 0.5 | 0.7 | 0.7 | 0.6 |
| Business executive (management, administrator) | 6.4 | 5.7 | 7.4 | 5.2 | 6.5 | 6.8 | 7.2 | 5.8 | 6.8 | 9.8 | 5.4 | 6.2 | 4.4 |
| Business owner or proprietor | 2.6 | 2.7 | 2.5 | 2.6 | 3.0 | 3.2 | 2.8 | 2.8 | 2.4 | 2.7 | 4.1 | 3.4 | 5.1 |
| Business salesperson or buyer | 0.8 | 0.7 | 0.8 | 0.7 | 0.7 | 0.7 | 1.1 | 0.5 | 0.9 | 0.6 | 0.4 | 0.4 | 0.5 |
| Clergy (minister, priest) | 0.2 | 0.2 | 0.0 | 0.1 | 0.4 | 0.1 | 0.1 | 0.8 | 0.0 | 0.1 | 0.2 | 0.1 | 0.2 |
| Clergy (other religious) | 0.1 | 0.1 | 0.0 | 0.0 | 0.2 | 0.1 | 0.1 | 0.4 | 0.0 | 0.1 | 0.0 | 0.0 | 0.1 |
| Clinical psychologist | 1.4 | 1.6 | 1.2 | 1.6 | 1.6 | 1.4 | 1.7 | 1.7 | 1.2 | 1.2 | 2.5 | 2.7 | 2.2 |
| College administrator/staff | 0.0 | 0.1 | 0.0 | 0.0 | 0.1 | 0.1 | 0.1 | 0.1 | 0.0 | 0.0 | 0.1 | 0.1 | 0.1 |
| College teacher | 0.5 | 0.5 | 0.5 | 0.3 | 0.6 | 0.7 | 0.3 | 0.7 | 0.4 | 0.7 | 0.2 | 0.2 | 0.2 |
| Computer programmer or analyst | 1.7 | 1.7 | 1.8 | 1.8 | 1.5 | 1.4 | 1.2 | 1.6 | 2.0 | 1.1 | 3.1 | 3.1 | 3.1 |
| Conservationist or forester | 0.3 | 0.3 | 0.3 | 0.3 | 0.4 | 0.5 | 0.1 | 0.4 | 0.4 | 0.1 | 0.1 | 0.2 | 0.0 |
| Dentist (including orthodontist) | 1.1 | 0.9 | 1.4 | 1.0 | 0.9 | 0.6 | 1.2 | 1.0 | 1.5 | 1.3 | 1.7 | 1.4 | 2.2 |
| Dietitian or nutritionist | 0.5 | 0.4 | 0.7 | 0.5 | 0.3 | 0.2 | 0.5 | 0.4 | 0.8 | 0.2 | 0.1 | 0.2 | 0.1 |
| Engineer | 7.7 | 4.5 | 12.6 | 5.6 | 3.1 | 3.8 | 2.8 | 2.6 | 13.5 | 9.2 | 5.0 | 5.6 | 4.1 |
| Farmer or rancher | 0.3 | 0.3 | 0.3 | 0.3 | 0.3 | 0.3 | 0.1 | 0.3 | 0.4 | 0.2 | 0.1 | 0.1 | 0.0 |
| Foreign service worker (including diplomat) | 0.8 | 0.7 | 1.0 | 0.3 | 1.0 | 1.3 | 0.1 | 0.9 | 0.4 | 2.3 | 0.1 | 0.0 | 0.4 |
| Homemaker (full-time) | 0.8 | 0.7 | 0.1 | 0.4 | 0.1 | 0.1 | 0.5 | 0.3 | 0.0 | 0.1 | 0.2 | 0.0 | 0.4 |
| Interior decorator (including designer) | 0.1 | 0.1 | 0.3 | 0.1 | 0.1 | 0.1 | 0.1 | 0.1 | 0.1 | 0.1 | 0.0 | 0.0 | 0.0 |
| Lab technician or hygienist | 0.3 | 0.3 | 0.2 | 0.2 | 0.3 | 0.8 | 0.3 | 0.2 | 0.3 | 0.2 | 0.1 | 0.1 | 0.1 |
| Law enforcement officer | 1.3 | 1.9 | 0.5 | 2.2 | 1.4 | 1.2 | 1.3 | 1.7 | 0.2 | 0.1 | 2.1 | 2.4 | 1.6 |
| | 3.6 | 3.1 | 4.3 | 2.2 | 3.8 | 3.9 | 4.0 | 3.7 | 3.6 | 7.0 | 7.0 | 5.6 | 9.0 |
| Lawyer (attorney) or judge Military service (career) | | 2.5 | 4.3 0.7 | 4.0 | 3.o 0.5 | 0.5 | 0.5 | 5.7 0.5 | 0.8 | 0.6 | 0.6 | 0.6 | 0.6 |
| Musician (performer, composer) | 1.8 1.5 | 1.8 | 1.1 | 1.9 | 1.7 | 1.1 | 0.5 | 2.8 | 1.2 | 1.0 | 2.3 | 2.5 | 1.9 |
| Nurse | 4.7 | 5.7 | 3.2 | 6.3 | 4.9 | 2.5 | 10.6 | 2.o 4.5 | 3.5 | 2.1 | 6.9 | 8.5 | 4.7 |
| | | 0.3 | 3.2 0.4 | 0.3 | | | | 4.5 0.3 | 0.4 | | 0.3 | | 0.4 |
| Optometrist | 0.3 | | | | 0.2 | 0.2 | 0.3 | | | 0.2 | | 0.2 | |
| Pharmacist | 1.9 | 1.8 | 2.0 | 1.4 | 2.2 6.0 | 2.0 | 2.9 | 2.2 | 2.0 8.7 | 2.1 | 3.8 7.8 | 1.5 | 7.1 |
| Physician | 6.7 | 4.7 0.9 | 9.8 | 3.7 0.7 | | 4.9 | 8.2 | 6.0 | | 14.0 | 0.6 | 4.4 0.3 | 12.7 1.0 |
| Policymaker/Government School counselor | 1.0 0.4 | 0.9 | 1.3 0.2 | 0.7 | 1.1 0.4 | 1.1 0.3 | 1.0 0.5 | 1.0 0.5 | 1.0 0.3 | 2.5 0.1 | 0.6 | 0.3 | 0.5 |
| School counselor School principal or superintendent | 0.4 | 0.4 | 0.2 | 0.4 | 0.4 | 0.5 | 0.5 | 0.5 | 0.5 | 0.0 | 0.4 | 0.3 | 0.5 |
| | | | | | | | | | | | | | 1.5 |
| Scientific researcher | 2.1 | 1.8 | 2.6 | 1.5 | 2.1 | 2.5 | 1.3 | 1.9 | 2.5 | 3.1 | 1.4 | 1.3 | |
| Social, welfare, or recreation worker | 1.1 | 1.3 | 0.8 | 1.4 | 1.2 | 0.8 | 1.2 | 1.5 | 0.9 | 0.5 | 2.7 | 3.1 | 2.1 |
| Therapist (physical, occupational, speech) | 3.4 | 3.7 | 2.8 | 3.9 | 3.5 | 2.4 | 4.6 | 4.2 | 3.2 | 1.4 | 3.7 | 4.7 | 2.2 |
| Teacher or administrator (elementary) | 4.1 | 5.7 | 1.8 | 6.5 | 4.6 | 2.7 | 5.1 | 6.4 | 2.0 | 1.2 | 4.1 | 5.4 | 2.2 |
| Teacher or administrator (secondary) | 4.4 | 5.5 | 2.6 | 6.2 | 4.7 | 3.1 | 4.5 | 6.4 | 2.9 | 1.6 | 3.1 | 4.0 | 1.8 |
| Veterinarian | 1.2 | 1.1 | 1.3 | 1.0 | 1.2 | 1.4 | 0.7 | 1.3 | 1.5 | 0.6 | 0.7 | 0.7 | 0.7 |
| Writer or journalist | 2.7 | 2.6 | 2.8 | 2.4 | 2.9 | 2.9 | 2.5 | 3.0 | 2.7 | 3.2 | 2.1 | 2.1 | 2.1 |
| Skilled trades | 0.2 | 0.3 | 0.2 | 0.3 | 0.2 | 0.2 | 0.2 | 0.3 | 0.2 | 0.2 | 0.2 | 0.2 | 0.2 |
| Laborer (unskilled) | 0.3 | 0.3 | 0.3 | 0.3 | 0.2 | 0.2 | 0.3 | 0.2 | 0.3 | 0.1 | 0.1 | 0.1 | 0.0 |
| Semi-skilled worker | 0.2 | 0.2 | 0.2 | 0.2 | 0.2 | 0.2 | 0.2 | 0.2 | 0.2 | 0.1 | 0.1 | 0.1 | 0.1 |
| Unemployed | 1.3 | 1.5 | 1.1 | 1.5 | 1.5 | 1.5 | 1.4 | 1.4 | 1.1 | 1.0 | 3.0 | 3.2 | 2.6 |
| Other | 8.6 | 9.2 | 7.5 | 9.0 | 9.4 | 10.1 | 7.8 | 9.5 | 8.0 | 5.9 | 10.0 | 10.5 | 9.2 |
| Undecided | 14.4 | 14.1 | 15.0 | 14.0 | 14.1 | 15.8 | 13.3 | 12.8 | 14.8 | 15.8 | 6.8 | 7.0 | 6.6 |

| | All Bacc | | alaureate itutions | | | 4-year Coll | eges | | Unive | ersities | | ck College Universiti | |
|---|--------------|-----------|-----------------------|--------|---------|-------------|----------|------------|--------|----------|----------|--------------------------|---------|
| | Institutions | 4-yr Coll | Universities | Public | Private | Nonsec | Catholic | Oth Relig | Public | Private | All HBCU | Public | Private |
| Your <u>father's</u> occupation: | | _ | | | | | | | | | | | |
| Accountant or actuary | 2.7 | 2.3 | 3.2 | 2.2 | 2.5 | 2.3 | 3.4 | 2.3 | 3.1 | 3.7 | 1.2 | 0.8 | 1.8 |
| Actor or entertainer | 0.1 | 0.1 | 0.1 | 0.1 | 0.1 | 0.2 | 0.1 | 0.1 | 0.1 | 0.1 | 0.2 | 0.3 | 0.1 |
| Architect or urban planner | 1.1 | 1.0 | 1.1 | 1.0 | 1.1 | 1.2 | 0.8 | 1.0 | 1.1 | 1.1 | 0.6 | 0.6 | 0.6 |
| Artist | 0.4 | 0.4 | 0.3 | 0.3 | 0.6 | 1.0 | 0.2 | 0.4 | 0.3 | 0.3 | 0.2 | 0.2 | 0.3 |
| Business (clerical) | 1.4 | 1.4 | 1.4 | 1.4 | 1.4 | 1.6 | 1.4 | 1.1 | 1.4 | 1.2 | 1.7 | 1.7 | 1.6 |
| Business (ciercal) Business executive (management, administrator) | 10.8 | 9.9 | 12.2 | 9.3 | 10.8 | 11.5 | 11.6 | 9.6 | 11.3 | 15.5 | 4.8 | 4.0 | 5.9 |
| Business owner or proprietor | 8.6 | 8.4 | 8.9 | 8.0 | 8.9 | 9.8 | 8.6 | 8.1 | 8.6 | 10.1 | 4.5 | 3.5 | 6.0 |
| Business salesperson or buyer | 4.6 | 4.4 | 4.9 | 4.5 | 4.3 | 4.2 | 5.1 | 4.0 | 5.0 | 4.3 | 2.3 | 2.2 | 2.4 |
| Clergy (minister, priest) | 0.6 | 0.7 | 0.5 | 0.5 | 1.1 | 0.6 | 0.2 | 2.2 | 0.5 | 0.6 | 1.2 | 0.8 | 1.7 |
| Clergy (other religious) | 0.0 | 0.7 | 0.1 | 0.5 | 0.2 | 0.0 | 0.2 | 0.3 | 0.1 | 0.0 | 0.1 | 0.0 | 0.1 |
| Clinical psychologist | 0.1 | 0.1 | 0.1 | 0.1 | 0.2 | 0.1 | 0.1 | 0.5 | 0.1 | 0.1 | 0.1 | 0.0 | 0.1 |
| College administrator/staff | 0.1 | 0.1 | 0.3 | 0.1 | 0.1 | 0.4 | 0.1 | 0.1 | 0.1 | 0.4 | 0.1 | 0.0 | 0.1 |
| College teacher | 0.5 | 0.5 | 0.8 | 0.3 | 0.4 | 1.0 | 0.4 | 0.5 | 0.5 | 1.3 | 0.4 | 0.4 | 0.4 |
| | 3.7 | 3.5 | 4.0 | 3.7 | 3.3 | 3.4 | 3.0 | 3.3 | 4.1 | 3.7 | 1.8 | 1.3 | 2.4 |
| Computer programmer or analyst | 0.1 | 0.1 | 4.0 0.1 | 0.1 | 0.2 | | 0.1 | 3.3 0.1 | 0.1 | 0.1 | | 0.1 | 0.0 |
| Conservationist or forester | 0.1 | 0.1 | | 0.1 | 0.2 | 0.2 0.5 | 0.1 | 0.1 | 0.1 | | 0.0 | 0.1 | 0.0 |
| Dentist (including orthodontist) | | | 0.7 | | | | | | | 1.0 | 0.2 | | |
| Dietitian or nutritionist | 0.1 | 0.1 | 0.1 | 0.1 | 0.1 | 0.1 | 0.1 | 0.1 | 0.1 | 0.1 | 0.2 | 0.3 5.5 | 0.2 |
| Engineer | 8.6 | 7.6 | 10.2 | 8.2 | 6.8 | 7.0 | 6.8 | 6.7 | 10.6 | 8.7 | 5.3 | | 5.1 |
| Farmer or rancher | 1.1 | 0.9 | 1.5 | 0.8 | 0.9 | 0.7 | 0.5 | 1.4 | 1.7 | 0.6 | 0.4 | 0.5 | 0.3 |
| Foreign service worker (including diplomat) | 0.1 | 0.1 | 0.1 | 0.1 | 0.1 | 0.2 | 0.1 | 0.1 | 0.1 | 0.2 | 0.1 | 0.1 | 0.2 |
| Homemaker (full-time) | 0.3 | 0.3 | 0.3 | 0.3 | 0.3 | 0.4 | 0.3 | 0.3 | 0.3 | 0.2 | 0.2 | 0.2 | 0.4 |
| Interior decorator (including designer) | 0.0 | 0.0 | 0.0 | 0.0 | 0.0 | 0.0 | 0.1 | 0.0 | 0.0 | 0.1 | 0.1 | 0.1 | 0.0 |
| Lab technician or hygienist | 0.3 | 0.3 | 0.3 | 0.3 | 0.3 | 0.2 | 0.3 | 0.3 | 0.4 | 0.3 | 0.2 | 0.1 | 0.3 |
| Law enforcement officer | 1.8 | 2.1 | 1.3 | 2.4 | 1.8 | 1.7 | 2.3 | 1.8 | 1.4 | 1.1 | 2.6 | 2.6 | 2.8 |
| Lawyer (attorney) or judge | 2.4 | 2.0 | 3.1 | 1.4 | 2.7 | 3.4 | 2.5 | 2.0 | 2.4 | 5.6 | 0.8 | 0.5 | 1.2 |
| Military service (career) | 1.8 | 2.1 | 1.2 | 2.4 | 1.7 | 1.4 | 1.0 | 2.2 | 1.4 | 8.0 | 4.1 | 3.9 | 4.3 |
| Musician (performer, composer) | 0.2 | 0.3 | 0.2 | 0.3 | 0.3 | 0.3 | 0.2 | 0.4 | 0.2 | 0.2 | 0.4 | 0.3 | 0.6 |
| Nurse | 0.5 | 0.6 | 0.5 | 0.6 | 0.6 | 0.5 | 8.0 | 0.5 | 0.6 | 0.3 | 0.5 | 0.4 | 0.6 |
| Optometrist | 0.1 | 0.1 | 0.1 | 0.1 | 0.1 | 0.1 | 0.1 | 0.1 | 0.1 | 0.1 | 0.0 | 0.0 | 0.0 |
| Pharmacist | 0.4 | 0.3 | 0.5 | 0.3 | 0.4 | 0.3 | 0.4 | 0.3 | 0.5 | 0.5 | 0.4 | 0.2 | 0.6 |
| Physician | 2.3 | 1.6 | 3.3 | 1.0 | 2.4 | 2.8 | 2.0 | 2.1 | 2.4 | 6.4 | 0.9 | 0.5 | 1.3 |
| Policymaker/Government | 0.7 | 0.8 | 0.7 | 0.8 | 8.0 | 0.9 | 0.7 | 8.0 | 0.6 | 8.0 | 0.9 | 0.7 | 1.1 |
| School counselor | 0.1 | 0.1 | 0.1 | 0.1 | 0.1 | 0.1 | 0.1 | 0.1 | 0.1 | 0.1 | 0.1 | 0.1 | 0.1 |
| School principal or superintendent | 0.2 | 0.2 | 0.2 | 0.2 | 0.2 | 0.2 | 0.2 | 0.3 | 0.1 | 0.2 | 0.2 | 0.2 | 0.1 |
| Scientific researcher | 0.7 | 0.5 | 1.0 | 0.4 | 0.6 | 0.9 | 0.3 | 0.5 | 0.9 | 1.6 | 0.3 | 0.1 | 0.6 |
| Social, welfare, or recreation worker | 0.5 | 0.6 | 0.5 | 0.6 | 0.6 | 0.6 | 0.6 | 0.6 | 0.5 | 0.5 | 1.2 | 1.4 | 1.0 |
| Therapist (physical, occupational, speech) | 0.3 | 0.3 | 0.3 | 0.3 | 0.3 | 0.3 | 0.3 | 0.3 | 0.3 | 0.3 | 0.3 | 0.2 | 0.4 |
| Teacher or administrator (elementary) | 0.7 | 0.8 | 0.6 | 0.8 | 0.8 | 0.7 | 0.7 | 0.9 | 0.6 | 0.6 | 0.7 | 0.7 | 0.6 |
| Teacher or administrator (secondary) | 1.8 | 1.9 | 1.7 | 1.8 | 2.0 | 1.9 | 1.6 | 2.3 | 1.7 | 1.5 | 1.3 | 1.1 | 1.6 |
| Veterinarian | 0.2 | 0.1 | 0.2 | 0.1 | 0.1 | 0.2 | 0.1 | 0.1 | 0.2 | 0.1 | 0.3 | 0.4 | 0.2 |
| Writer or journalist | 0.4 | 0.3 | 0.4 | 0.2 | 0.4 | 0.5 | 0.4 | 0.4 | 0.3 | 0.6 | 0.2 | 0.1 | 0.3 |
| Skilled trades | 6.8 | 7.6 | 5.5 | 8.0 | 7.0 | 6.8 | 7.5 | 7.1 | 5.9 | 4.4 | 6.7 | 6.7 | 6.9 |
| Laborer (unskilled) | 3.0 | 3.2 | 2.8 | 3.4 | 2.9 | 2.5 | 3.4 | 3.2 | 3.1 | 1.6 | 4.1 | 4.0 | 4.2 |
| Semi-skilled worker | 2.8 | 2.8 | 2.8 | 3.0 | 2.5 | 2.3 | 2.7 | 2.8 | 3.0 | 1.7 | 3.9 | 4.3 | 3.4 |
| Unemployed | 4.5 | 5.0 | 3.8 | 5.0 | 4.8 | 4.5 | 5.2 | 5.0 | 4.1 | 2.9 | 12.0 | 13.7 | 9.6 |
| Other | 21.3 | 23.5 | 18.0 | 24.8 | 21.7 | 20.2 | 22.9 | 22.7 | 19.1 | 14.1 | 32.0 | 34.9 | 27.8 |

| | All Dana | | alaureate itutions | | | 4-year Coll | eges | | Unive | ersities | | ck College Universiti | |
|--|--------------------------|-----------|-----------------------|--------|---------|-------------|------------|-----------|--------|----------|----------|--------------------------|------------|
| | All Bacc Institutions | 4-yr Coll | Universities | Public | Private | Nonsec | | Oth Relig | Public | Private | All HBCU | Public | Private |
| Your mother's occupation: | | , | | | | | | | | | | | |
| Accountant or actuary | 5.3 | 5.1 | 5.5 | 5.4 | 4.7 | 4.7 | 4.6 | 4.6 | 5.7 | 4.7 | 4.7 | 4.5 | 4.9 |
| Actor or entertainer | 0.1 | 0.1 | 0.0 | 0.1 | 0.1 | 0.1 | 0.1 | 0.0 | 0.0 | 0.1 | 0.1 | 0.1 | 0.0 |
| Architect or urban planner | 0.2 | 0.2 | 0.3 | 0.2 | 0.3 | 0.4 | 0.1 | 0.2 | 0.2 | 0.4 | 0.1 | 0.1 | 0.1 |
| Artist | 0.7 | 0.7 | 0.7 | 0.5 | 1.0 | 1.5 | 0.4 | 0.7 | 0.6 | 0.8 | 0.3 | 0.3 | 0.3 |
| Business (clerical) | 3.9 | 4.0 | 3.8 | 4.2 | 3.8 | 3.6 | 4.2 | 3.9 | 3.8 | 3.6 | 3.5 | 3.1 | 4.0 |
| Business executive (management, administrator) | 5.8 | 5.8 | 5.7 | 5.8 | 5.9 | 6.1 | 6.1 | 5.6 | 5.6 | 6.4 | 5.9 | 4.9 | 7.4 |
| Business owner or proprietor | 3.1 | 2.9 | 3.3 | 2.8 | 3.2 | 3.5 | 2.7 | 3.1 | 3.2 | 3.6 | 2.4 | 1.8 | 3.3 |
| Business salesperson or buyer | 2.3 | 2.2 | 2.4 | 2.4 | 2.0 | 2.2 | 2.0 | 1.8 | 2.5 | 2.0 | 1.6 | 1.6 | 1.5 |
| Clergy (minister, priest) | 0.1 | 0.1 | 0.1 | 0.1 | 0.2 | 0.2 | 0.1 | 0.4 | 0.1 | 0.1 | 0.2 | 0.1 | 0.3 |
| Clergy (other religious) | 0.1 | 0.1 | 0.1 | 0.1 | 0.2 | 0.1 | 0.1 | 0.3 | 0.1 | 0.1 | 0.0 | 0.1 | 0.0 |
| Clinical psychologist | 0.2 | 0.1 | 0.2 | 0.1 | 0.2 | 0.3 | 0.1 | 0.2 | 0.2 | 0.1 | 0.3 | 0.3 | 0.2 |
| College administrator/staff | 0.6 | 0.6 | 0.6 | 0.4 | 0.8 | 0.8 | 0.8 | 0.9 | 0.6 | 0.7 | 0.7 | 0.7 | 0.7 |
| College teacher | 0.5 | 0.4 | 0.6 | 0.4 | 0.6 | 0.8 | 0.3 | 0.6 | 0.5 | 1.0 | 0.7 | 0.7 | 0.7 |
| Computer programmer or analyst | 1.4 | 1.3 | 1.7 | 1.3 | 1.2 | 1.4 | 1.1 | 1.1 | 1.7 | 1.9 | 0.2 | 0.5 | 1.3 |
| Conservationist or forester | 0.0 | 0.0 | 0.1 | 0.0 | 0.1 | 0.1 | 0.0 | 0.1 | 0.1 | 0.0 | 0.0 | 0.5 | 0.0 |
| Dentist (including orthodontist) | 0.5 | 0.5 | 0.6 | 0.5 | 0.5 | 0.1 | 0.5 | 0.1 | 0.1 | 0.6 | 0.0 | 0.1 | 0.0 |
| Dietitian or nutritionist | 0.3 | 0.3 | 0.4 | 0.3 | 0.3 | 0.3 | 0.5 | 0.3 | 0.4 | 0.0 | 0.3 | 0.3 | 0.5 |
| Engineer | 0.4 | 0.3 | 1.4 | 0.5 | 0.4 | 0.5 | 0.4 | 0.4 | 1.3 | 1.4 | 0.4 | 0.4 | 0.5 |
| Farmer or rancher | 0.9 | 0.7 | 0.2 | 0.7 | 0.8 | 0.7 | 0.3 | 0.3 | 0.2 | 0.1 | 0.0 | 0.7 | 0.0 |
| Foreign service worker (including diplomat) | 0.2 | 0.2 | 0.2 | 0.0 | 0.2 | 0.2 | 0.1 | 0.2 | 0.2 | 0.1 | 0.0 | 0.0 | 0.0 |
| Homemaker (full-time) | 8.0 | 7.1 | 9.5 | 6.2 | 8.2 | 7.5 | 8.3 | 8.9 | 8.4 | 13.8 | 1.7 | 1.4 | 2.3 |
| | 0.4 | 0.4 | 9.5 0.5 | 0.4 | 0.5 | 0.6 | o.s 0.4 | 0.4 | 0.4 | 0.5 | 0.2 | 0.0 | 2.5 0.5 |
| Interior decorator (including designer) | 0.4 | | 0.5 | 0.4 | 0.5 | 0.6 | 0.4 | 0.4 | 0.4 | | 0.2 | 0.0 | 0.5 |
| Lab technician or hygienist | | 0.7 | | | | | | | | 0.7 | | | |
| Law enforcement officer | 0.3 | 0.4 | 0.2 | 0.4 | 0.3 | 0.3 | 0.3 | 0.4 | 0.3 | 0.2 | 1.3 | 1.4 | 1.1 |
| Lawyer (attorney) or judge | 1.1 | 0.9 | 1.3 | 0.6 | 1.2 | 1.6 | 0.9 | 0.9 | 1.0 | 2.7 | 1.0 | 0.8 | 1.4 |
| Military service (career) | 0.2 | 0.2 | 0.2 | 0.3 | 0.2 | 0.2 | 0.2 | 0.3 | 0.2 | 0.1 | 0.9 | 0.9 | 1.0 |
| Musician (performer, composer) | 0.2 | 0.2 | 0.2 | 0.1 | 0.2 | 0.3 | 0.1 | 0.3 | 0.1 | 0.3 | 0.1 | 0.0 | 0.1 |
| Nurse | 8.4 | 8.7 | 7.9 | 8.9 | 8.4 | 7.6 | 10.0 | 8.4 | 8.1 | 6.9 | 10.5 | 11.5 | 9.1 |
| Optometrist | 0.1 | 0.2 | 0.1 | 0.1 | 0.2 | 0.2 | 0.2 | 0.2 | 0.1 | 0.1 | 0.1 | 0.0 | 0.3 |
| Pharmacist | 0.5 | 0.4 | 0.6 | 0.4 | 0.5 | 0.5 | 0.4 | 0.4 | 0.6 | 0.7 | 0.4 | 0.4 | 0.6 |
| Physician | 0.9 | 0.7 | 1.4 | 0.4 | 0.9 | 1.3 | 0.6 | 0.7 | 1.0 | 2.7 | 0.5 | 0.4 | 0.7 |
| Policymaker/Government | 0.5 | 0.6 | 0.5 | 0.5 | 0.6 | 0.6 | 0.5 | 0.7 | 0.5 | 0.5 | 1.2 | 1.0 | 1.5 |
| School counselor | 0.3 | 0.4 | 0.3 | 0.3 | 0.4 | 0.4 | 0.3 | 0.4 | 0.3 | 0.4 | 0.4 | 0.4 | 0.4 |
| School principal or superintendent | 0.2 | 0.2 | 0.2 | 0.2 | 0.3 | 0.3 | 0.3 | 0.3 | 0.2 | 0.2 | 0.3 | 0.4 | 0.3 |
| Scientific researcher | 0.4 | 0.3 | 0.6 | 0.3 | 0.3 | 0.5 | 0.3 | 0.2 | 0.5 | 1.1 | 0.2 | 0.2 | 0.2 |
| Social, welfare, or recreation worker | 1.8 | 1.8 | 1.7 | 1.8 | 1.9 | 1.8 | 1.9 | 1.9 | 1.6 | 1.7 | 4.1 | 4.3 | 3.9 |
| Therapist (physical, occupational, speech) | 1.6 | 1.6 | 1.7 | 1.6 | 1.6 | 1.7 | 1.6 | 1.5 | 1.7 | 1.7 | 1.1 | 1.2 | 0.9 |
| Teacher or administrator (elementary) | 7.7 | 7.8 | 7.6 | 7.7 | 7.9 | 7.5 | 7.7 | 8.6 | 7.8 | 6.8 | 6.0 | 5.8 | 6.3 |
| Teacher or administrator (secondary) | 3.9 | 3.9 | 3.8 | 3.8 | 4.1 | 4.2 | 3.4 | 4.3 | 3.8 | 4.0 | 3.4 | 3.2 | 3.6 |
| Veterinarian | 0.1 | 0.1 | 0.1 | 0.1 | 0.1 | 0.2 | 0.1 | 0.1 | 0.1 | 0.1 | 0.0 | 0.0 | 0.1 |
| Writer or journalist | 0.4 | 0.4 | 0.5 | 0.3 | 0.5 | 0.7 | 0.4 | 0.4 | 0.4 | 8.0 | 0.2 | 0.2 | 0.2 |
| Skilled trades | 1.4 | 1.5 | 1.3 | 1.6 | 1.3 | 1.2 | 1.4 | 1.4 | 1.4 | 1.0 | 1.2 | 1.3 | 1.0 |
| Laborer (unskilled) | 1.7 | 1.7 | 1.6 | 1.8 | 1.5 | 1.3 | 1.6 | 1.6 | 1.8 | 0.9 | 1.9 | 2.0 | 1.7 |
| Semi-skilled worker | 1.8 | 1.8 | 1.9 | 2.0 | 1.5 | 1.2 | 1.6 | 1.6 | 2.1 | 1.2 | 2.1 | 2.3 | 2.0 |
| Unemployed | 7.9 | 8.2 | 7.5 | 8.6 | 7.7 | 7.8 | 7.8 | 7.4 | 7.6 | 7.2 | 10.7 | 11.6 | 9.4 |
| Other | 22.8 | 24.4 | 20.4 | 25.5 | 23.0 | 22.2 | 24.7 | 22.9 | 21.7 | 15.5 | 27.3 | 29.0 | 24.8 |

| | All Bacc | | alaureate itutions | | | 4-year Coll | eges | | Unive | ersities | | ck College Universiti | |
|--|--------------|-------------|-----------------------|--------|-------------|-------------|----------|------------|--------|--------------|----------|--------------------------|-------------|
| | Institutions | 4-yr Coll | Universities | Public | Private | Nonsec | Catholic | Oth Relig | Public | Private | All HBCU | Public | Private |
| Race/Ethnicity—mark all that apply (total may add to more than 100%) | | - | | | | | | - | | | | | |
| American Indian/Alaska Native | 2 5 | 3.0 | 1 7 | 3.3 | 2.6 | 2.5 | 1.0 | 2.0 | 1.7 | 1 5 | 2.0 | 3.2 | 4.6 |
| | 2.5 8.9 | 5.0 | 1.7 15.0 | 4.6 | 2.6 5.5 | | 1.8 | 3.0 3.6 | | 1.5 | 3.8 | | 4.6 1.6 |
| Asian American/Asian | | | | | | 7.7 0.8 | 4.6 | | 14.6 | 16.7 | 0.9 | 0.5 0.2 | 0.7 |
| Native Hawaiian/Pacific Islander | 1.0 | 1.0 | 1.1 | 1.1 | 0.8 | | 1.1 | 0.7 | 1.1 | 1.0 | 0.4 | | |
| African American/Black | 11.0 | 14.1 | 6.2 | 13.3 | 15.1 | 12.9 | 12.8 | 18.6 | 6.1 | 6.9 | 96.7 | 96.7 | 96.6 |
| Mexican American/Chicano | 5.5 | 5.3 | 5.7 | 7.3 | 2.7 | 2.1 | 4.2 | 2.6 | 6.2 | 4.1 | 0.8 | 0.8 | 0.7 |
| Puerto Rican | 1.5 | 1.7 | 1.1 | 1.6 | 1.9 | 1.9 | 2.6 | 1.6 | 0.9 | 1.6 | 1.2 | 0.9 | 1.5 |
| Other Latino | 4.2 | 4.5 | 3.7 | 5.0 | 3.7 | 4.1 | 4.8 | 2.8 | 3.4 | 5.0 | 1.1 | 0.8 | 1.6 |
| White/Caucasian | 73.1 | 73.7 | 72.2 | 72.5 | 75.4 | 76.3 | 74.6 | 74.9 | 72.6 | 70.6 | 4.3 | 4.7 | 3.7 |
| Other | 3.4 | 3.7 | 3.0 | 3.8 | 3.6 | 4.0 | 3.5 | 3.2 | 2.9 | 3.7 | 3.4 | 2.9 | 4.2 |
| Student "agree strongly" or "agree somewhat": | | | | | | | | | | | | | |
| There is too much concern in the courts for the rights | | | | | | | | | | | | | |
| of criminals | 55.3 | 56.7 | 53.2 | 58.5 | 54.2 | 51.1 | 55.8 | 56.8 | 54.3 | 49.0 | 46.1 | 47.3 | 44.4 |
| Abortion should be legal | 58.0 | 55.1 | 62.4 | 55.8 | 54.3 | 67.0 | 49.7 | 43.2 | 62.1 | 63.4 | 49.9 | 48.4 | 52.2 |
| Marijuana should be legalized | 45.6 | 44.6 | 47.2 | 45.0 | 44.0 | 52.0 | 41.1 | 37.2 | 47.2 | 47.1 | 41.4 | 40.7 | 42.3 |
| Racial discrimination is no longer a major problem | | | | | | | | | | | | | |
| in America | 23.2 | 23.5 | 22.8 | 25.2 | 21.3 | 21.0 | 21.7 | 21.5 | 23.1 | 21.6 | 13.5 | 15.3 | 10.8 |
| Realistically, an individual can do little to bring about | | | | | | | | | | | | | |
| changes in our society | 27.6 | 29.2 | 25.1 | 30.5 | 27.6 | 28.1 | 27.6 | 27.0 | 25.8 | 22.2 | 36.5 | 40.4 | 30.8 |
| Same-sex couples should have the right to legal | | | | | | | | | | | | | |
| marital status | 64.9 | 62.3 | 68.9 | 62.6 | 62.0 | 72.9 | 64.5 | 49.4 | 68.5 | 70.6 | 50.8 | 50.1 | 51.9 |
| Only volunteers should serve in the armed forces | 62.8 | 61.7 | 64.7 | 61.1 | 62.4 | 67.1 | 60.5 | 58.4 | 63.7 | 68.5 | 59.8 | 58.2 | 62.2 |
| Dissent is a critical component of the political process | 61.5 | 58.1 | 66.7 | 56.6 | 60.1 | 63.4 | 57.6 | 58.0 | 64.4 | 75.2 | 52.2 | 50.3 | 54.9 |
| Colleges have the right to ban extreme speakers from | 05 | 33 | | 30.0 | | 00 | 57.15 | 55.5 | | 70.2 | 52.2 | 50.5 | 55 |
| campus | 40.7 | 41.2 | 40.0 | 40.7 | 41.8 | 38.6 | 41.6 | 45.3 | 39.6 | 41.7 | 41.6 | 42.0 | 40.9 |
| Students from disadvantaged social backgrounds | | | | | | | | .5.5 | 33.0 | | | | |
| should be given preferential treatment in college | | | | | | | | | | | | | |
| admissions | 37.4 | 39.5 | 34.2 | 39.1 | 40.0 | 40.4 | 38.0 | 40.7 | 34.4 | 33.3 | 55.4 | 55.5 | 55.2 |
| Colleges should prohibit racist/sexist speech | 37.4 | 33.3 | 34.2 | 33.1 | 40.0 | 70.7 | 30.0 | 40.7 | 34.4 | 33.3 | 33.4 | 33.3 | 33.2 |
| on campus | 68.4 | 68.5 | 68.3 | 68.0 | 69.2 | 69.2 | 69.2 | 69.2 | 67.8 | 69.9 | 59.6 | 58.7 | 60.7 |
| How would you characterize your political views? | 00.1 | 00.5 | 00.5 | 00.0 | 03.2 | 03.2 | 03.2 | 05.2 | 07.0 | 03.5 | 33.0 | 30.7 | 00.7 |
| Far left | 2.8 | 2.8 | 2.7 | 2.5 | 3.2 | 4.2 | 2.1 | 2.7 | 2.6 | 3.3 | 4.0 | 4.0 | 4.0 |
| Liberal | 29.0 | 26.7 | 32.7 | 25.4 | 28.3 | 35.4 | 26.0 | 22.7 | 32.0 | 35.4 | 31.7 | 28.0 | 4.0 37.1 |
| Middle-of-the-road | 44.4 | 45.7 | 42.3 | 47.1 | 43.9 | 43.5 | 48.0 | 42.4 | 43.5 | 33.4 37.9 | 45.3 | 46.2 | 44.0 |
| | 21.8 | | 20.6 | 22.6 | | | 21.8 | 30.2 | 20.3 | 21.9 | 16.2 | 18.9 | 12.4 |
| Conservative | 21.8 | 22.6 2.2 | 1.7 | 22.6 | 22.5 2.0 | 15.4 1.5 | 21.0 | 2.6 | 1.7 | 1.6 | 2.8 | 2.9 | 2.5 |
| Far right | 2.0 | 2.2 | 1.7 | 2.4 | 2.0 | 1.5 | 2.0 | 2.0 | 1./ | 1.0 | 2.0 | 2.9 | 2.5 |
| The following reasons were "very important" in | | | | | | | | | | | | | |
| deciding to go to college: | | | | | | l | | | | | | | |
| My parents wanted me to go | 42.7 | 44.1 | 40.4 | 45.9 | 41.7 | 39.0 | 45.9 | 42.5 | 41.0 | 38.4 | 56.8 | 59.3 | 53.3 |
| To be able to get a better job | 84.3 | 84.3 | 84.4 | 85.8 | 82.3 | 80.8 | 87.1 | 81.5 | 84.8 | 82.7 | 92.0 | 92.8 | 90.9 |
| To gain a general education and appreciation of ideas | 71.2 | 70.9 | 71.7 | 69.2 | 73.0 | 74.1 | 73.8 | 71.5 | 70.1 | 77.6 | 83.7 | 83.0 | 84.6 |
| To make me a more cultured person | 52.8 | 52.1 | 53.8 | 49.6 | 55.3 | 57.5 | 54.7 | 53.4 | 51.5 | 62.5 | 66.7 | 63.1 | 72.0 |
| To be able to make more money | 72.5 | 72.9 | 72.0 | 75.6 | 69.3 | 67.9 | 75.6 | 67.8 | 73.2 | 67.6 | 88.7 | 90.3 | 86.2 |
| To learn more about things that interest me | 82.7 | 82.1 | 83.6 | 81.1 | 83.4 | 85.3 | 81.4 | 82.5 | 83.0 | 86.0 | 86.2 | 85.4 | 87.3 |

| | All Bacc | | alaureate titutions | | | 4-year Coll | eges | | Unive | ersities | | ck College Universit | |
|---|--------------|-----------|------------------------|--------|---------|-------------|----------|-----------|--------|----------|----------|-------------------------|---------|
| | Institutions | 4-yr Coll | Universities | Public | Private | Nonsec | Catholic | Oth Relig | Public | Private | All HBCU | Public | Private |
| DURING YOUR LAST YEAR IN HIGH SCHOOL, HOW MUCH TIME DID YOU SPEND DURING A TYPICAL WEEK DOING THE FOLLOWING ACTIVITIES? | | | | | | | | | | | | | |
| Studying/homework | | | | | | | | | | | | | |
| None | 2.3 | 2.6 | 1.8 | 2.9 | 2.2 | 2.2 | 1.8 | 2.5 | 2.0 | 1.4 | 3.4 | 4.0 | 2.5 |
| Less than one hour | 12.4 | 13.9 | 10.1 | 15.6 | 11.6 | 11.4 | 10.6 | 12.3 | 11.2 | 6.3 | 16.8 | 18.1 | 14.8 |
| 1 to 2 hours | 22.9 | 24.8 | 19.8 | 27.0 | 21.9 | 20.1 | 22.6 | 23.5 | 21.6 | 13.3 | 32.0 | 35.5 | 27.0 |
| 3 to 5 hours | 27.7 | 27.9 | 27.5 | 28.6 | 26.9 | 26.0 | 27.7 | 27.4 | 28.7 | 22.7 | 25.7 | 24.7 | 27.2 |
| 6 to 10 hours | 18.8 | 17.4 | 20.9 | 15.7 | 19.6 | 20.1 | 19.9 | 19.0 | 20.3 | 23.3 | 12.3 | 10.6 | 14.8 |
| 11 to 15 hours | 8.5 | 7.4 | 10.2 | 5.9 | 9.3 | 10.2 | 9.5 | 8.3 | 8.8 | 15.3 | 4.9 | 3.8 | 6.4 |
| 16 to 20 hours | 4.2 | 3.5 | 5.4 | 2.4 | 4.9 | 5.8 | 4.6 | 4.1 | 4.3 | 9.6 | 2.3 | 1.5 | 3.5 |
| Over 20 hours | 3.2 | 2.5 | 4.2 | 1.8 | 3.6 | 4.3 | 3.2 | 3.0 | 3.2 | 8.1 | 2.5 | 1.7 | 3.7 |
| Socializing with friends | | | | | | | | | | | | | |
| None | 0.4 | 0.4 | 0.3 | 0.4 | 0.4 | 0.5 | 0.4 | 0.4 | 0.4 | 0.3 | 0.6 | 0.7 | 0.5 |
| Less than one hour | 1.6 | 1.8 | 1.3 | 1.9 | 1.6 | 1.5 | 1.6 | 1.7 | 1.3 | 1.2 | 3.2 | 3.7 | 2.4 |
| 1 to 2 hours | 6.9 | 7.1 | 6.6 | 7.3 | 6.9 | 6.4 | 6.6 | 7.5 | 6.9 | 5.8 | 10.2 | 10.4 | 9.9 |
| 3 to 5 hours | 20.0 | 19.8 | 20.3 | 19.9 | 19.7 | 18.8 | 18.8 | 20.9 | 20.6 | 19.5 | 21.9 | 21.7 | 22.3 |
| 6 to 10 hours | 26.3 | 25.2 | 28.2 | 24.6 | 25.9 | 25.9 | 26.5 | 25.5 | 27.7 | 29.9 | 22.3 | 22.0 | 22.7 |
| 11 to 15 hours | 18.4 | 18.1 | 18.9 | 17.7 | 18.7 | 18.8 | 18.9 | 18.4 | 18.7 | 19.6 | 13.4 | 12.7 | 14.4 |
| 16 to 20 hours | 10.8 | 11.0 | 10.7 | 10.9 | 11.0 | 11.6 | 11.7 | 10.1 | 10.6 | 11.0 | 8.1 | 7.7 | 8.7 |
| Over 20 hours | 15.5 | 16.6 | 13.6 | 17.3 | 15.8 | 16.4 | 15.5 | 15.4 | 13.9 | 12.7 | 20.3 | 21.0 | 19.3 |
| Talking with teachers outside of class | | | | | | | | | | | | | |
| None | 9.9 | 10.2 | 9.5 | 11.1 | 9.0 | 8.7 | 9.0 | 9.4 | 10.2 | 6.8 | 9.7 | 10.3 | 8.7 |
| Less than one hour | 42.5 | 41.8 | 43.6 | 43.3 | 39.8 | 38.3 | 41.4 | 40.7 | 45.1 | 38.1 | 34.9 | 37.0 | 32.0 |
| 1 to 2 hours | 31.0 | 30.5 | 31.7 | 29.4 | 32.0 | 32.9 | 31.4 | 31.3 | 30.6 | 35.6 | 28.7 | 27.5 | 30.4 |
| 3 to 5 hours | 11.6 | 11.9 | 11.0 | 11.0 | 13.1 | 13.8 | 12.5 | 12.6 | 10.3 | 13.8 | 15.5 | 14.6 | 16.7 |
| 6 to 10 hours | 3.2 | 3.4 | 2.8 | 3.2 | 3.8 | 3.9 | 3.6 | 3.7 | 2.5 | 3.8 | 6.6 | 6.2 | 7.1 |
| 11 to 15 hours | 1.0 | 1.2 | 0.8 | 1.1 | 1.3 | 1.4 | 1.2 | 1.2 | 0.7 | 1.1 | 2.3 | 2.1 | 2.5 |
| 16 to 20 hours | 0.4 | 0.5 | 0.3 | 0.4 | 0.5 | 0.5 | 0.5 | 0.5 | 0.3 | 0.4 | 1.0 | 1.0 | 1.1 |
| Over 20 hours | 0.4 | 0.5 | 0.3 | 0.4 | 0.6 | 0.6 | 0.5 | 0.6 | 0.3 | 0.4 | 1.4 | 1.3 | 1.6 |
| Exercise or sports | | | | | | | | | | | | | |
| None | 5.0 | 5.6 | 4.1 | 5.8 | 5.3 | 5.2 | 4.8 | 5.7 | 4.3 | 3.3 | 10.8 | 11.3 | 10.0 |
| Less than one hour | 8.7 | 9.0 | 8.2 | 9.0 | 8.9 | 9.2 | 7.8 | 9.2 | 8.5 | 7.3 | 10.4 | 10.0 | 11.1 |
| 1 to 2 hours | 14.7 | 14.5 | 15.0 | 15.0 | 13.8 | 14.0 | 13.3 | 13.8 | 15.3 | 13.9 | 16.3 | 16.1 | 16.7 |
| 3 to 5 hours | 18.4 | 17.7 | 19.6 | 18.0 | 17.4 | 17.6 | 17.0 | 17.3 | 19.4 | 20.4 | 18.8 | 19.4 | 18.0 |
| 6 to 10 hours | 18.7 | 17.6 | 20.4 | 18.0 | 17.0 | 17.5 | 18.0 | 16.0 | 20.3 | 21.0 | 14.4 | 14.5 | 14.2 |
| 11 to 15 hours | 14.3 | 13.9 | 14.9 | 13.4 | 14.6 | 14.8 | 15.3 | 14.2 | 14.7 | 15.5 | 9.1 | 8.5 | 9.9 |
| 16 to 20 hours | 8.8 | 9.0 | 8.4 | 8.7 | 9.5 | 9.0 | 10.2 | 9.6 | 8.3 | 8.9 | 6.1 | 5.9 | 6.4 |
| Over 20 hours | 11.4 | 12.7 | 9.3 | 12.1 | 13.5 | 12.7 | 13.7 | 14.2 | 9.3 | 9.6 | 14.1 | 14.3 | 13.8 |
| Partying | | | | | | | | | | | | | |
| None | 30.3 | 30.6 | 29.9 | 29.3 | 32.2 | 28.7 | 25.9 | 39.0 | 30.4 | 28.3 | 19.7 | 19.5 | 20.1 |
| Less than one hour | 15.6 | 15.1 | 16.4 | 15.0 | 15.2 | 15.2 | 14.3 | 15.7 | 16.5 | 16.0 | 12.6 | 11.9 | 13.5 |
| 1 to 2 hours | 17.3 | 16.8 | 18.1 | 17.2 | 16.3 | 16.6 | 18.0 | 15.1 | 17.9 | 18.5 | 19.2 | 19.2 | 19.2 |
| 3 to 5 hours | 18.5 | 18.3 | 18.7 | 18.6 | 17.9 | 19.3 | 20.8 | 15.1 | 18.3 | 20.1 | 24.3 | 24.5 | 24.1 |
| 6 to 10 hours | 10.5 | 10.7 | 10.2 | 11.0 | 10.2 | 11.3 | 12.2 | 8.2 | 10.1 | 10.6 | 11.0 | 10.8 | 11.2 |
| 11 to 15 hours | 4.1 | 4.4 | 3.8 | 4.5 | 4.1 | 4.5 | 4.8 | 3.4 | 3.8 | 3.7 | 5.1 | 5.5 | 4.5 |
| 16 to 20 hours | 1.8 | 1.9 | 1.5 | 2.0 | 1.9 | 2.0 | 2.1 | 1.6 | 1.5 | 1.4 | 3.7 | 4.1 | 3.1 |
| Over 20 hours | 1.9 | 2.3 | 1.4 | 2.4 | 2.1 | 2.4 | 1.9 | 1.9 | 1.4 | 1.5 | 4.4 | 4.5 | 4.3 |

| | All Bacc | | alaureate itutions | | | 1-year Coll | eges | | Unive | ersities | | ck College Universiti | |
|---|--------------|-------------|-----------------------|-------------|-------------|-------------|-------------|-------------|-------------|-------------|-------------|--------------------------|-------------|
| | Institutions | 4-yr Coll | Universities | Public | Private | Nonsec | Catholic | Oth Relig | Public | Private | All HBCU | Public | Private |
| DURING YOUR LAST YEAR IN HIGH SCHOOL, HOW MUCH TIME DID YOU SPEND DURING A TYPICAL WEEK DOING THE FOLLOWING ACTIVITIES? | | | | | | | | | | | | | |
| Working (for pay) | 27.2 | 25.0 | 40.6 | 22.0 | 27.5 | 40.0 | 22.2 | 27.4 | 20.0 | 47.4 | 27.0 | 25.2 | 44.4 |
| None Less than one hour | 37.2 3.3 | 35.0 3.2 | 40.6 3.5 | 33.0 3.1 | 37.5 3.4 | 40.0 3.4 | 33.2 3.0 | 37.1 3.5 | 38.8 3.3 | 47.4 4.1 | 37.8 2.6 | 35.3 2.6 | 41.4 2.6 |
| 1 to 2 hours | 4.7 | 4.5 | 3.5 4.9 | 4.1 | 5.4 5.0 | 5.4 5.2 | 3.0 4.5 | 5.0 | 4.5 | 6.3 | 3.7 | 3.8 | 3.6 |
| 3 to 5 hours | 8.2 | 8.1 | 8.3 | 7.7 | 8.6 | 8.3 | 4.5 8.6 | 9.0 | 8.1 | 9.2 | 7.2 | 7.4 | 6.9 |
| 6 to 10 hours | 12.5 | 12.6 | 12.4 | 12.7 | 12.5 | 11.5 | 14.2 | 12.7 | 12.6 | 11.3 | 12.4 | 13.0 | 11.6 |
| 11 to 15 hours | 12.1 | 12.3 | 11.9 | 12.7 | 11.5 | 10.8 | 13.1 | 11.5 | 12.6 | 9.2 | 8.1 | 8.3 | 7.8 |
| 16 to 20 hours | 11.1 | 11.9 | 9.9 | 13.0 | 10.4 | 10.0 | 12.0 | 10.0 | 10.8 | 6.7 | 10.0 | 10.1 | 9.8 |
| Over 20 hours | 10.9 | 12.5 | 8.5 | 13.5 | 11.1 | 10.9 | 11.5 | 11.1 | 9.3 | 5.7 | 18.2 | 19.5 | 16.3 |
| Volunteer work | | 12.0 | | | | | | | 5.5 | | | | |
| None | 26.6 | 28.7 | 23.4 | 30.7 | 26.0 | 28.0 | 23.3 | 25.3 | 24.9 | 17.6 | 26.9 | 30.6 | 21.6 |
| Less than one hour | 22.3 | 22.0 | 22.7 | 22.5 | 21.3 | 21.2 | 21.2 | 21.4 | 23.3 | 20.7 | 15.6 | 16.1 | 14.9 |
| 1 to 2 hours | 24.9 | 23.6 | 26.9 | 22.6 | 25.0 | 24.1 | 25.5 | 25.6 | 26.2 | 29.6 | 21.8 | 20.6 | 23.4 |
| 3 to 5 hours | 14.9 | 14.0 | 16.2 | 13.3 | 15.0 | 14.4 | 16.3 | 15.0 | 15.4 | 19.4 | 16.6 | 15.6 | 18.1 |
| 6 to 10 hours | 6.0 | 5.9 | 6.1 | 5.5 | 6.5 | 6.4 | 6.9 | 6.4 | 5.7 | 7.4 | 8.4 | 7.4 | 9.9 |
| 11 to 15 hours | 2.2 | 2.3 | 2.1 | 2.1 | 2.5 | 2.3 | 2.8 | 2.6 | 2.0 | 2.6 | 4.1 | 3.8 | 4.6 |
| 16 to 20 hours | 1.1 | 1.2 | 1.0 | 1.2 | 1.3 | 1.3 | 1.4 | 1.2 | 0.9 | 1.1 | 2.1 | 1.7 | 2.6 |
| Over 20 hours | 2.0 | 2.3 | 1.6 | 2.1 | 2.5 | 2.3 | 2.6 | 2.5 | 1.6 | 1.7 | 4.4 | 4.1 | 4.7 |
| Student clubs/groups | | | | | | | | | | | | | |
| None | 27.7 | 31.0 | 22.4 | 33.5 | 27.8 | 28.5 | 25.3 | 28.3 | 24.8 | 13.7 | 27.9 | 31.6 | 22.6 |
| Less than one hour | 14.7 | 14.4 | 15.2 | 14.8 | 13.9 | 13.3 | 14.4 | 14.4 | 16.0 | 12.2 | 10.2 | 10.1 | 10.4 |
| 1 to 2 hours | 24.7 | 23.4 | 26.7 | 22.5 | 24.6 | 24.4 | 25.8 | 24.2 | 26.4 | 27.7 | 22.2 | 22.2 | 22.2 |
| 3 to 5 hours | 17.4 | 16.2 | 19.5 | 15.0 | 17.7 | 17.8 | 18.7 | 17.2 | 18.1 | 24.7 | 18.4 | 16.6 | 21.0 |
| 6 to 10 hours | 8.0 | 7.5 | 8.8 | 7.0 | 8.1 | 8.2 | 8.3 | 8.0 | 8.0 | 11.6 | 9.6 | 8.4 | 11.2 |
| 11 to 15 hours | 3.5 | 3.4 | 3.6 | 3.1 | 3.8 | 3.7 | 3.7 | 3.9 | 3.3 | 4.8 | 4.9 | 4.4 | 5.6 |
| 16 to 20 hours | 1.7 | 1.7 | 1.7 | 1.7 | 1.7 | 1.8 | 1.6 | 1.6 | 1.5 | 2.2 | 2.6 | 2.6 | 2.5 |
| Over 20 hours | 2.4 | 2.4 | 2.2 | 2.6 | 2.3 | 2.3 | 2.2 | 2.4 | 2.0 | 2.9 | 4.2 | 4.0 | 4.5 |
| Watching TV | | | | | | | | | | | | | |
| None | 6.9 | 6.7 | 7.3 | 6.2 | 7.4 | 8.4 | 5.6 | 7.3 | 7.0 | 8.2 | 6.0 | 5.8 | 6.2 |
| Less than one hour | 15.4 | 15.4 | 15.4 | 15.8 | 14.9 | 14.8 | 14.6 | 15.1 | 15.6 | 14.4 | 14.4 | 14.3 | 14.5 |
| 1 to 2 hours | 24.6 | 24.3 | 25.1 | 24.7 | 23.9 | 24.0 | 24.5 | 23.5 | 25.4 | 23.7 | 20.2 | 20.4 | 20.0 |
| 3 to 5 hours | 27.0 | 26.5 | 27.7 | 26.5 | 26.5 | 26.2 | 27.2 | 26.6 | 27.6 | 28.2 | 22.3 | 21.7 | 23.2 |
| 6 to 10 hours | 15.3 | 15.4 | 15.1 | 15.2 | 15.6 | 15.2 | 16.4 | 15.7 | 14.9 | 15.9 | 15.4 | 15.7 | 15.0 |
| 11 to 15 hours | 5.6 | 5.9 | 5.2 | 5.9 | 5.9 | 5.8 | 6.2 | 5.9 | 5.1 | 5.3 | 8.7 | 8.5 | 8.9 |
| 16 to 20 hours | 2.2 | 2.4 | 2.0 | 2.3 | 2.5 | 2.5 | 2.5 | 2.6 | 1.9 | 2.1 | 4.4 | 4.5 | 4.1 |
| Over 20 hours | 2.9 | 3.3 | 2.4 | 3.4 | 3.2 | 3.1 | 3.0 | 3.4 | 2.4 | 2.3 | 8.7 | 9.1 | 8.1 |

| | All Bacc | | alaureate titutions | | | 4-year Coll | eges | | Unive | ersities | | ck College Universit | |
|---|--------------|-----------|------------------------|--------|------------|-------------|----------|------------|--------|----------|----------|-------------------------|--------------|
| | Institutions | 4-yr Coll | Universities | Public | Private | Nonsec | Catholic | Oth Relig | Public | Private | All HBCU | Public | Private |
| DURING YOUR LAST YEAR IN HIGH SCHOOL, HOW MUCH TIME DID YOU SPEND DURING A TYPICAL WEEK DOING THE FOLLOWING ACTIVITIES? | | | | | | | | <u> </u> | | | | | |
| Household/childcare duties | | | | | | | | | | | | | |
| None | 19.3 | 19.4 | 19.2 | 18.8 | 20.1 | 22.7 | 17.3 | 18.9 | 19.0 | 20.2 | 17.9 | 18.6 | 16.8 |
| Less than one hour | 20.8 | 19.5 | 22.9 | 19.4 | 19.7 | 20.3 | 19.1 | 19.3 | 22.9 | 22.9 | 15.4 | 15.2 | 15.6 |
| 1 to 2 hours | 30.1 | 29.3 | 31.3 | 29.5 | 29.2 | 28.5 | 30.1 | 29.5 | 31.3 | 31.3 | 25.0 | 24.5 | 25.7 |
| 3 to 5 hours | 18.5 | 19.1 | 17.7 | 19.2 | 18.9 | 17.9 | 20.2 | 19.5 | 17.7 | 17.5 | 19.3 | 18.4 | 20.6 |
| 6 to 10 hours | 6.4 | 7.1 | 5.4 | 7.2 | 6.8 | 6.0 | 7.6 | 7.4 | 5.5 | 5.1 | 9.9 | 9.9 | 9.9 |
| 11 to 15 hours | 2.3 | 2.7 | 1.8 | 2.9 | 2.4 | 2.3 | 2.7 | 2.5 | 1.8 | 1.6 | 4.6 | 4.8 | 4.2 |
| 16 to 20 hours | 0.9 | 1.1 | 0.7 | 1.1 | 1.1 | 1.0 | 1.1 | 1.2 | 0.7 | 0.6 | 2.1 | 2.0 | 2.2 |
| Over 20 hours | 1.5 | 1.8 | 1.0 | 1.9 | 1.6 | 1.5 | 1.9 | 1.8 | 1.0 | 0.8 | 6.0 | 6.6 | 5.1 |
| Reading for pleasure | | | | | | | | | | | | | |
| None | 25.7 | 27.2 | 23.3 | 28.4 | 25.6 | 24.4 | 26.4 | 26.4 | 24.5 | 18.7 | 28.3 | 31.7 | 23.3 |
| Less than one hour | 23.4 | 22.4 | 25.1 | 22.5 | 22.1 | 21.8 | 24.0 | 21.6 | 25.3 | 24.2 | 22.3 | 22.1 | 22.7 |
| 1 to 2 hours | 23.1 | 22.2 | 24.5 | 21.8 | 22.7 | 23.4 | 22.8 | 21.9 | 24.0 | 26.6 | 22.5 | 20.8 | 24.8 |
| 3 to 5 hours | 15.6 | 15.3 | 16.1 | 14.8 | 16.0 | 16.6 | 14.9 | 16.0 | 15.5 | 18.4 | 13.1 | 12.0 | 14.8 |
| 6 to 10 hours | 7.1 | 7.2 | 6.8 | 7.0 | 7.6 | 7.8 | 6.7 | 7.8 | 6.6 | 7.6 | 6.4 | 6.0 | 7.0 |
| 11 to 15 hours | 2.7 | 3.0 | 2.3 | 3.0 | 3.1 | 3.2 | 2.8 | 3.2 | 2.2 | 2.5 | 3.4 | 3.4 | 3.5 |
| 16 to 20 hours | 1.1 | 1.2 | 0.9 | 1.2 | 1.3 | 1.3 | 1.2 | 1.4 | 0.9 | 0.9 | 1.2 | 1.1 | 1.4 |
| Over 20 hours | 1.3 | 1.5 | 1.0 | 1.4 | 1.5 | 1.6 | 1.2 | 1.6 | 1.0 | 1.2 | 2.7 | 2.8 | 2.6 |
| Playing video/computer games | | | | | | | | | | | | | |
| None | 41.0 | 40.7 | 41.5 | 40.5 | 40.9 | 40.3 | 43.7 | 40.0 | 40.8 | 44.0 | 40.7 | 39.2 | 42.8 |
| Less than one hour | 19.8 | 20.1 | 19.4 | 20.4 | 19.7 | 19.1 | 20.1 | 20.2 | 19.5 | 19.2 | 18.6 | 18.3 | 19.0 |
| 1 to 2 hours | 15.2 | 15.2 | 15.1 | 15.3 | 15.7 | 15.1 | 14.7 | 15.4 | 15.2 | 14.8 | 16.2 | 17.4 | 14.5 |
| 3 to 5 hours | 11.7 | 11.5 | 12.1 | 11.3 | 11.7 | 12.0 | 10.5 | 12.0 | 12.3 | 11.2 | 11.3 | 11.1 | 11.6 |
| 6 to 10 hours | 6.3 | 6.3 | 6.4 | 6.4 | 6.2 | 6.5 | 5.9 | 6.1 | 6.5 | 5.9 | 5.8 | 6.3 | 5.1 |
| 11 to 15 hours | 2.8 | 2.9 | 2.7 | 2.8 | 3.0 | 3.4 | 2.5 | 3.0 | 2.7 | 2.5 | 3.4 | 3.2 | 3.7 |
| 16 to 20 hours | 1.3 | 1.3 | 1.2 | 1.3 | 1.3 | 1.5 | 1.0 | 1.3 | 1.2 | 1.0 | 1.3 | 1.5 | 1.1 |
| Over 20 hours | 1.9 | 2.0 | 1.7 | 2.1 | 1.9 | 2.0 | 1.5 | 1.9 | 1.8 | 1.4 | 2.6 | 2.9 | 2.2 |
| Online social networks (MySpace, Facebook, etc.) | 1.5 | 2.0 | 1.7 | 2.1 | 1.5 | 2.0 | 1.5 | 1.5 | 1.0 | 17 | 2.0 | 2.5 | 2.2 |
| None | 8.1 | 8.4 | 7.7 | 9.2 | 7.4 | 7.0 | 7.7 | 7.6 | 8.2 | 6.0 | 8.2 | 9.1 | 6.8 |
| Less than one hour | 18.4 | 18.0 | 19.1 | 19.4 | 16.2 | 16.1 | 16.8 | 15.9 | 20.0 | 16.0 | 15.5 | 16.6 | 14.0 |
| 1 to 2 hours | 27.3 | 26.4 | 28.8 | 26.4 | 26.3 | 26.7 | 26.4 | 25.9 | 29.0 | 28.3 | 21.6 | 21.4 | 22.0 |
| 3 to 5 hours | 24.4 | 24.0 | 25.1 | 23.0 | 25.2 | 25.2 | 25.1 | 25.2 | 24.5 | 27.5 | 20.6 | 20.3 | 21.2 |
| 6 to 10 hours | 11.6 | 11.9 | 11.0 | 11.2 | 12.9 | 13.0 | 12.2 | 13.1 | 10.6 | 12.8 | 12.9 | 12.0 | 14.2 |
| 11 to 15 hours | 4.7 | 5.1 | 4.1 | 4.7 | 5.6 | 5.5 | 5.7 | 5.7 | 3.9 | 4.7 | 6.9 | 6.7 | 7.3 |
| 16 to 20 hours | 2.2 | 2.5 | 1.8 | 2.3 | 2.6 | 2.7 | 2.4 | 2.7 | 1.8 | 2.1 | 4.2 | 3.9 | 4.6 |
| Over 20 hours | 3.1 | 3.7 | 2.2 | 3.7 | 3.8 | 3.8 | 3.7 | 3.9 | 2.1 | 2.5 | 10.1 | 10.2 | 10.0 |
| The following reasons were "very important" in | 5.1 | 5.7 | ۷.۲ | 5.7 | 5.0 | 3.0 | 5.7 | 5.5 | 2.1 | 2.5 | 10.1 | 10.2 | 10.0 |
| deciding to go to this particular college: | | | | | | | | | | | | | |
| My parents wanted me to come here | 18.8 | 20.0 | 17.0 | 20.4 | 19.5 | 17.2 | 22.0 | 20.6 | 16.8 | 17.5 | 27.9 | 28.8 | 26.5 |
| My relatives wanted me to come here | 7.3 | 8.0 | 6.0 | 8.4 | 7.5 | 6.4 | 8.4 | 8.3 | 5.9 | 6.4 | 18.2 | 20.0 | 26.5 15.4 |
| My teacher advised me | 7.3 | 8.8 | 6.2 | 9.0 | 7.5 8.5 | 9.2 | 8.7 | 6.5 7.6 | 6.1 | 6.8 | 13.2 | 14.3 | 11.5 |
| This college has a very good academic reputation | 63.6 | 60.3 | 68.9 | 56.0 | 66.1 | 67.6 | 69.6 | 63.0 | 65.8 | 80.3 | 58.1 | 47.7 | 73.0 |
| This college has a good reputation for its social | 0.60 | 00.5 | 00.9 | 0.00 | 00.1 | 07.0 | 03.0 | 05.0 | 03.0 | 00.5 | 30.1 | 4/./ | 75.0 |
| activities | 39.3 | 37.0 | 43.0 | 35.8 | 38.5 | 36.7 | 41.2 | 39.2 | 43.6 | 40.6 | 45.8 | 44.1 | 48.2 |
| I was offered financial assistance | 44.7 | 48.9 | 38.0 | 39.5 | 61.2 | 55.3 | 65.2 | 65.4 | 35.2 | 48.6 | 53.7 | 55.9 | 50.4 |
| ו was unered illiancial assistance | 44./ | 40.3 | J0.0 | 22.3 | 01.2 | د.دد ا | 03.2 | 03.4 | 33.2 | 40.0 | ا.در | الا.در | 50.4 |

| | All Bacc | | alaureate iitutions | | 4 | 1-year Coll | eges | | Unive | ersities | | ck College Universiti | |
|---|--------------|-----------|------------------------|--------|---------|-------------|------------|-----------|--------|----------|----------|--------------------------|---------|
| | Institutions | 4-yr Coll | Universities | Public | Private | Nonsec | Catholic | Oth Relig | Public | Private | All HBCU | Public | Private |
| The following reasons were "very important" in deciding to go to this particular college: | | | | | | | | | | | | | |
| The cost of attending this college | 41.6 | 43.7 | 38.3 | 52.1 | 32.7 | 30.4 | 38.3 | 32.3 | 41.2 | 27.3 | 47.2 | 56.3 | 34.0 |
| High school counselor advised me | 10.3 | 11.4 | 8.6 | 11.9 | 10.8 | 11.2 | 13.0 | 9.2 | 8.1 | 10.2 | 16.6 | 17.6 | 15.2 |
| Private college counselor advised me | 3.6 | 4.2 | 2.7 | 3.2 | 5.6 | 5.3 | 5.7 | 5.8 | 2.2 | 4.7 | 7.1 | 6.8 | 7.5 |
| I wanted to live near home | 20.1 | 23.4 | 14.9 | 26.5 | 19.3 | 16.2 | 26.0 | 19.3 | 15.9 | 11.1 | 21.3 | 23.9 | 17.3 |
| Not offered aid by first choice | 8.9 | 9.0 | 8.6 | 9.0 | 9.1 | 8.1 | 11.3 | 9.0 | 8.9 | 7.6 | 15.0 | 16.4 | 12.9 |
| Could not afford first choice | 12.2 | 12.6 | 11.6 | 14.8 | 9.7 | 9.1 | 11.9 | 9.4 | 12.8 | 7.4 | 18.2 | 21.6 | 13.3 |
| This college's graduates gain admission to top | | | | | | | | | | | | | |
| _ graduate/professional schools | 34.6 | 30.9 | 40.6 | 26.6 | 36.4 | 37.7 | 40.8 | 33.0 | 37.3 | 52.5 | 41.8 | 30.7 | 57.7 |
| This college's graduates get good jobs | 56.5 | 53.8 | 60.8 | 50.0 | 58.7 | 60.3 | 65.0 | 54.1 | 58.4 | 69.5 | 59.1 | 51.5 | 70.0 |
| I was attracted by the religious affiliation/orientation | | | | | | | | | | | | | |
| of the college | 7.8 | 9.6 | 5.0 | 4.5 | 16.4 | 4.9 | 17.6 | 27.5 | 2.6 | 13.7 | 15.7 | 13.3 | 19.3 |
| I wanted to go to a school about the size of this | | | | | | | | | | | | | |
| college | 39.8 | 43.5 | 34.0 | 37.2 | 51.9 | 49.5 | 52.4 | 54.2 | 31.2 | 44.3 | 38.2 | 35.9 | 41.5 |
| Rankings in national magazines | 18.5 | 13.8 | 25.9 | 11.2 | 17.3 | 20.2 | 17.3 | 14.4 | 23.6 | 34.3 | 20.4 | 12.7 | 31.6 |
| Information from a website | 19.2 | 19.1 | 19.4 | 17.4 | 21.2 | 24.4 | 19.5 | 18.6 | 17.9 | 24.9 | 28.0 | 25.2 | 32.0 |
| I was admitted through an Early Action or Early | | | | | | | | | | | | | |
| Decision program | 12.9 | 12.4 | 13.8 | 9.9 | 15.7 | 17.8 | 16.2 | 13.2 | 10.9 | 24.2 | 12.8 | 10.9 | 15.5 |
| The athletic department recruited me | 8.9 | 12.0 | 3.8 | 8.2 | 17.1 | 15.3 | 14.7 | 20.1 | 3.3 | 5.8 | 11.1 | 12.8 | 8.5 |
| A visit to the campus | 41.4 | 42.8 | 39.1 | 37.3 | 50.0 | 51.7 | 47.5 | 49.5 | 36.6 | 48.5 | 40.6 | 40.5 | 40.9 |
| Ability to take online courses | 2.7 | 3.0 | 2.0 | 3.4 | 2.6 | 2.1 | 3.0 | 2.9 | 2.1 | 1.7 | 6.9 | 8.2 | 4.9 |
| Your probable field of study: | | | | | | | | | | | | | |
| Arts and Humanities | | | | | | | | | | | | | |
| Art, fine and applied | 3.2 | 4.2 | 1.6 | 2.6 | 6.4 | 12.6 | 1.6 | 2.2 | 1.8 | 1.1 | 1.1 | 1.3 | 0.7 |
| English (language and literature) | 1.9 | 2.0 | 1.8 | 1.8 | 2.3 | 2.5 | 1.9 | 2.3 | 1.7 | 2.2 | 1.3 | 0.7 | 2.0 |
| History | 1.5 | 1.6 | 1.2 | 1.5 | 1.7 | 1.6 | 1.6 | 1.9 | 1.1 | 1.6 | 0.4 | 0.3 | 0.5 |
| Journalism | 1.5 | 1.4 | 1.7 | 1.4 | 1.2 | 1.1 | 1.5 | 1.2 | 1.6 | 1.9 | 1.8 | 2.1 | 1.5 |
| Language and Literature (except English) | 0.7 | 0.6 | 0.8 | 0.5 | 0.7 | 0.7 | 0.4 | 0.8 | 0.7 | 1.0 | 0.1 | 0.1 | 0.1 |
| Music | 1.5 | 1.8 | 1.1 | 1.8 | 1.7 | 1.0 | 0.6 | 2.9 | 1.2 | 1.1 | 1.7 | 1.9 | 1.3 |
| Philosophy | 0.3 | 0.3 | 0.3 | 0.2 | 0.4 | 0.5 | 0.3 | 0.4 | 0.3 | 0.5 | 0.2 | 0.1 | 0.3 |
| Speech | 0.1 | 0.1 | 0.1 | 0.1 | 0.1 | 0.0 | 0.1 | 0.1 | 0.1 | 0.1 | 0.1 | 0.1 | 0.1 |
| Theater or Drama | 1.1 | 1.4 | 0.8 | 1.4 | 1.3 | 1.5 | 0.4 | 1.5 | 0.7 | 1.0 | 0.8 | 0.5 | 1.2 |
| Theology or Religion | 0.2 | 0.3 | 0.1 | 0.0 | 0.6 | 0.1 | 0.3 | 1.3 | 0.0 | 0.2 | 0.0 | 0.0 | 0.1 |
| Other Arts and Humanities | 1.3 | 1.5 | 1.1 | 1.3 | 1.6 | 2.5 | 0.6 | 1.2 | 1.1 | 1.1 | 0.8 | 0.8 | 0.7 |
| Biological Science | | | | | | | | | | | | | |
| Biology (general) | 5.6 | 4.7 | 6.9 | 4.1 | 5.4 | 4.6 | 7.5 | 5.3 | 6.7 | 7.8 | 10.2 | 7.3 | 14.4 |
| Biochemistry or Biophysics | 1.4 | 0.9 | 2.2 | 0.7 | 1.1 | 1.2 | 7.5 1.1 | 1.1 | 2.2 | 2.1 | 0.8 | 0.5 | 1.3 |
| Botany | 0.0 | 0.9 | 0.1 | 0.7 | 0.0 | 0.0 | 0.0 | 0.0 | 0.1 | 0.0 | 0.0 | 0.0 | 0.0 |
| Environmental Science | 0.0 | 0.0 | 0.1 | 0.0 | 1.1 | 1.4 | 0.4 | 1.1 | 0.1 | 0.0 | 0.0 | 0.0 | 0.0 |
| Marine (Life) Science | 0.8 | 0.5 | 0.8 | 0.7 | 0.4 | 0.5 | 0.4 | 0.5 | 0.8 | 0.7 | 0.2 | 0.0 | 0.1 |
| Microbiology or Bacteriology | 0.4 | 0.2 | 0.5 | 0.0 | 0.4 | 0.3 | 0.2 | 0.5 | 0.5 | 0.2 | 0.1 | 0.0 | 0.1 |
| Zoology | 0.3 | 0.2 | 0.5 | 0.2 | 0.1 | 0.2 | 0.1 | 0.1 | 0.5 | 0.3 | 0.2 | 0.2 | 0.2 |
| Other Biological Science | 0.4 | 0.4 | 1.2 | 0.4 | 0.4 | 0.6 | 0.2 | 0.4 | 1.2 | 1.0 | 0.1 | 0.1 | 0.1 |
| other biological science | 0.0 | 0.5 | 1,4 | 0.5 | 0.0 | 0.7 | 0.0 | 0.4 | 1.2 | 1.0 | 0.5 | 0.5 | 0.5 |

| | All Bacc | | alaureate itutions | | | 4-year Coll | eges | | Unive | ersities | | ck Colleg Universit | |
|---|--------------|------------|-----------------------|------------|------------|-------------|------------|------------|------------|------------|------------|------------------------|------------|
| | Institutions | 4-yr Coll | Universities | Public | Private | Nonsec | Catholic | Oth Relig | Public | Private | All HBCU | Public | Private |
| Your probable field of study (continued): | | | | | | | | | | | | | |
| Business | | | | | | | | | | | | | |
| Accounting | 2.3 | 2.3 | 2.2 | 2.3 | 2.4 | 1.9 | 3.5 | 2.3 | 2.3 | 1.9 | 3.0 | 3.5 | 2.3 |
| Business Administration (general) | 3.0 | 3.1 | 2.9 | 3.0 | 3.3 | 3.4 | 2.9 | 3.3 | 2.9 | 2.7 | 3.0 | 3.4 | 2.4 |
| Finance | 1.4 | 1.0 | 2.1 | 0.8 | 1.1 | 1.2 | 1.8 | 0.7 | 1.7 | 3.5 | 1.0 | 0.6 | 1.4 |
| International Business | 1.2 | 1.2 | 1.4 | 0.9 | 1.5 | 1.7 | 1.6 | 1.1 | 1.1 | 2.3 | 0.5 | 0.3 | 0.9 |
| Marketing | 2.4 | 2.3 | 2.5 | 2.3 | 2.4 | 2.3 | 3.8 | 1.7 | 2.5 | 2.5 | 2.6 | 2.4 | 2.8 |
| Management | 3.2 | 3.5 | 2.8 0.0 | 3.5 | 3.7 0.0 | 3.8 0.0 | 3.8 | 3.4 0.0 | 2.9 0.0 | 2.4 0.0 | 4.1 0.0 | 3.9 0.0 | 4.4 0.0 |
| Secretarial Studies Other Business | 0.0 0.8 | 0.0 0.7 | 1.0 | 0.0 0.5 | 1.0 | 1.3 | 0.0 0.7 | 0.0 | 1.0 | 1.1 | 0.0 | 0.0 | 0.0 |
| | 0.6 | 0.7 | 1.0 | 0.5 | 1.0 | 1.5 | 0.7 | 0.9 | 1.0 | 1.1 | 0.7 | 0.0 | 0.5 |
| Education | 0.1 | 0.1 | 0.1 | 0.1 | 0.1 | 0.1 | 0.0 | 0.1 | 0.1 | 0.1 | 0.2 | 0.2 | 0.2 |
| Business Education Elementary Education | 0.1 3.6 | 0.1 4.9 | 0.1 1.5 | 0.1 5.6 | 0.1 4.1 | 0.1 2.4 | 0.0 4.3 | 0.1 5.7 | 0.1 | 0.1 1.0 | 0.2 4.3 | 0.2 5.6 | 0.2 2.4 |
| Music or Art Education | 0.6 | 0.9 | 0.3 | 0.9 | 0.8 | 0.5 | 0.3 | 1.3 | 0.4 | 0.2 | 0.8 | 1.2 | 0.3 |
| Physical Education or Recreation | 0.8 | 1.2 | 0.3 | 1.3 | 1.0 | 0.5 | 0.5 | 1.6 | 0.4 | 0.2 | 1.9 | 2.5 | 0.5 |
| Secondary Education | 2.2 | 2.8 | 1.2 | 3.1 | 2.5 | 1.5 | 2.9 | 3.3 | 1.3 | 0.8 | 2.3 | 3.1 | 1.1 |
| Special Education | 0.5 | 0.7 | 0.3 | 0.9 | 0.6 | 0.3 | 0.9 | 0.7 | 0.3 | 0.2 | 0.4 | 0.5 | 0.2 |
| Other Education | 0.3 | 0.4 | 0.2 | 0.5 | 0.3 | 0.2 | 0.2 | 0.4 | 0.2 | 0.2 | 0.3 | 0.4 | 0.2 |
| Engineering | | | | | | | | | | | | | |
| Aeronautical or Astronautical Engineering | 0.9 | 0.7 | 1.2 | 1.0 | 0.2 | 0.3 | 0.1 | 0.1 | 1.4 | 0.5 | 0.2 | 0.1 | 0.4 |
| Civil Engineering | 1.3 | 0.9 | 1.9 | 1.2 | 0.5 | 0.4 | 0.8 | 0.6 | 2.0 | 1.4 | 0.8 | 0.9 | 0.7 |
| Chemical Engineering | 1.0 | 0.3 | 1.9 | 0.4 | 0.3 | 0.3 | 0.3 | 0.2 | 1.9 | 1.8 | 0.2 | 0.1 | 0.4 |
| Computer Engineering | 1.1 | 0.8 | 1.6 | 1.1 | 0.5 | 0.6 | 0.5 | 0.5 | 1.8 | 1.0 | 1.6 | 1.7 | 1.5 |
| Electrical or Electronic Engineering | 1.0 | 0.7 | 1.6 | 0.9 | 0.4 | 0.5 | 0.4 | 0.3 | 1.8 | 1.1 | 1.1 | 1.5 | 0.4 |
| Industrial Engineering | 0.2 | 0.1 | 0.4 | 0.1 | 0.1 | 0.1 | 0.0 | 0.0 | 0.5 | 0.2 | 0.5 | 0.8 | 0.0 |
| Mechanical Engineering | 2.4 | 1.6 | 3.7 | 2.1 | 1.1 | 1.5 | 0.9 | 0.7 | 3.9 | 2.8 | 1.1 | 1.3 | 1.0 |
| Other Engineering | 1.8 | 1.0 | 3.1 | 1.4 | 0.6 | 0.8 | 0.4 | 0.5 | 3.0 | 3.4 | 0.8 | 0.8 | 0.7 |
| Physical Science | | | | | | | | | | | | | |
| Astronomy | 0.1 | 0.1 | 0.1 | 0.1 | 0.1 | 0.1 | 0.0 | 0.1 | 0.1 | 0.1 | 0.0 | 0.0 | 0.0 |
| Atmospheric Science (incl. Meteorology) | 0.1 | 0.1 | 0.2 | 0.1 | 0.1 | 0.0 | 0.0 | 0.1 | 0.3 | 0.1 | 0.0 | 0.0 | 0.0 |
| Chemistry | 1.2 | 1.2 | 1.3 | 1.1 | 1.2 | 1.1 | 1.4 | 1.3 | 1.2 | 1.8 | 2.0 | 1.0 | 3.5 |
| Earth Science | 0.2 | 0.2 | 0.2 | 0.2 | 0.2 | 0.2 | 0.0 | 0.1 | 0.2 | 0.1 | 0.0 | 0.0 | 0.0 |
| Marine Science (incl. Oceanography) | 0.1 | 0.2 | 0.1 | 0.2 | 0.1 | 0.2 | 0.0 | 0.1 | 0.1 | 0.1 | 0.0 | 0.0 | 0.0 |
| Mathematics | 0.9 | 0.8 | 1.0 | 0.7 0.5 | 0.9 | 1.0 | 0.8 | 0.8 | 0.9 | 1.3 | 0.4 | 0.2 | 0.8 |
| Physics Other Physical Science | 0.6 0.2 | 0.5 0.2 | 0.7 0.2 | 0.5 | 0.6 0.2 | 0.7 0.2 | 0.3 0.2 | 0.6 0.3 | 0.6 0.3 | 1.0 0.2 | 0.3 0.1 | 0.2 0.1 | 0.5 0.1 |
| | 0.2 | 0.2 | 0.2 | 0.2 | 0.2 | 0.2 | 0.2 | 0.5 | 0.5 | 0.2 | 0.1 | 0.1 | 0.1 |
| Professional Architecture or Urban Planning | 0.6 | 0.4 | 0.9 | 0.4 | 0.4 | 0.6 | 0.3 | 0.2 | 1.0 | 0.7 | 0.3 | 0.4 | 0.2 |
| Family & Consumer Sciences | 0.6 | 0.4 | 0.9 | 0.4 | 0.4 | 0.0 | 0.3 | 0.2 | 0.2 | 0.7 | 0.3 | 0.4 | 0.2 |
| Health Technology (medical, dental, laboratory) | 0.2 | 0.1 | 0.2 | 0.2 | 0.1 | 0.0 | 0.1 | 0.1 | 0.2 | 0.2 | 0.2 | 0.3 | 0.0 |
| Library or Archival Science | 0.5 | 0.5 | 0.5 | 0.0 | 0.5 | 0.3 | 0.7 | 0.5 | 0.5 | 0.0 | 0.3 | 0.2 | 0.4 |
| Medicine, Dentistry, Veterinary Medicine | 3.9 | 3.2 | 4.9 | 2.6 | 3.9 | 3.1 | 4.7 | 4.4 | 4.5 | 6.4 | 3.2 | 1.7 | 5.3 |
| Nursing | 4.7 | 5.6 | 3.2 | 6.2 | 4.8 | 2.6 | 10.6 | 4.3 | 3.5 | 2.1 | 6.4 | 8.1 | 3.8 |
| Pharmacy | 1.3 | 1.3 | 1.2 | 0.9 | 1.8 | 1.6 | 2.1 | 1.7 | 1.1 | 1.8 | 2.4 | 0.7 | 4.9 |
| Therapy (occupational, physical, speech) | 2.3 | 2.5 | 2.0 | 2.4 | 2.5 | 1.6 | 3.6 | 3.0 | 2.3 | 0.8 | 2.2 | 3.2 | 0.9 |
| Other Professional | 0.8 | 0.9 | 0.7 | 0.9 | 0.8 | 0.6 | 1.2 | 0.8 | 0.6 | 0.9 | 0.6 | 0.6 | 0.6 |

| | All Bacc | | alaureate titutions | | | 4-year Coll | eges | | Unive | ersities | | ck Colleg Universit | |
|--|--------------|-----------|------------------------|--------|---------|-------------|------------------|-----------|--------|----------|----------|------------------------|---------|
| | Institutions | 4-yr Coll | Universities | Public | Private | Nonsec | Catholic | Oth Relig | Public | Private | All HBCU | Public | Private |
| Your probable field of study (continued): | | | | | | | | | | | | | |
| Social Science | | | | | | | | | | | | | |
| Anthropology | 0.5 | 0.4 | 0.6 | 0.3 | 0.5 | 0.7 | 0.1 | 0.4 | 0.5 | 0.7 | 0.0 | 0.0 | 0.1 |
| Economics | 0.7 | 0.4 | 1.1 | 0.3 | 0.3 | 1.3 | 0.1 | 0.4 | 0.7 | 2.5 | 0.0 | 0.0 | 0.1 |
| | | 0.3 | 0.1 | | | 0.1 | 0.4 | 0.4 | | 0.1 | 0.5 | | |
| Ethnic Studies | 0.1 | | | 0.0 | 0.1 | | | | 0.1 | | | 0.0 | 0.0 |
| Geography | 0.1 | 0.1 | 0.1 | 0.1 | 0.1 | 0.1 | 0.0 | 0.1 | 0.1 | 0.0 | 0.1 | 0.1 | 0.1 |
| Political Science (gov't., international relations) | 3.3 | 2.9 | 4.0 | 2.4 | 3.5 | 3.9 | 3.1 | 3.3 | 3.1 | 7.3 | 3.4 | 2.1 | 5.3 |
| Psychology | 5.2 | 5.6 | 4.6 | 5.7 | 5.5 | 5.1 | 5.9 | 5.7 | 4.8 | 4.2 | 7.5 | 7.5 | 7.4 |
| Public Policy | 0.1 | 0.1 | 0.2 | 0.1 | 0.1 | 0.1 | 0.0 | 0.1 | 0.1 | 0.5 | 0.1 | 0.0 | 0.1 |
| Social Work | 0.6 | 8.0 | 0.4 | 0.9 | 8.0 | 0.4 | 0.7 | 1.2 | 0.4 | 0.2 | 2.5 | 3.0 | 1.8 |
| Sociology | 0.7 | 8.0 | 0.7 | 0.9 | 0.6 | 0.6 | 0.7 | 0.6 | 0.7 | 0.5 | 1.1 | 1.1 | 1.2 |
| Women's Studies | 0.0 | 0.0 | 0.0 | 0.0 | 0.0 | 0.1 | 0.0 | 0.0 | 0.0 | 0.0 | 0.1 | 0.1 | 0.1 |
| Other Social Science | 0.4 | 0.4 | 0.4 | 0.4 | 0.3 | 0.3 | 0.3 | 0.4 | 0.4 | 0.3 | 0.4 | 0.4 | 0.3 |
| Technical | | | | | | | | | | | | | |
| Building Trades | 0.0 | 0.0 | 0.0 | 0.0 | 0.0 | 0.0 | 0.0 | 0.0 | 0.0 | 0.0 | 0.0 | 0.0 | 0.0 |
| Data Processing or Computer Programming | 0.6 | 0.6 | 0.5 | 0.7 | 0.5 | 0.5 | 0.3 | 0.7 | 0.5 | 0.3 | 0.6 | 0.5 | 0.8 |
| Drafting or Design | 0.3 | 0.3 | 0.2 | 0.2 | 0.4 | 0.7 | 0.1 | 0.3 | 0.2 | 0.3 | 0.4 | 0.5 | 0.0 |
| Electronics | 0.3 | 0.3 | 0.0 | 0.2 | 0.4 | 0.7 | 0.0 | 0.0 | 0.2 | 0.0 | 0.4 | 0.5 | 0.0 |
| | 0.0 | 0.1 | 0.0 | 0.1 | 0.1 | | 0.0 | | 0.0 | 0.0 | 0.0 | 0.0 | 0.0 |
| Mechanics | | | | | | 0.0 | | 0.1 | | | | | |
| Other Technical | 0.1 | 0.1 | 0.1 | 0.1 | 0.1 | 0.1 | 0.1 | 0.1 | 0.1 | 0.1 | 0.0 | 0.1 | 0.0 |
| Other Fields | | | | | | | | | | | | | |
| Agriculture | 0.6 | 0.6 | 0.6 | 0.8 | 0.2 | 0.2 | 0.0 | 0.3 | 0.7 | 0.2 | 1.0 | 1.6 | 0.0 |
| Communications | 1.9 | 1.7 | 2.1 | 1.8 | 1.7 | 1.5 | 2.0 | 1.7 | 2.2 | 2.0 | 2.1 | 2.4 | 1.5 |
| Computer Science | 1.0 | 1.0 | 1.0 | 1.1 | 0.8 | 0.8 | 0.7 | 0.8 | 1.1 | 0.7 | 2.0 | 2.2 | 1.7 |
| Forestry | 0.1 | 0.1 | 0.1 | 0.1 | 0.0 | 0.0 | 0.0 | 0.1 | 0.1 | 0.0 | 0.1 | 0.2 | 0.0 |
| Kinesiology | 0.8 | 0.8 | 0.7 | 1.1 | 0.5 | 0.2 | 0.3 | 0.8 | 0.9 | 0.1 | 0.2 | 0.1 | 0.2 |
| Law Enforcement | 1.5 | 2.1 | 0.4 | 2.4 | 1.8 | 1.6 | 1.5 | 2.2 | 0.5 | 0.3 | 3.6 | 3.8 | 3.2 |
| Military Science | 0.1 | 0.2 | 0.1 | 0.3 | 0.1 | 0.1 | 0.1 | 0.1 | 0.1 | 0.1 | 0.1 | 0.0 | 0.1 |
| Other Field | 1.5 | 1.7 | 1.2 | 1.4 | 2.0 | 2.4 | 1.1 | 2.1 | 1.3 | 0.9 | 1.7 | 2.2 | 1.0 |
| Undecided | 6.8 | 6.9 | 6.5 | 7.6 | 6.0 | 6.0 | 6.3 | 5.8 | 6.7 | 5.8 | 2.8 | 2.8 | 2.8 |
| | 0.0 | 0.5 | 0.5 | 7.0 | 0.0 | 0.0 | 0.5 | 3.0 | 0.7 | 3.0 | 2.0 | 2.0 | 2.0 |
| Objectives considered to be "Essential" or | | | | | | | | | | | | | |
| "Very Important": | | | | | | | | | | | | | |
| Becoming accomplished in one of the performing arts | | | | | | | | | | | | | |
| (acting, dancing, etc.) | 16.1 | 17.3 | 14.1 | 16.5 | 18.4 | 19.4 | 14.0 | 19.4 | 13.3 | 16.8 | 26.5 | 28.6 | 23.5 |
| Becoming an authority in my field | 58.5 | 57.8 | 59.5 | 57.3 | 58.5 | 58.7 | 59.1 | 58.0 | 58.1 | 64.8 | 75.0 | 73.9 | 76.6 |
| Obtaining recognition from my colleagues for | | | | | | | | | | | | | |
| contributions to my special field | 56.3 | 55.0 | 58.3 | 54.9 | 55.3 | 57.2 | 58.0 | 52.0 | 57.6 | 60.8 | 68.9 | 68.6 | 69.4 |
| Influencing the political structure | 20.8 | 20.9 | 20.8 | 20.4 | 21.5 | 21.3 | 21.5 | 21.6 | 19.5 | 25.3 | 38.5 | 37.7 | 39.6 |
| Influencing social values | 42.1 | 43.3 | 40.2 | 41.9 | 45.2 | 43.2 | 45.5 | 47.0 | 38.8 | 45.3 | 59.4 | 57.0 | 63.0 |
| Raising a family | 74.7 | 74.9 | 74.3 | 75.3 | 74.4 | 69.7 | 79.7 | 76.7 | 74.1 | 74.9 | 77.8 | 77.3 | 78.6 |
| Being very well off financially | 78.1 | 77.7 | 78.8 | 80.0 | 74.7 | 74.0 | 82.2 | 71.7 | 79.8 | 74.8 | 90.2 | 89.3 | 91.5 |
| Helping others who are in difficulty | 69.1 | 69.2 | 68.9 | 68.1 | 70.8 | 67.1 | 74.1 | 73.1 | 67.7 | 73.5 | 79.8 | 77.8 | 82.8 |
| Making a theoretical contribution to science | 21.6 | 19.3 | 25.3 | 18.8 | 19.9 | 19.5 | 22.6 | 19.0 | 24.9 | 26.6 | 32.3 | 30.2 | 35.4 |
| Writing original works (poems, novels, short stories, | | | | | | | | | | | | | |
| etc.) | 16.0 | 17.0 | 14.4 | 15.9 | 18.4 | 19.9 | 15.6 | 18.1 | 13.7 | 17.0 | 27.7 | 28.3 | 26.9 |
| Creating artistic work (painting, sculpture, | | 17.0 | | .5.5 | | 13.5 | 13.0 | | 13.7 | | | 20.5 | 20.5 |
| decorating, etc.) | 16.2 | 17.7 | 13.8 | 15.9 | 20.0 | 26.1 | 13.9 | 16.6 | 13.7 | 14.2 | 22.1 | 23.7 | 19.9 |
| Becoming successful in a business of my own | 41.9 | 42.3 | 41.4 | 41.5 | 43.4 | 45.7 | 44.1 | 40.6 | 41.0 | 42.7 | 68.3 | 67.1 | 70.0 |
| Becoming successful in a business of my own Becoming involved in programs to clean up the | 41.3 | 42.5 | 41.4 | ۱.٦ | 43.4 | 45.7 | ~ , 1 | 40.0 | 41.0 | 72.7 | 00.5 | 07.1 | 70.0 |
| | 26.9 | 26.2 | 28.1 | 24.5 | 28.5 | 31.0 | 27.2 | 26.4 | 27.5 | 30.2 | 41.8 | 39.8 | 44.8 |
| environment | 20.9 | 20.2 | Ző. I | 24.5 | ۷٥.٥ | 31.0 | ۷۱.۷ | 20.4 | 27.5 | 30.2 | 41.8 | ეყ.გ | 44.8 |

| | All Bacc | | alaureate itutions | | | 4-year Coll | leges | | Unive | ersities | | ck Colleg Universit | |
|--|--------------|-----------|-----------------------|--------|---------|-------------|----------|-----------|--------|----------|----------|------------------------|---------|
| | Institutions | 4-yr Coll | Universities | Public | Private | Nonsec | Catholic | Oth Relig | Public | Private | All HBCU | Public | Private |
| Objectives considered to be "Essential" or "Very Important": | | | | | | | | | | | | | |
| Developing a meaningful philosophy of life | 48.0 | 46.9 | 49.9 | 45.2 | 49.1 | 50.6 | 47.1 | 48.6 | 48.1 | 56.2 | 59.2 | 57.0 | 62.3 |
| Participating in a community action program | 29.8 | 29.1 | 30.8 | 26.7 | 32.3 | 30.9 | 34.1 | 33.0 | 28.5 | 38.9 | 51.0 | 46.4 | 57.5 |
| Helping to promote racial understanding | 33.1 | 33.0 | 33.4 | 31.2 | 35.4 | 35.4 | 35.6 | 35.2 | 32.1 | 37.9 | 57.0 | 52.6 | 63.5 |
| Keeping up to date with political affairs | 36.0 | 33.4 | 40.1 | 31.9 | 35.5 | 37.5 | 35.3 | 33.6 | 37.9 | 48.3 | 44.5 | 40.9 | 49.8 |
| Becoming a community leader | 35.8 | 35.2 | 36.8 | 33.8 | 36.9 | 35.6 | 37.9 | 37.9 | 34.9 | 43.9 | 57.0 | 53.5 | 61.9 |
| Improving my understanding of other | | | | | | | | | | | | | |
| countries/cultures | 49.4 | 47.6 | 52.4 | 44.4 | 51.6 | 54.3 | 48.9 | 50.2 | 49.9 | 61.5 | 57.7 | 52.8 | 64.7 |
| Adopting "green" practices to protect the | | | | | | | | | | | | | |
| environment | 41.6 | 39.6 | 44.8 | 37.9 | 41.9 | 46.8 | 41.2 | 37.1 | 44.0 | 47.6 | 43.8 | 41.8 | 46.5 |
| Student estimates "Very Good Chance" that | | | | | | | | | | | | | |
| they will: | | | | | | | | | | | | | |
| Change major field | 13.5 | 12.4 | 15.1 | 13.3 | 11.3 | 11.8 | 11.2 | 10.8 | 15.0 | 15.5 | 9.1 | 9.2 | 9.0 |
| Change career choice | 12.8 | 11.7 | 14.6 | 11.6 | 12.0 | 13.2 | 10.8 | 11.3 | 13.9 | 17.0 | 7.5 | 7.8 | 7.2 |
| Participate in student government | 7.1 | 6.9 | 7.3 | 6.6 | 7.3 | 7.3 | 7.5 | 7.4 | 6.7 | 9.5 | 16.9 | 15.7 | 18.7 |
| Get a job to help pay for college expenses | 49.3 | 49.1 | 49.6 | 49.1 | 49.0 | 48.5 | 50.3 | 48.9 | 51.0 | 44.8 | 43.8 | 44.0 | 43.4 |
| Work full-time while attending college | 6.8 | 8.1 | 4.8 | 9.9 | 5.8 | 5.6 | 6.7 | 5.5 | 5.0 | 4.0 | 10.9 | 12.0 | 9.2 |
| Join a social fraternity or sorority | 10.9 | 10.1 | 12.2 | 11.1 | 8.7 | 7.6 | 7.1 | 10.6 | 12.0 | 13.0 | 37.9 | 37.5 | 38.6 |
| Play club, intramural, or recreational sports | 32.4 | 30.5 | 35.5 | 29.4 | 31.9 | 31.1 | 33.6 | 31.9 | 34.9 | 37.9 | 25.1 | 24.5 | 26.0 |
| Play intercollegiate athletics (eg NCAA or | 32.4 | 30.3 | 33.3 | 25.4 | 31.3 | 31.1 | 33.0 | 51.5 | 34.5 | 37.3 | 23.1 | 24.5 | 20.0 |
| NAIA-sponsored) | 13.7 | 18.2 | 6.6 | 13.9 | 23.8 | 22.3 | 20.4 | 27.0 | 6.0 | 9.0 | 19.4 | 20.9 | 17.3 |
| Make at least a "B" average | 66.2 | 64.6 | 68.8 | 62.3 | 67.5 | 68.1 | 68.9 | 66.2 | 67.2 | 74.4 | 69.6 | 67.6 | 72.6 |
| Need extra time to complete your degree | 00.2 | 04.0 | 00.0 | 02.5 | 07.5 | 00.1 | 00.5 | 00.2 | 07.2 | , -11 | 03.0 | 07.0 | 72.0 |
| requirements | 6.3 | 6.8 | 5.6 | 7.4 | 6.1 | 5.1 | 6.3 | 6.9 | 6.1 | 3.9 | 11.1 | 13.0 | 8.4 |
| Participate in student protests or demonstrations | 6.0 | 5.8 | 6.2 | 5.1 | 6.7 | 7.9 | 5.9 | 5.8 | 5.7 | 8.1 | 10.8 | 9.5 | 12.7 |
| Transfer to another college before graduating | 6.8 | 8.2 | 4.4 | 9.7 | 6.2 | 5.2 | 5.5 | 7.7 | 4.8 | 2.9 | 12.9 | 15.1 | 9.8 |
| Be satisfied with your college | 56.4 | 53.6 | 60.8 | 49.8 | 58.5 | 60.0 | 57.9 | 57.2 | 59.0 | 67.6 | 47.5 | 40.9 | 57.2 |
| Participate in volunteer or community service work | 30.8 | 28.6 | 34.2 | 24.1 | 34.5 | 32.1 | 35.9 | 36.2 | 30.5 | 47.8 | 39.9 | 31.6 | 51.9 |
| Seek personal counseling | 8.5 | 8.5 | 8.6 | 8.6 | 8.4 | 8.5 | 8.6 | 8.1 | 8.7 | 8.0 | 15.0 | 14.7 | 15.5 |
| Communicate regularly with your professors | 37.2 | 37.0 | 37.4 | 33.0 | 42.3 | 44.8 | 40.4 | 40.6 | 34.5 | 47.9 | 45.8 | 41.4 | 52.1 |
| Socialize with someone of another racial/ethnic group | 65.0 | 62.6 | 68.9 | 60.4 | 65.4 | 67.3 | 62.5 | 64.9 | 66.9 | 76.0 | 57.2 | 53.0 | 63.1 |
| Participate in student clubs/groups | 45.9 | 42.1 | 51.8 | 38.9 | 46.3 | 47.6 | 47.3 | 44.5 | 48.4 | 64.2 | 46.5 | 41.4 | 53.8 |
| Participate in a study abroad program | 30.1 | 27.7 | 33.8 | 22.8 | 34.1 | 37.1 | 31.7 | 32.2 | 30.3 | 46.3 | 28.2 | 23.6 | 34.9 |
| Have a roommate of different race/ethnicity | 28.5 | 27.7 | 30.3 | 26.0 | 29.0 | 31.4 | 24.3 | 28.8 | 27.7 | 39.9 | 19.1 | 19.7 | 18.4 |
| Discuss course content with students outside of class | 46.5 | 42.6 | 52.6 | 38.9 | 47.5 | 50.8 | 44.3 | 45.7 | 49.9 | 62.3 | 38.7 | 32.0 | 48.4 |
| Work on a professor's research project | 30.8 | 31.8 | 29.1 | 31.5 | 32.3 | 32.7 | 32.2 | 32.0 | 28.0 | 32.9 | 47.7 | 44.9 | 51.7 |
| | 30.0 | 31.0 | 23.1 | 31.3 | 32.3 | 32.7 | 32.2 | 32.0 | 20.0 | 32.9 | 47.7 | 44.3 | 31.7 |
| Do you give the Higher Education Research | | | | | | | | | | | | | |
| Institute (HERI) permission to include your ID | | | | | | | | | | | | | |
| number should your college request the data for | | | | | | | | | | | | | |
| additional research analyses? | 60.3 | 70.0 | CF 4 | 72.0 | CC 0 | C4.4 | CF 2 | CO 1 | 66.7 | F0 F | 66.0 | 66.7 | CE 0 |
| Yes | 68.2 | 70.0 | 65.1 | 73.0 | 66.0 | 64.4 | 65.2 | 68.1 | 66.7 | 59.5 | 66.0 | 66.7 | 65.0 |
| No | 31.8 | 30.0 | 34.9 | 27.0 | 34.0 | 35.6 | 34.8 | 31.9 | 33.3 | 40.5 | 34.0 | 33.3 | 35.0 |


2009 CIRP Freshman Survey Weighted National Norms—All Respondents

| | All Bacc | | alaureate itutions | | | 4-year Coll | eges | | Unive | ersities | | ck College Universiti | |
|---|--------------|-----------|-----------------------|--------|---------|-------------|----------|-----------|--------|----------|----------|--------------------------|---------|
| | Institutions | 4-yr Coll | Universities | Public | Private | Nonsec | Catholic | Oth Relig | Public | Private | All HBCU | Public | Private |
| CIRP Construct: Habits of Mind | | | | | | | | | | | | | |
| High Construct Score Group | 27.7 | 25.8 | 30.8 | 24.2 | 27.9 | 30.3 | 26.7 | 26.0 | 28.2 | 40.3 | 30.6 | 27.0 | 35.9 |
| Average Construct Score Group | 39.0 | 38.2 | 40.2 | 38.4 | 38.0 | 37.4 | 38.3 | 38.5 | 40.7 | 38.1 | 36.0 | 35.5 | 36.7 |
| Low Construct Score Group | 33.3 | 36.0 | 29.0 | 37.4 | 34.0 | 32.3 | 35.0 | 35.5 | 31.0 | 21.6 | 33.4 | 37.4 | 27.4 |
| Mean Score | 50.3 | 49.8 | 51.1 | 49.4 | 50.2 | 50.7 | 50.0 | 49.8 | 50.6 | 53.0 | 50.5 | 49.7 | 51.7 |
| CIRP Construct: Academic Self-Concept | | | | | | | | | | | | | |
| High Construct Score Group | 24.4 | 19.6 | 31.8 | 18.1 | 21.7 | 22.6 | 19.2 | 22.0 | 28.6 | 44.0 | 28.2 | 25.7 | 31.8 |
| Average Construct Score Group | 40.5 | 38.7 | 43.3 | 38.2 | 39.3 | 39.5 | 40.7 | 38.5 | 44.1 | 40.2 | 33.8 | 32.2 | 36.2 |
| Low Construct Score Group | 35.1 | 41.7 | 24.9 | 43.7 | 38.9 | 37.9 | 40.1 | 39.5 | 27.3 | 15.8 | 38.0 | 42.1 | 32.0 |
| Mean Score | 49.1 | 47.8 | 51.1 | 47.5 | 48.3 | 48.4 | 47.9 | 48.4 | 50.4 | 53.5 | 49.4 | 48.7 | 50.4 |
| CIRP Construct: Social Self-Concept | | | | | | | | | | | | | |
| High Construct Score Group | 29.2 | 28.2 | 30.6 | 27.7 | 28.8 | 27.5 | 28.8 | 30.3 | 29.1 | 36.5 | 45.5 | 43.8 | 48.0 |
| Average Construct Score Group | 38.0 | 37.5 | 38.8 | 37.6 | 37.3 | 37.5 | 38.0 | 36.9 | 39.1 | 37.6 | 33.0 | 33.1 | 32.8 |
| Low Construct Score Group | 32.9 | 34.3 | 30.6 | 34.7 | 33.8 | 35.0 | 33.2 | 32.8 | 31.8 | 25.9 | 21.5 | 23.1 | 19.2 |
| Mean Score | 49.4 | 49.1 | 49.8 | 49.0 | 49.2 | 48.8 | 49.4 | 49.5 | 49.4 | 51.1 | 53.0 | 52.6 | 53.5 |
| CIRP Construct: Pluralistic Orientation | | | | | | | | | | | | | |
| High Construct Score Group | 27.5 | 25.9 | 29.9 | 25.3 | 26.7 | 29.4 | 25.1 | 24.8 | 28.3 | 36.0 | 31.3 | 28.6 | 35.2 |
| Average Construct Score Group | 36.7 | 35.8 | 38.1 | 35.9 | 35.7 | 35.9 | 36.4 | 35.2 | 38.1 | 37.8 | 33.6 | 33.5 | 33.7 |
| Low Construct Score Group | 35.8 | 38.3 | 32.0 | 38.9 | 37.5 | 34.7 | 38.5 | 40.0 | 33.6 | 26.2 | 35.2 | 37.9 | 31.2 |
| Mean Score | 49.9 | 49.4 | 50.7 | 49.3 | 49.6 | 50.3 | 49.4 | 49.1 | 50.3 | 52.0 | 50.2 | 49.5 | 51.4 |
| CIRP Construct: Social Agency | | | | | | | | | | | | | |
| High Construct Score Group | 28.0 | 27.5 | 28.9 | 25.3 | 30.4 | 29.2 | 31.3 | 31.2 | 26.7 | 37.0 | 51.4 | 46.4 | 58.7 |
| Average Construct Score Group | 40.4 | 40.2 | 40.7 | 40.4 | 40.0 | 39.0 | 41.2 | 40.3 | 41.0 | 39.6 | 34.2 | 37.3 | 29.6 |
| Low Construct Score Group | 31.6 | 32.3 | 30.4 | 34.4 | 29.6 | 31.7 | 27.5 | 28.5 | 32.3 | 23.5 | 14.4 | 16.3 | 11.7 |
| Mean Score | 48.3 | 48.2 | 48.5 | 47.6 | 48.9 | 48.5 | 49.2 | 49.1 | 48.0 | 50.4 | 53.8 | 52.7 | 55.2 |
| CIRP Construct: College Reputation Orientation | | | | | | | | | | | | | |
| High Construct Score Group | 32.0 | 28.5 | 37.6 | 24.5 | 33.7 | 34.9 | 38.6 | 30.1 | 34.4 | 49.5 | 38.1 | 27.7 | 53.2 |
| Average Construct Score Group | 26.5 | 27.1 | 25.5 | 27.1 | 27.1 | 27.7 | 27.9 | 26.1 | 26.3 | 22.4 | 23.2 | 25.7 | 19.5 |
| Low Construct Score Group | 41.5 | 44.4 | 36.9 | 48.4 | 39.2 | 37.4 | 33.5 | 43.9 | 39.3 | 28.2 | 38.7 | 46.6 | 27.3 |
| Mean Score | 48.7 | 48.1 | 49.8 | 47.3 | 49.1 | 49.4 | 50.2 | 48.3 | 49.3 | 51.6 | 49.1 | 47.4 | 51.4 |
| CIRP Construct: Likelihood of College Involvement | | | | | | | | | | | | | |
| High Construct Score Group | 28.2 | 25.3 | 32.9 | 20.9 | 31.1 | 32.3 | 30.4 | 30.2 | 28.8 | 47.8 | 33.9 | 27.4 | 43.3 |
| Average Construct Score Group | 37.8 | 37.3 | 38.5 | 37.7 | 36.9 | 36.6 | 37.5 | 36.9 | 39.4 | 35.0 | 32.7 | 33.6 | 31.4 |
| Low Construct Score Group | 34.0 | 37.3 | 28.6 | 41.4 | 32.0 | 31.2 | 32.1 | 32.9 | 31.8 | 17.2 | 33.4 | 39.0 | 25.3 |
| Mean Score | 45.9 | 45.3 | 46.9 | 44.5 | 46.3 | 46.5 | 46.2 | 46.2 | 46.2 | 49.3 | 46.5 | 45.2 | 48.3 |

Note: CIRP Constructs are scored on a normal curve, a "Low" score represents students who are one-half standard deviation or more below the mean, a "High" score represents students who are one-half standard deviation or more above the mean, and an "Average" score represents students whose scores are within one-half standard deviation of the mean.

2009 National Norms

First-Time Full-Time Freshmen Men



| | All Bacc | Baccalaureate Institutions 4-yr Coll Universities | | | | 4-year Coll | eges | | Unive | ersities | | ck College Universiti | |
|---|--------------|---|--------------|-------------|--------------|-------------|-------------|-------------|-------------|-------------|-------------|--------------------------|-------------|
| | Institutions | 4-yr Coll | Universities | Public | Private | Nonsec | Catholic | Oth Relig | Public | Private | All HBCU | Public | Private |
| First-time, Full-time Freshmen | 98,582 | 52,171 | 46,411 | 19,535 | 32,636 | 13,369 | 7,502 | 11,765 | 29,328 | 17,083 | 2,173 | 974 | 1,199 |
| How old will you be on December 31 of this year? | | | | | | | | | | | | | |
| 17 or younger | 1.4 | 1.3 | 1.4 | 1.4 | 1.3 | 1.1 | 1.5 | 1.3 | 1.4 | 1.5 | 1.7 | 1.2 | 2.5 |
| 18 | 63.2 | 62.9 | 63.7 | 64.8 | 60.3 | 61.2 | 64.8 | 57.5 | 63.2 | 65.5 | 65.0 | 61.4 | 70.6 |
| 19 | 33.2 | 32.8 | 33.8 | 31.0 | 35.4 | 34.0 | 32.1 | 38.3 | 34.3 | 31.8 | 28.6 | 31.4 | 24.2 |
| 20 or older | 2.2 | 2.9 | 1.1 | 2.8 | 3.0 | 3.6 | 1.6 | 2.9 | 1.1 | 1.2 | 4.7 | 6.0 | 2.7 |
| Is English your native language? | | | | | | | | | | | | | |
| Yes | 92.0 | 93.6 | 89.7 | 93.2 | 94.1 | 92.3 | 94.1 | 96.0 | 89.9 | 89.0 | 98.0 | 98.4 | 97.3 |
| No | 8.0 | 6.4 | 10.3 | 6.8 | 5.9 | 7.7 | 5.9 | 4.0 | 10.1 | 11.0 | 2.0 | 1.6 | 2.7 |
| In what year did you graduate from high school? | | | | | | | | | | | | | |
| 2009 | 97.4 | 96.5 | 98.7 | 96.1 | 97.0 | 96.2 | 98.6 | 97.1 | 98.8 | 98.6 | 94.2 | 92.2 | 97.4 |
| 2008 | 1.6 | 2.1 | 0.9 | 2.3 | 1.9 | 2.5 | 0.9 | 1.8 | 0.8 | 1.1 | 3.4 | 4.7 | 1.4 |
| 2007 or earlier | 0.8 | 1.1 | 0.3 | 1.2 | 0.9 | 1.1 | 0.5 | 0.8 | 0.4 | 0.3 | 1.8 | 2.4 | 0.9 |
| Passed G.E.D./Never completed high school | 0.2 | 0.3 | 0.0 | 0.3 | 0.2 | 0.1 | 0.1 | 0.3 | 0.0 | 0.0 | 0.7 | 0.8 | 0.4 |
| How many miles is this college from your | | | | | | | | | | | | | |
| permanent home? | 4.6 | 6.0 | 2.7 | 7.4 | 4.4 | | 7.0 | 4.2 | 2.7 | 2.0 | | | 6.7 |
| 5 or less | 4.6 | 6.0 | 2.7 | 7.1 | 4.4 | 3.7 | 7.0 | 4.2 | 2.7 | 2.8 | 6.6 | 6.6 | 6.7 |
| 6 to 10 11 to 50 | 5.3 24.2 | 6.6 26.5 | 3.3 20.9 | 8.2 30.7 | 4.5 20.8 | 3.9 18.7 | 8.2 30.0 | 3.7 19.1 | 3.1 22.5 | 3.8 14.7 | 5.1 14.0 | 4.4 14.9 | 6.1 12.8 |
| 51 to 100 | 17.5 | 17.0 | 18.3 | 16.8 | 20.6 17.2 | 16.4 | 17.0 | 18.2 | 20.5 | 9.7 | 15.4 | 18.4 | 10.8 |
| 101 to 500 | 33.6 | 28.5 | 40.9 | 25.3 | 33.0 | 30.9 | 28.6 | 37.1 | 42.1 | 36.3 | 35.1 | 39.2 | 28.9 |
| Over 500 | 14.8 | 15.4 | 13.9 | 12.0 | 20.0 | 26.3 | 9.2 | 17.8 | 9.0 | 32.7 | 23.7 | 16.4 | 34.8 |
| What was your average grade in high school? | 1 1.0 | 13.1 | 13.3 | 12.0 | 20.0 | 20.5 | J.L | 17.0 | 3.0 | 32.7 | 23.7 | 10.1 | 3 1.0 |
| A or A+ | 19.7 | 13.8 | 28.1 | 12.5 | 15.7 | 15.5 | 13.7 | 16.7 | 24.9 | 40.4 | 5.7 | 3.9 | 8.6 |
| A- | 23.7 | 19.9 | 29.1 | 19.1 | 21.0 | 21.6 | 21.5 | 20.2 | 28.5 | 31.5 | 8.5 | 6.4 | 11.9 |
| B+ | 21.4 | 22.2 | 20.2 | 22.4 | 21.9 | 22.4 | 24.1 | 20.3 | 21.3 | 16.3 | 16.2 | 13.5 | 20.3 |
| В | 21.3 | 24.8 | 16.2 | 26.8 | 22.1 | 21.8 | 25.0 | 21.2 | 18.1 | 8.8 | 23.0 | 21.8 | 24.8 |
| B- | 8.0 | 10.7 | 4.1 | 11.1 | 10.0 | 10.0 | 9.1 | 10.6 | 4.7 | 2.0 | 18.2 | 20.3 | 15.0 |
| C+ | 4.1 | 5.9 | 1.6 | 5.8 | 6.2 | 5.9 | 4.8 | 7.0 | 1.8 | 0.7 | 18.3 | 22.0 | 12.4 |
| C | 1.8 | 2.6 | 0.6 | 2.3 | 3.0 | 2.6 | 1.7 | 3.8 | 0.7 | 0.2 | 9.6 | 11.6 | 6.4 |
| D | 0.1 | 0.1 | 0.0 | 0.1 | 0.1 | 0.1 | 0.1 | 0.2 | 0.0 | 0.0 | 0.6 | 0.6 | 0.6 |
| From what kind of high school did you graduate? | | | | | | | | | | | | | |
| Public school (not charter or magnet) | 77.2 | 77.2 | 77.1 | 82.3 | 70.2 | 70.4 | 58.2 | 75.0 | 81.7 | 59.4 | 77.9 | 84.2 | 68.0 |
| Public charter school | 1.7 | 2.0 | 1.2 | 2.4 | 1.5 | 1.6 | 1.5 | 1.3 | 1.2 | 1.1 | 4.8 | 4.6 | 5.1 |
| Public magnet school | 2.8 | 2.5 | 3.2 | 2.4 | 2.5 | 3.3 | 1.4 | 2.2 | 3.1 | 3.6 | 7.8 | 6.0 | 10.7 |
| Private religious/parochial school | 11.2 | 11.1 | 11.4 | 8.6 | 14.5 | 10.4 | 29.2 | 12.7 | 9.3 | 19.4 | 6.2 | 3.2 | 10.8 |
| Private independent college-prep school | 6.6 0.6 | 6.4 0.8 | 6.8 0.3 | 3.6 0.6 | 10.3 | 13.7 | 9.2 0.5 | 7.1 1.7 | 4.4 0.3 | 16.2 | 3.2 | 1.9 0.1 | 5.3 |
| Home school | 0.6 | 0.8 | 0.3 | 0.6 | 1.0 | 0.6 | 0.5 | 1./ | 0.3 | 0.3 | 0.1 | 0.1 | 0.2 |
| Prior to this term, have you ever taken courses for | | | | | | | | | | | | | |
| credit at this institution? | 95.7 | 95.6 | 95.9 | 95.7 | 95.4 | 94.9 | 95.1 | 96.0 | 96.0 | 95.4 | 91.8 | 93.9 | 88.6 |
| Yes | 4.3 | 4.4 | 4.1 | 4.3 | 4.6 | 5.1 | 4.9 | 4.0 | 4.0 | 4.6 | 8.2 | 6.1 | 11.4 |
| Since leaving high school, have you ever taken | 7.5 | 7.7 | 7.1 | 7.5 | -1.0 | J.1 | ٠.٠ | 7.0 | -7.0 | 7.0 | 5.2 | 3.1 | 11.7 |
| courses, whether for credit or not for credit, at any other institution (university, 4- or 2-year | | | | | | | | | | | | | |
| college, technical, vocational, or business school)? | 90.3 | 91.1 | 89.3 | 91.4 | 90.6 | 91.0 | 91.6 | 89.6 | 89.2 | 89.9 | 89.2 | 91.7 | 85.2 |
| Yes | 90.3 | 8.9 | 69.3 10.7 | 8.6 | 90.6 | 91.0 | 8.4 | 10.4 | 10.8 | 10.1 | 10.8 | 8.3 | 14.8 |
| ICO | 3.1 | 0.5 | 10.7 | 0.0 | 2.4 | 9.0 | 0.4 | 10.4 | 10.0 | 10.1 | 10.0 | 0.5 | 14.0 |

| | All Bacc | | alaureate itutions | | | 4-year Coll | eges | | Unive | ersities | Bla and | ck College Universiti | es es |
|---|--|---|---|--|---|---|--|---|---|--|---|--|--|
| | Institutions | 4-yr Coll | Universities | Public | Private | Nonsec | Catholic | Oth Relig | Public | Private | All HBCU | Public | Private |
| Where do you plan to live during the fall term? With my family or other relatives Other private home, apartment, or room College residence hall Fraternity or sorority house Other campus student housing Other | 13.8 | 18.9 | 6.3 | 25.6 | 9.7 | 9.8 | 16.0 | 6.9 | 6.4 | 6.0 | 10.6 | 10.3 | 11.2 |
| | 2.9 | 2.7 | 3.3 | 3.5 | 1.6 | 2.3 | 1.2 | 1.1 | 4.0 | 0.4 | 3.4 | 3.4 | 3.4 |
| | 79.8 | 75.1 | 86.5 | 67.0 | 86.3 | 85.1 | 81.2 | 89.7 | 85.0 | 92.2 | 82.2 | 82.1 | 82.4 |
| | 0.7 | 0.2 | 1.4 | 0.1 | 0.4 | 0.9 | 0.0 | 0.1 | 1.7 | 0.1 | 0.0 | 0.0 | 0.0 |
| | 2.5 | 2.6 | 2.3 | 3.3 | 1.6 | 1.7 | 1.2 | 1.7 | 2.6 | 1.2 | 3.0 | 3.2 | 2.8 |
| | 0.3 | 0.4 | 0.3 | 0.4 | 0.3 | 0.3 | 0.2 | 0.4 | 0.3 | 0.2 | 0.7 | 0.9 | 0.3 |
| To how many colleges other than this one did you apply for admission this year? None One Two Three Four Five Six Seven to ten Eleven or more | 15.3 10.6 13.5 15.8 13.2 10.0 6.8 11.6 3.1 | 15.7 11.0 14.5 17.4 13.9 10.1 5.9 9.0 2.4 | 14.6 10.1 12.1 13.7 12.2 9.8 7.9 15.4 4.1 | 17.5 12.6 16.2 18.2 14.0 9.3 4.7 6.2 1.3 | 13.3 8.8 12.2 16.2 13.8 11.2 7.7 12.8 4.0 | 13.6 8.1 10.8 15.2 12.9 11.5 8.3 14.8 4.9 | 9.5 7.2 10.8 15.7 15.0 12.9 9.2 15.5 4.2 | 14.5 10.2 14.4 17.6 14.2 10.3 6.4 9.6 2.9 | 16.0 11.1 13.3 14.7 12.7 9.6 7.3 12.7 2.6 | 9.0 6.1 7.6 9.7 10.3 10.7 10.5 26.1 | 9.1 6.4 13.9 19.4 17.3 13.8 6.8 9.1 4.1 | 10.2 6.4 15.3 19.9 17.5 13.9 5.8 7.7 3.3 | 7.4 6.4 11.7 18.6 17.0 13.7 8.5 11.3 5.4 |
| Were you accepted by your first choice college? Yes No | 77.4 | 80.2 | 73.4 | 80.4 | 80.0 | 78.8 | 78.3 | 82.0 | 74.9 | 67.4 | 74.8 | 75.1 | 74.4 |
| | 22.6 | 19.8 | 26.6 | 19.6 | 20.0 | 21.2 | 21.7 | 18.0 | 25.1 | 32.6 | 25.2 | 24.9 | 25.6 |
| Is this college your: First choice? Second choice? Third choice? Less than third choice? | 61.3 | 61.0 | 61.6 | 61.4 | 60.4 | 62.1 | 57.7 | 59.8 | 62.4 | 58.8 | 42.3 | 40.2 | 45.5 |
| | 25.3 | 26.6 | 23.3 | 27.3 | 25.7 | 25.9 | 28.2 | 24.3 | 23.2 | 23.9 | 31.1 | 33.1 | 28.0 |
| | 8.8 | 8.4 | 9.3 | 7.9 | 9.1 | 8.0 | 9.8 | 9.9 | 9.0 | 10.5 | 16.0 | 16.8 | 14.8 |
| | 4.7 | 4.0 | 5.7 | 3.4 | 4.8 | 4.0 | 4.3 | 6.0 | 5.5 | 6.8 | 10.6 | 9.9 | 11.7 |
| Citizenship status: U.S. citizen Permanent resident (green card) Neither | 96.2 2.1 1.7 | 96.8 1.5 1.6 | 95.3 2.8 1.8 | 97.6 1.7 0.7 | 95.8 1.3 2.9 | 94.1 1.6 4.3 | 97.4 1.5 1.1 | 97.0 1.0 2.1 | 95.9 2.8 1.3 | 93.1 2.8 4.0 | 98.9 0.5 0.6 | 99.3 0.2 0.4 | 98.1 1.0 0.9 |
| Are you a veteran? No Yes | 99.6 0.4 | 99.4 0.6 | 99.7 0.3 | 99.4 0.6 | 99.5 0.5 | 99.5 0.5 | 99.6 0.4 | 99.5 0.5 | 99.7 0.3 | 99.7 0.3 | 98.8 1.2 | 98.6 1.4 | 99.1 0.9 |
| Are your parents: Both alive and living with each other? Both alive, divorced or living apart? One or both deceased? | 72.7 | 69.5 | 77.2 | 68.2 | 71.3 | 72.0 | 74.0 | 69.3 | 76.3 | 80.9 | 35.9 | 33.6 | 39.5 |
| | 23.8 | 26.6 | 19.9 | 27.8 | 25.0 | 24.4 | 22.7 | 26.5 | 20.7 | 16.4 | 56.6 | 58.6 | 53.5 |
| | 3.5 | 3.9 | 2.9 | 4.1 | 3.8 | 3.6 | 3.3 | 4.1 | 3.0 | 2.7 | 7.5 | 7.8 | 7.0 |
| Have you had any special tutoring or remedial work in any of the following subjects? English Reading Mathematics Social Studies Science Foreign Language Writing | 8.2 | 9.0 | 6.9 | 8.6 | 9.6 | 10.1 | 8.9 | 9.3 | 6.9 | 6.8 | 15.1 | 17.3 | 11.8 |
| | 7.1 | 8.0 | 5.8 | 7.7 | 8.4 | 8.7 | 8.1 | 8.1 | 5.9 | 5.6 | 14.8 | 16.6 | 11.9 |
| | 12.3 | 14.2 | 9.7 | 13.5 | 15.1 | 15.9 | 15.3 | 14.2 | 9.5 | 10.6 | 16.9 | 16.7 | 17.1 |
| | 5.0 | 5.6 | 4.2 | 5.5 | 5.8 | 5.6 | 5.6 | 6.1 | 4.3 | 3.7 | 11.9 | 13.3 | 9.8 |
| | 6.0 | 6.7 | 5.1 | 6.2 | 7.3 | 7.5 | 6.8 | 7.3 | 5.1 | 5.4 | 11.3 | 12.0 | 10.3 |
| | 6.2 | 6.9 | 5.4 | 6.4 | 7.5 | 7.8 | 7.3 | 7.3 | 5.3 | 5.6 | 10.2 | 10.8 | 9.3 |
| | 6.7 | 7.4 | 5.6 | 7.2 | 7.8 | 8.3 | 7.2 | 7.6 | 5.6 | 5.8 | 10.9 | 12.3 | 8.6 |

| | All Bacc | | alaureate itutions | | | 4-year Coll | eges | | Unive | ersities | | ck College Universit | |
|---|--------------|-----------|-----------------------|--------|---------|-------------|----------|-----------|--------|----------|----------|-------------------------|---------|
| | Institutions | 4-yr Coll | Universities | Public | Private | Nonsec | Catholic | Oth Relig | Public | Private | All HBCU | Public | Private |
| Do you feel you will need any special tutoring or remedial work in any of the following subjects? | | | | | | | | | | | | | |
| English | 10.2 | 11.7 | 8.0 | 11.6 | 11.9 | 11.7 | 10.0 | 12.9 | 8.5 | 5.9 | 17.4 | 21.0 | 11.8 |
| Reading | 5.8 | 6.4 | 4.8 | 6.5 | 6.4 | 6.6 | 6.1 | 6.3 | 5.0 | 3.8 | 10.8 | 13.5 | 6.7 |
| Mathematics | 18.8 | 21.9 | 14.3 | 22.5 | 21.0 | 19.3 | 21.1 | 22.8 | 15.4 | 10.2 | 38.9 | 42.3 | 33.5 |
| Social Studies | 3.2 | 3.8 | 2.4 | 3.7 | 4.0 | 3.4 | 3.4 | 4.9 | 2.5 | 1.9 | 9.7 | 10.6 | 8.3 |
| Science | 8.9 | 9.9 | 7.5 | 10.0 | 9.8 | 8.8 | 9.6 | 10.9 | 7.8 | 6.1 | 19.5 | 20.8 | 17.6 |
| Foreign Language | 11.2 | 13.1 | 8.4 | 12.7 | 13.6 | 11.9 | 12.6 | 15.9 | 8.6 | 7.7 | 24.3 | 23.1 | 26.1 |
| Writing | 11.6 | 13.2 | 9.3 | 12.5 | 14.2 | 14.9 | 12.0 | 14.4 | 9.7 | 8.1 | 19.3 | 21.9 | 15.3 |
| How many Advanced Placement <u>courses</u> did you take in high school? | | | | | | | | | | | | | |
| Not offered at my high school | 5.4 | 5.9 | 4.7 | 5.0 | 7.3 | 7.2 | 5.1 | 8.2 | 4.3 | 6.0 | 8.4 | 9.0 | 7.4 |
| None | 28.2 | 36.3 | 17.0 | 37.2 | 34.9 | 32.7 | 37.3 | 36.3 | 19.1 | 9.0 | 45.2 | 50.0 | 37.6 |
| 1 to 4 | 47.1 | 46.5 | 47.9 | 47.2 | 45.5 | 45.0 | 48.5 | 44.6 | 49.6 | 41.5 | 39.8 | 36.3 | 45.3 |
| 5 to 9 | 16.9 | 10.2 | 26.2 | 9.5 | 11.1 | 13.5 | 8.3 | 9.8 | 23.5 | 36.5 | 5.4 | 3.4 | 8.6 |
| 10 to 14 | 2.2 | 0.9 | 3.9 | 0.9 | 1.0 | 1.2 | 0.6 | 0.9 | 3.2 | 6.4 | 0.7 | 0.7 | 0.7 |
| 15+ | 0.3 | 0.2 | 0.3 | 0.2 | 0.2 | 0.3 | 0.2 | 0.2 | 0.3 | 0.6 | 0.5 | 0.5 | 0.4 |
| How many Advanced Placement <u>exams</u> did you take in high school? | | | | | | | | | | | | | |
| Not offered at my high school | 5.7 | 6.4 | 4.7 | 5.6 | 7.6 | 7.2 | 5.6 | 8.9 | 4.6 | 5.1 | 10.2 | 11.4 | 8.4 |
| None | 35.4 | 44.5 | 22.9 | 46.0 | 42.6 | 39.4 | 45.6 | 44.9 | 25.6 | 12.9 | 52.2 | 56.2 | 46.1 |
| 1 to 4 | 42.4 | 40.2 | 45.3 | 40.6 | 39.7 | 40.7 | 41.7 | 37.8 | 46.0 | 42.8 | 32.3 | 28.8 | 37.7 |
| 5 to 9 | 14.6 | 8.1 | 23.5 | 7.2 | 9.2 | 11.6 | 6.7 | 7.7 | 20.9 | 33.1 | 3.9 | 2.2 | 6.6 |
| 10 to 14 | 1.8 | 0.6 | 3.3 | 0.6 | 0.7 | 0.9 | 0.3 | 0.6 | 2.7 | 5.7 | 0.7 | 0.8 | 0.6 |
| 15+ | 0.2 | 0.1 | 0.2 | 0.1 | 0.2 | 0.3 | 0.1 | 0.2 | 0.1 | 0.4 | 0.6 | 0.6 | 0.7 |
| What is the highest academic degree that you intend to obtain?—Highest Planned | | | | | | | | | | | | | |
| None | 1.0 | 1.2 | 0.6 | 1.1 | 1.4 | 1.6 | 1.0 | 1.5 | 0.6 | 0.5 | 2.5 | 3.0 | 1.9 |
| Vocational certificate | 0.1 | 0.1 | 0.0 | 0.1 | 0.2 | 0.2 | 0.2 | 0.1 | 0.0 | 0.1 | 0.2 | 0.3 | 0.0 |
| Associate (A.A. or equivalent) | 0.5 | 0.6 | 0.3 | 0.6 | 0.7 | 0.6 | 0.4 | 0.9 | 0.3 | 0.2 | 0.8 | 0.7 | 0.9 |
| Bachelor's degree (B.A., B.S., etc.) | 24.0 | 26.7 | 20.4 | 28.5 | 24.1 | 24.0 | 20.9 | 25.5 | 22.5 | 12.3 | 16.6 | 20.3 | 11.1 |
| Master's degree (M.A., M.S., etc.) | 42.0 | 42.6 | 41.1 | 44.2 | 40.5 | 40.5 | 43.5 | 39.1 | 41.9 | 37.8 | 37.4 | 41.5 | 31.2 |
| Ph.D. or Ed.D. | 17.4 | 16.2 | 19.1 | 15.2 | 17.7 | 18.2 | 15.8 | 17.9 | 18.6 | 21.2 | 25.9 | 22.8 | 30.6 |
| M.D., D.O., D.D.S., or D.V.M. | 8.6 | 6.4 | 11.7 | 5.3 | 7.8 | 7.0 | 10.6 | 7.4 | 10.5 | 16.0 | 7.3 | 4.5 | 11.5 |
| J.D. (Law) | 4.8 | 4.2 | 5.7 | 3.4 | 5.4 | 5.9 | 5.6 | 4.7 | 4.4 | 10.3 | 6.0 | 3.6 | 9.6 |
| B.D. or M.DIV. (Divinity) | 0.3 | 0.4 | 0.2 | 0.3 | 0.6 | 0.4 | 0.3 | 1.0 | 0.2 | 0.3 | 1.2 | 1.1 | 1.2 |
| Other | 1.3 | 1.5 | 1.0 | 1.3 | 1.8 | 1.7 | 1.8 | 1.9 | 0.9 | 1.4 | 2.1 | 2.1 | 1.9 |

| | All Bacc | | alaureate titutions | | | 4-year Coll | eges | | Unive | ersities | | ck College Universit | |
|--|---|---|--|---|--|--|--|--|--|---|--|---|---|
| | Institutions | 4-yr Coll | Universities | Public | Private | Nonsec | Catholic | Oth Relig | Public | Private | All HBCU | Public | Private |
| What is the highest academic degree that you intend to obtain?—Highest Planned at This | | | | | | | | | | | | | |
| College None Vocational certificate Associate (A.A. or equivalent) Bachelor's degree (B.A., B.S., etc.) Master's degree (M.A., M.S., etc.) Ph.D. or Ed.D. M.D., D.O., D.D.S., or D.V.M. J.D. (Law) B.D. or M.DIV. (Divinity) | 1.5 0.2 1.7 69.2 20.4 3.3 1.7 0.8 0.2 | 2.0 0.2 2.3 72.9 17.5 2.4 0.6 0.4 0.2 | 0.7 0.1 0.9 64.2 24.2 4.5 3.1 1.2 | 2.3 0.2 2.4 72.1 18.2 2.3 0.7 0.3 0.1 | 1.7 0.2 2.3 74.0 16.5 2.6 0.6 0.6 | 1.2 0.1 2.2 74.9 16.4 2.4 0.5 0.7 | 1.4 0.2 1.6 66.7 23.0 3.9 1.1 0.5 | 2.2 0.3 2.7 76.0 13.9 2.3 0.5 0.4 | 0.8 0.1 0.9 63.4 25.4 4.6 2.9 0.9 | 0.6 0.1 0.7 67.1 20.2 4.0 3.8 2.4 0.2 | 4.4 0.7 2.4 64.5 17.6 6.1 1.2 1.2 | 5.5 1.1 1.9 57.0 21.8 7.2 1.1 1.8 0.8 | 2.8 0.1 3.0 75.0 11.8 4.5 1.2 0.4 0.3 |
| Other | 1.2 | 1.4 | 0.9 | 1.3 | 1.5 | 1.5 | 1.4 | 1.4 | 0.2 | 0.9 | 1.4 | 1.8 | 0.9 |
| How would you describe the racial composition of the high school you last attended? Completely non-White Mostly non-White Roughly half non-White Mostly White Completely White | 3.0 12.0 22.8 54.2 8.0 | 3.4 12.2 23.6 52.9 7.9 | 2.5 11.7 21.6 56.0 8.2 | 3.8 13.4 24.5 50.7 7.6 | 2.9 10.6 22.2 55.9 8.3 | 2.9 10.8 21.2 57.1 7.9 | 2.8 8.9 19.0 60.9 8.3 | 3.0 11.1 24.7 52.5 8.6 | 2.4 12.3 21.8 55.0 8.4 | 2.5 9.5 21.0 59.6 7.4 | 20.0 36.8 24.9 16.3 2.1 | 20.7 39.3 24.8 13.6 1.7 | 18.9 33.0 25.0 20.4 2.8 |
| How would you describe the racial composition of the neighborhood where you grew up? Completely non-White Mostly non-White Roughly half non-White Mostly White Completely White | 5.8 10.9 13.1 50.1 20.1 | 6.7 11.4 13.4 48.6 19.9 | 4.4 10.3 12.6 52.3 20.4 | 6.9 11.9 14.1 48.3 18.8 | 6.4 10.5 12.4 49.2 21.4 | 6.2 10.3 12.2 49.5 21.9 | 5.2 10.0 12.3 50.9 21.6 | 7.2 11.1 12.8 48.1 20.9 | 4.4 10.6 12.6 51.3 21.1 | 4.6 9.2 12.6 55.8 17.7 | 34.5 32.3 18.4 12.2 2.6 | 36.8 32.0 18.9 10.2 2.2 | 31.0 32.8 17.8 15.3 3.1 |
| HOW MUCH OF YOUR FIRST YEAR'S EDUCATIONAL EXPENSES (ROOM, BOARD, TUITION, AND FEES) DO YOU EXPECT TO COVER FROM: | | | | | | | | | | | | | |
| Family resources (parents, relatives, spouse, etc.) None Less than \$1,000 \$1,000-\$2,999 \$3,000-\$5,999 \$6,000-\$9,999 \$10,000 + | 23.2 10.0 12.4 12.1 10.5 31.8 | 27.6 11.3 13.6 12.3 10.0 25.2 | 16.8 8.2 10.7 11.8 11.3 41.3 | 32.7 12.6 14.6 12.3 9.6 18.2 | 20.7 9.4 12.1 12.4 10.5 34.8 | 20.2 8.3 10.2 11.2 9.9 40.2 | 20.3 8.7 12.1 12.9 10.2 35.8 | 21.5 10.9 14.2 13.5 11.4 28.5 | 18.0 9.0 11.8 12.8 12.0 36.4 | 12.2 5.0 6.5 7.9 8.3 60.2 | 39.3 20.0 17.3 9.7 4.8 8.9 | 43.2 21.3 18.2 9.4 3.1 4.9 | 33.4 18.1 15.8 10.3 7.4 15.1 |
| My own resources (savings from work, work- study, other income) None Less than \$1,000 \$1,000-\$2,999 \$3,000-\$5,999 \$6,000-\$9,999 \$10,000 + | 39.5 23.9 22.8 8.6 2.7 2.5 | 42.7 24.2 20.7 7.5 2.5 2.4 | 35.0 23.5 25.7 10.1 3.0 2.6 | 45.5 24.8 19.0 6.7 2.0 1.9 | 38.8 23.3 23.0 8.7 3.1 3.1 | 39.7 22.5 22.7 8.6 2.9 3.5 | 37.9 21.7 24.3 9.6 3.4 3.2 | 38.1 25.0 22.8 8.4 3.1 2.6 | 33.8 24.2 26.2 10.4 3.1 2.4 | 39.4 21.1 24.0 9.2 2.7 3.6 | 56.2 24.1 13.9 4.2 0.6 1.1 | 58.9 23.8 11.6 4.2 0.7 0.8 | 51.9 24.5 17.5 4.1 0.4 1.6 |

| | All Bacc | | alaureate itutions | | | 4-year Coll | eges | | Unive | ersities | | ck College Universit | |
|--|--------------|--------------|-----------------------|--------------|--------------|--------------|--------------|--------------|--------------|-------------|-------------|-------------------------|-------------|
| | Institutions | 4-yr Coll | Universities | Public | Private | Nonsec | Catholic | Oth Relig | Public | Private | All HBCU | Public | Private |
| HOW MUCH OF YOUR FIRST YEAR'S EDUCATIONAL EXPENSES (ROOM, BOARD, TUITION, AND FEES) DO YOU EXPECT TO COVER FROM: | | | | | | | | | | | | | |
| Aid which need <u>not</u> be repaid (grants, scholarships, military funding, etc.) | | | | | | | | | | | | | |
| None | 32.9 | 32.1 | 34.0 | 37.6 | 24.5 | 29.7 | 22.9 | 19.4 | 34.8 | 30.6 | 27.0 | 27.4 | 26.3 |
| Less than \$1,000 | 6.4 | 5.8 | 7.3 | 7.5 | 3.3 | 3.3 | 3.2 | 3.4 | 8.4 | 2.9 | 6.8 | 8.2 | 4.7 |
| \$1,000-\$2,999 | 12.1 | 11.3 | 13.3 | 14.1 | 7.4 | 7.2 | 7.6 | 7.6 | 15.2 | 6.2 | 13.3 | 15.0 | 10.7 |
| \$3,000-\$5,999 | 12.3 | 12.9 | 11.5 | 15.1 | 9.8 | 8.2 | 9.7 | 11.5 | 13.0 | 6.0 | 19.0 | 23.2 | 12.3 |
| \$6,000–\$9,999 | 10.0 | 10.0 | 9.9 | 8.5 | 12.1 | 10.8 | 12.8 | 13.3 | 10.7 | 6.9 | 11.2 | 9.6 | 13.8 |
| \$10,000 + | 26.3 | 28.0 | 23.9 | 17.1 | 42.9 | 40.8 | 43.8 | 44.9 | 17.9 | 47.5 | 22.7 | 16.6 | 32.2 |
| Aid which must be repaid (loans, etc.) | | | | | | | | | | | | | |
| None | 49.6 | 49.5 | 49.7 | 55.9 | 40.7 | 43.7 | 38.7 | 38.2 | 48.8 | 52.9 | 41.3 | 44.2 | 36.9 |
| Less than \$1,000 | 3.6 | 3.9 | 3.2 | 4.2 | 3.4 | 2.8 | 3.6 | 4.0 | 3.5 | 2.0 | 6.7 | 6.8 | 6.5 |
| \$1,000–\$2,999 | 8.9 | 9.7 | 7.8 | 9.9 | 9.5 | 8.4 | 9.5 | 10.6 | 8.2 | 6.3 | 12.5 | 14.3 | 9.6 |
| \$3,000-\$5,999 | 15.9 | 15.6 | 16.3 | 14.3 | 17.4 | 14.7 | 19.4 | 19.4 | 16.8 | 14.5 | 15.2 | 16.8 | 12.8 |
| \$6,000-\$9,999 | 9.7 | 9.4 | 10.2 | 7.6 | 11.9 | 11.1 | 12.5 | 12.7 | 10.6 | 8.6 | 9.9 | 9.0 | 11.5 |
| \$10,000 + | 12.3 | 12.0 | 12.8 | 8.2 | 17.2 | 19.3 | 16.3 | 15.2 | 12.1 | 15.7 | 14.4 | 8.9 | 22.8 |
| Other than above | | | | | | | | | | | | | |
| None | 93.1 | 92.7 | 93.6 | 93.5 | 91.6 | 92.4 | 91.1 | 91.0 | 93.7 | 93.0 | 91.3 | 90.7 | 92.1 |
| Less than \$1,000 | 2.6 | 2.7 | 2.5 | 2.7 | 2.7 | 2.4 | 2.7 | 3.0 | 2.5 | 2.2 | 2.7 | 3.0 | 2.2 |
| \$1,000-\$2,999 | 1.5 | 1.6 | 1.4 | 1.5 | 1.8 | 1.5 | 2.0 | 2.0 | 1.5 | 1.3 | 2.5 | 2.7 | 2.1 |
| \$3,000–\$5,999 | 1.1 | 1.1 | 1.0 | 0.9 | 1.4 | 1.3 | 1.5 | 1.5 | 1.0 | 1.1 | 1.7 | 1.8 | 1.6 |
| \$6,000-\$9,999 | 0.5 | 0.5 | 0.5 | 0.4 | 0.8 | 0.6 | 0.9 | 0.9 | 0.5 | 0.5 | 0.2 | 0.3 | 0.2 |
| \$10,000 + | 1.2 | 1.4 | 1.1 | 1.1 | 1.7 | 1.7 | 1.8 | 1.6 | 0.8 | 1.9 | 1.6 | 1.5 | 1.7 |
| What is your <u>best estimate</u> of your parents' total | | | | | | | | | | | | | |
| income last year? | | | | | | | | | | | | | |
| Less than \$10,000 | 3.3 | 4.0 | 2.3 | 4.0 | 4.1 | 3.6 | 3.3 | 4.9 | 2.4 | 1.9 | 13.7 | 15.8 | 10.5 |
| \$10,000 to \$14,999 | 2.3 | 2.7 | 1.7 | 3.0 | 2.4 | 2.2 | 1.7 | 2.9 | 1.8 | 1.3 | 7.3 | 9.1 | 4.5 |
| \$15,000 to \$19,999 | 2.1 | 2.3 | 1.8 | 2.6 | 2.0 | 1.7 | 1.6 | 2.5 | 2.0 | 1.2 | 3.7 | 3.6 | 4.0 |
| \$20,000 to \$24,999 | 3.1 | 3.5 | 2.5 | 3.8 | 3.1 | 2.6 | 2.8 | 3.7 | 2.7 | 1.9 | 8.2 | 8.1 | 8.2 |
| \$25,000 to \$29,999 | 2.9 | 3.2 | 2.6 | 3.3 | 3.0 | 2.8 | 2.5 | 3.4 | 2.8 | 1.6 | 5.1 | 5.4 | 4.7 |
| \$30,000 to \$39,999 | 5.3 | 5.8 | 4.4 | 6.1 | 5.5 | 4.8 | 4.9 | 6.6 | 4.8 | 3.1 | 9.4 | 9.9 | 8.8 |
| \$40,000 to \$49,999 | 6.3 | 7.0 | 5.4 | 7.1 | 6.8 | 6.1 | 6.1 | 7.7 | 5.9 | 3.6 | 9.9 | 10.0 | 9.8 |
| \$50,000 to \$59,999 | 7.8 | 8.6 | 6.8 | 8.6 | 8.5 | 7.8 | 8.2 | 9.4 | 7.1 | 5.3 | 9.1 | 9.4 | 8.8 8.9 |
| \$60,000 to \$74,999 \$75,000 to \$99,999 | 10.4 14.9 | 11.0 15.1 | 9.7 14.6 | 10.9 15.4 | 11.0 14.6 | 11.0 14.1 | 10.4 15.7 | 11.4 14.7 | 10.3 15.2 | 7.4 12.4 | 10.3 9.2 | 11.3 8.1 | 8.9 10.8 |
| \$100,000 to \$149,999 | 19.9 | 18.5 | 21.9 | 19.3 | 17.4 | 18.2 | 19.3 | 15.9 | 22.2 | 20.7 | 7.9 | 6.4 | 10.8 |
| \$150,000 to \$149,999 \$150,000 to \$199,999 | 8.7 | 7.7 | 10.1 | 7.6 | 7.8 | 8.7 | 9.0 | 6.4 | 9.7 | 11.4 | 2.9 | 2.1 | 4.1 |
| \$200,000 to \$199,999 \$200,000 to \$249,999 | 4.9 | 4.2 | 5.8 | 3.9 | 7.8 4.7 | 5.4 | 5.5 | 3.8 | 5.2 | 8.2 | 0.9 | 0.1 | 2.2 |
| \$250,000 to \$245,555 \$250,000 or more | 8.0 | 6.3 | 10.4 | 4.5 | 8.9 | 11.0 | 9.0 | 6.7 | 7.9 | 19.9 | 2.3 | 0.1 | 4.7 |
| Do you have any concern about your ability to | 3.0 | 3.3 | 10.7 | 1.5 | 3.3 | | 5.0 | 5.7 | ,.5 | | 2.5 | 3.0 | 7.7 |
| finance your college education? | | | | | | | | | | | | | |
| None (I am confident that I will have sufficient funds) | 40.1 | 41.4 | 38.2 | 43.0 | 39.3 | 40.0 | 39.3 | 38.6 | 37.5 | 40.8 | 30.3 | 30.5 | 30.2 |
| Some (but I probably will have enough funds) | 51.2 | 49.6 | 53.5 | 48.3 | 51.3 | 51.1 | 51.9 | 51.1 | 54.2 | 50.8 | 52.5 | 53.4 | 51.1 |
| Major (not sure I will have enough funds to complete | 31.2 | 75.0 | 33.3 | 70.5 | 51.5 | 31.1 | ٠٠ | 51.1 | J-1.2 | 50.0 | 32.3 | 55.7 | 31.1 |
| | | 1 | | | | | | | | | | 1 | |

| | All Bacc | | alaureate itutions | | | 4-year Coll | eges | | Unive | ersities | | ck College Universiti | |
|--|--------------|-----------|-----------------------|--------|---------|-------------|----------|-----------|--------|----------|----------|--------------------------|---------|
| | Institutions | 4-yr Coll | Universities | Public | Private | Nonsec | Catholic | Oth Relig | Public | Private | All HBCU | Public | Private |
| Your current religious preference: | | | | | | | | | | | | | |
| Baptist | 10.5 | 13.7 | 5.9 | 13.8 | 13.5 | 9.0 | 5.8 | 21.6 | 5.9 | 5.9 | 50.9 | 51.1 | 50.5 |
| Buddhist | 1.1 | 0.8 | 1.7 | 0.8 | 0.8 | 1.1 | 0.6 | 0.5 | 1.8 | 1.2 | 0.2 | 0.0 | 0.5 |
| Church of Christ | 5.3 | 6.2 | 3.9 | 6.2 | 6.2 | 5.8 | 4.2 | 7.5 | 4.4 | 1.9 | 12.9 | 16.1 | 8.0 |
| Eastern Orthodox | 0.7 | 0.6 | 0.7 | 0.7 | 0.5 | 0.6 | 8.0 | 0.3 | 0.7 | 1.1 | 0.1 | 0.0 | 0.2 |
| Episcopalian | 1.2 | 1.2 | 1.2 | 1.1 | 1.4 | 1.6 | 0.9 | 1.4 | 1.1 | 1.7 | 0.9 | 0.8 | 1.1 |
| Hindu ' | 0.9 | 0.4 | 1.5 | 0.3 | 0.5 | 0.7 | 0.5 | 0.2 | 1.3 | 2.2 | 0.1 | 0.2 | 0.1 |
| Jewish | 2.7 | 1.9 | 3.8 | 1.8 | 2.1 | 3.9 | 0.5 | 1.0 | 3.1 | 6.4 | 0.0 | 0.0 | 0.1 |
| LDS (Mormon) | 0.3 | 0.3 | 0.3 | 0.4 | 0.2 | 0.3 | 0.1 | 0.2 | 0.3 | 0.2 | 0.0 | 0.0 | 0.0 |
| Lutheran | 3.8 | 3.2 | 4.7 | 3.0 | 3.4 | 2.3 | 1.8 | 5.3 | 5.4 | 2.1 | 0.3 | 0.2 | 0.4 |
| Methodist | 4.3 | 4.5 | 4.2 | 4.4 | 4.5 | 3.4 | 2.2 | 6.8 | 4.5 | 2.9 | 3.9 | 3.4 | 4.7 |
| Muslim | 1.0 | 0.8 | 1.3 | 0.7 | 0.9 | 1.0 | 1.2 | 0.5 | 1.2 | 1.6 | 0.8 | 0.7 | 0.8 |
| Presbyterian | 2.9 | 2.7 | 3.1 | 2.5 | 3.1 | 2.3 | 1.5 | 4.6 | 2.9 | 3.5 | 0.6 | 0.3 | 1.1 |
| Quaker | 0.2 | 0.2 | 0.2 | 0.2 | 0.3 | 0.3 | 0.2 | 0.3 | 0.2 | 0.2 | 0.1 | 0.0 | 0.3 |
| Roman Catholic | 26.4 | 25.2 | 28.1 | 25.5 | 24.7 | 22.9 | 55.3 | 13.5 | 26.3 | 34.9 | 3.7 | 1.9 | 6.5 |
| Seventh Day Adventist | 0.2 | 0.3 | 0.2 | 0.3 | 0.2 | 0.3 | 0.2 | 0.2 | 0.2 | 0.2 | 0.8 | 0.9 | 0.7 |
| United Church of Christ/Congregational | 0.7 | 0.7 | 0.6 | 0.6 | 0.9 | 0.9 | 0.6 | 1.0 | 0.7 | 0.5 | 0.3 | 0.2 | 0.4 |
| Other Christian | 11.6 | 13.0 | 9.7 | 12.5 | 13.7 | 10.6 | 8.0 | 19.4 | 10.3 | 7.7 | 13.8 | 13.4 | 14.5 |
| Other Religion | 2.5 | 2.6 | 2.3 | 2.5 | 2.6 | 3.0 | 1.8 | 2.4 | 2.4 | 2.1 | 2.2 | 2.0 | 2.5 |
| None | 23.8 | 21.8 | 26.6 | 22.7 | 20.5 | 29.9 | 13.8 | 13.4 | 27.3 | 24.1 | 8.4 | 8.8 | 7.7 |
| Father's current religious preference: | | | | | | | | | | | | | |
| Baptist | 10.8 | 13.9 | 6.3 | 14.2 | 13.6 | 9.8 | 6.2 | 20.9 | 6.5 | 5.8 | 50.6 | 50.6 | 50.5 |
| Buddhist | 1.6 | 0.8 | 2.7 | 0.8 | 0.9 | 1.4 | 0.5 | 0.5 | 2.9 | 2.0 | 0.3 | 0.2 | 0.5 |
| Church of Christ | 5.5 | 6.4 | 4.3 | 6.6 | 6.2 | 6.3 | 4.4 | 6.8 | 4.9 | 2.1 | 12.0 | 15.1 | 7.4 |
| Eastern Orthodox | 0.8 | 0.8 | 0.9 | 0.8 | 0.7 | 0.9 | 1.0 | 0.4 | 0.8 | 1.2 | 0.1 | 0.0 | 0.3 |
| Episcopalian | 1.6 | 1.6 | 1.7 | 1.3 | 1.9 | 2.5 | 1.2 | 1.6 | 1.5 | 2.1 | 0.8 | 0.6 | 1.1 |
| Hindu | 1.1 | 0.5 | 1.9 | 0.4 | 0.6 | 0.9 | 0.6 | 0.3 | 1.7 | 2.8 | 0.2 | 0.2 | 0.1 |
| Jewish | 3.5 | 2.6 | 4.8 | 2.4 | 2.9 | 5.0 | 1.2 | 1.5 | 4.0 | 8.1 | 0.1 | 0.0 | 0.2 |
| LDS (Mormon) | 0.4 | 0.4 | 0.4 | 0.5 | 0.3 | 0.3 | 0.1 | 0.3 | 0.4 | 0.2 | 0.1 | 0.1 | 0.0 |
| Lutheran | 4.7 | 3.9 | 5.8 | 3.7 | 4.3 | 3.1 | 2.5 | 6.2 | 6.5 | 3.0 | 0.3 | 0.2 | 0.3 |
| Methodist | 5.1 | 5.2 | 5.1 | 5.2 | 5.1 | 3.9 | 2.8 | 7.3 | 5.5 | 3.5 | 4.0 | 3.3 | 5.1 |
| Muslim | 1.3 | 1.1 | 1.7 | 1.0 | 1.2 | 1.4 | 1.5 | 0.9 | 1.6 | 1.9 | 2.4 | 2.8 | 1.9 |
| Presbyterian | 3.5 | 3.4 | 3.6 | 3.1 | 3.8 | 3.2 | 1.9 | 5.2 | 3.4 | 4.3 | 0.6 | 0.3 | 1.1 |
| Quaker | 0.2 | 0.2 | 0.2 | 0.1 | 0.3 | 0.2 | 0.3 | 0.3 | 0.1 | 0.2 | 0.0 | 0.0 | 0.1 |
| Roman Catholic | 30.2 | 29.1 | 31.7 | 30.1 | 27.6 | 26.7 | 56.3 | 16.0 | 30.3 | 37.1 | 4.1 | 2.2 | 7.0 |
| Seventh Day Adventist | 0.3 | 0.3 | 0.2 | 0.4 | 0.3 | 0.3 | 0.4 | 0.3 | 0.3 | 0.2 | 0.4 | 0.5 | 0.4 |
| United Church of Christ/Congregational | 0.8 | 0.8 | 0.7 | 0.7 | 1.0 | 1.1 | 0.5 | 1.0 | 0.7 | 0.6 | 0.2 | 0.2 | 0.1 |
| Other Christian | 11.7 | 12.8 | 10.1 | 12.4 | 13.4 | 11.3 | 7.7 | 18.2 | 10.7 | 7.7 | 12.1 | 11.1 | 13.6 |
| Other Religion | 1.8 | 1.8 | 1.8 | 1.8 | 1.8 | 2.2 | 1.4 | 1.7 | 1.9 | 1.6 | 1.8 | 1.8 | 1.7 |
| None | 15.1 | 14.4 | 16.1 | 14.5 | 14.2 | 19.4 | 9.5 | 10.7 | 16.3 | 15.6 | 10.0 | 10.9 | 8.7 |

| | All Bacc | | alaureate itutions | | | 4-year Coll | eges | | Unive | ersities | | ck College Universiti | |
|---|--------------|-----------|-----------------------|--------------|--------------|-------------|--------------|--------------|--------|--------------|-------------|--------------------------|--------------|
| | Institutions | 4-yr Coll | Universities | Public | Private | Nonsec | Catholic | Oth Relig | Public | Private | All HBCU | Public | Private |
| Mother's current religious preference: | | | | | | | | | | | | | |
| Baptist | 11.3 | 14.7 | 6.7 | 14.7 | 14.6 | 10.4 | 6.6 | 22.5 | 6.8 | 6.1 | 53.6 | 53.8 | 53.2 |
| Buddhist | 1.7 | 0.8 | 2.9 | 0.8 | 0.8 | 1.3 | 0.5 | 0.4 | 3.1 | 2.0 | 0.2 | 0.0 | 0.4 |
| Church of Christ | 6.0 | 7.0 | 4.7 | 7.0 | 6.9 | 7.2 | 4.9 | 7.5 | 5.4 | 2.3 | 12.6 | 15.6 | 8.2 |
| Eastern Orthodox | 0.8 | 0.7 | 0.9 | 0.8 | 0.6 | 0.7 | 0.8 | 0.4 | 0.8 | 1.3 | 0.0 | 0.0 | 0.1 |
| Episcopalian | 1.8 | 1.8 | 1.8 | 1.6 | 2.1 | 2.6 | 1.2 | 1.9 | 1.7 | 2.3 | 1.1 | 1.0 | 1.3 |
| Hindu | 1.1 | 0.5 | 1.9 | 0.4 | 0.6 | 0.9 | 0.6 | 0.3 | 1.7 | 2.7 | 0.2 | 0.3 | 0.1 |
| Jewish | 3.3 | 2.4 | 4.6 | 2.2 | 2.7 | 4.8 | 0.9 | 1.4 | 3.9 | 7.4 | 0.0 | 0.0 | 0.1 |
| LDS (Mormon) | 0.4 | 0.4 | 0.4 | 0.6 | 0.3 | 0.3 | 0.0 | 0.3 | 0.4 | 0.2 | 0.0 | 0.0 | 0.0 |
| Lutheran | 4.8 | 4.0 | 5.9 | 3.8 | 4.1 | 2.9 | 2.4 | 6.2 | 6.7 | 2.9 | 0.2 | 0.2 | 0.3 |
| Methodist | 5.5 | 5.6 | 5.3 | 5.6 | 5.5 | 4.5 | 3.0 | 7.8 | 5.7 | 3.8 | 4.0 | 3.2 | 5.2 |
| Muslim | 1.1 | 0.9 | 1.5 | 0.8 | 1.0 | 1.1 | 1.3 | 0.6 | 1.4 | 1.8 | 1.0 | 1.1 | 1.0 |
| Presbyterian | 3.7 | 3.6 | 3.9 | 3.4 | 4.0 | 3.5 | 1.9 | 5.3 | 3.7 | 4.7 | 0.7 | 0.2 | 1.4 |
| Ouaker | 0.2 | 0.2 | 0.2 | 0.2 | 0.3 | 0.5 | 0.3 | 0.2 | 0.2 | 0.3 | 0.1 | 0.0 | 0.2 |
| Roman Catholic | 31.8 | 30.3 | 33.9 | 31.2 | 29.0 | 28.4 | 59.4 | 16.4 | 32.1 | 40.4 | 4.2 | 2.3 | 7.1 |
| Seventh Day Adventist | 0.3 | 0.3 | 0.3 | 0.4 | 0.3 | 0.3 | 0.3 | 0.2 | 0.3 | 0.2 | 0.8 | 0.8 | 0.6 |
| United Church of Christ/Congregational | 0.9 | 0.9 | 0.8 | 0.8 | 1.2 | 1.3 | 0.7 | 1.1 | 0.9 | 0.6 | 0.3 | 0.2 | 0.5 |
| Other Christian | 12.5 | 13.8 | 10.7 | 13.4 | 14.3 | 12.3 | 8.2 | 19.0 | 11.4 | 8.2 | 13.3 | 13.1 | 13.7 |
| Other Religion | 1.9 | 1.9 | 2.0 | 1.9 | 1.9 | 2.3 | 1.3 | 1.6 | 2.0 | 1.7 | 2.2 | 2.3 | 2.1 |
| None | 10.8 | 10.2 | 11.6 | 10.4 | 10.0 | 14.7 | 5.9 | 6.8 | 11.8 | 11.1 | 5.4 | 5.9 | 4.5 |
| For the activities below, indicate which ones you | 10.0 | 10.2 | 11.0 | 10.7 | 10.0 | 1 7.7 | 3.5 | 0.0 | 11.0 | | 3.4 | 3.3 | 7.5 |
| "frequently" or "occasionally" did during the | | | | | | | | | | | | | |
| past year: | | | | | | | | | | | | | |
| Attended a religious service | 72.6 | 73.3 | 71.5 | 71.6 | 75.7 | 65.7 | 81.9 | 83.8 | 70.4 | 75.7 | 87.3 | 85.3 | 90.3 |
| Was bored in class* | 39.9 | 39.1 | 40.9 | 39.8 | 38.3 | 38.1 | 36.7 | 39.0 | 41.1 | 73.7 39.9 | 32.7 | 31.5 | 34.5 |
| Participated in political demonstrations | 26.0 | 26.0 | 26.0 | 24.7 | 27.6 | 27.5 | 27.2 | 27.9 | 25.5 | 28.0 | 39.9 | 36.8 | 34.3 44.7 |
| Tutored another student | 52.2 | 47.9 | 58.5 | 48.2 | 47.4 | 47.2 | 48.3 | 47.3 | 56.1 | 67.6 | 57.3 | 54.1 | 62.2 |
| Studied with other students | 84.2 | 82.6 | 86.6 | 82.1 | 83.4 | 82.9 | 46.3 84.3 | 47.3 83.5 | 86.1 | 88.1 | 85.3 | 85.6 | 84.8 |
| | 21.2 | 22.0 | 20.0 | 20.2 | 24.5 | 23.9 | 19.2 | 27.5 | 19.1 | 23.5 | 23.3 | 23.2 | 23.4 |
| Was a guest in a teacher's home | 4.6 | 5.1 | 3.7 | 5.7 | 4.4 | 5.1 | 4.2 | 3.6 | 3.9 | 3.0 | 23.3 | 23.2 | 23.4 |
| Smoked cigarettes* Drank beer | 4.6 | 45.8 | 45.3 | 44.7 | 4.4 47.3 | 53.7 | 53.5 | 3.0 37.7 | 44.1 | 49.9 | 19.9 | 20.3 | 19.3 |
| | 45.0 | 45.6 | 45.5 44.4 | 44.7 44.5 | 47.3 47.4 | 53.7 | 55.5 50.9 | 37.7 39.3 | 43.1 | 49.9 | 37.2 | 37.6 | 36.5 |
| Drank wine or liquor Felt overwhelmed by all I had to do* | 15.9 | 16.6 | 44.4 15.0 | 15.9 | 47.4 17.5 | 17.5 | 16.5 | 39.3 17.8 | 14.7 | 16.5 | 17.0 | 15.8 | 36.3 18.7 |
| | | 5.2 | | | 5.5 | | | | 4.1 | | | | 8.0 |
| Felt depressed* | 4.7 81.3 | 79.2 | 4.1 84.3 | 5.0 77.0 | 82.2 | 5.4 80.5 | 4.7 83.4 | 5.8 83.4 | 82.8 | 4.5 89.7 | 7.5 79.0 | 7.2 76.3 | 83.1 |
| Performed volunteer work | 47.5 | 45.2 | 64.3 50.7 | 45.5 | 62.2 44.8 | 44.8 | 65.4 40.7 | 65.4 46.7 | 49.9 | 54.0 | 42.5 | 40.3 | 45.7 |
| Played a musical instrument Asked a teacher for advice after class* | 24.3 | 24.5 | 24.0 | 23.2 | 26.2 | 26.5 | 40.7 25.5 | 26.3 | 22.9 | 28.3 | 33.5 | 32.1 | 45.7 35.6 |
| | 24.3 | | 20.3 | 19.1 | | | | 20.3 | 19.1 | 26.5 24.9 | 28.6 | | 32.7 |
| Voted in a student election* | 20.1 | 20.0 | 20.3 | 19.1 | 21.1 | 20.4 | 21.6 | 21.7 | 19.1 | 24.9 | 28.6 | 25.9 | 32.7 |
| Socialized with someone of another racial/ethnic | C7 F | 67.2 | C0 0 | C7.0 | C7 A | C7 7 | CC 0 | C7 7 | CC C | 72.2 | C7 2 | C2 0 | 74.2 |
| group* | 67.5 | 67.2 | 68.0 | 67.0 | 67.4 | 67.7 | 66.0 | 67.7 | 66.6 | 73.2 | 67.3 | 62.9 | 74.3 |
| Came late to class | 59.5 | 59.6 | 59.3 | 60.3 | 58.6 | 60.0 | 57.1 | 57.7 | 59.0 | 60.2 | 63.3 | 63.5 | 63.0 |
| Used the Internet: | 71.4 | CO 1 | 75.4 | CC F | 70.2 | 71.4 | 72.4 | 67.0 | 72.0 | 01.2 | C0.0 | CF 4 | 711 |
| For research or homework* | 71.1 | 68.1 | 75.4 | 66.5 | 70.3 | 71.4 | 73.1 | 67.8 | 73.9 | 81.2 | 68.8 | 65.4 | 74.1 |
| To read news sites* | 46.2 | 43.4 | 50.2 | 42.4 | 44.9 | 47.7 | 46.4 | 41.2 | 48.1 | 58.6 | 42.6 | 38.8 | 48.5 |
| To read blogs* | 23.1 | 22.2 | 24.4 | 21.4 | 23.3 | 24.5 | 22.9 | 22.1 | 23.7 | 26.9 | 27.8 | 25.5 | 31.3 |
| To blog* | 11.5 | 11.8 | 11.0 | 11.6 | 12.1 | 11.6 | 11.8 | 12.9 | 10.9 | 11.2 | 17.5 | 17.1 | 18.0 |
| *responses for "frequently" only | | | | | | | | | | | | | |

| | All Bacc | | alaureate itutions | | | 4-year Coll | eges | | Unive | ersities | | ck College Universit | |
|--|--|--|--|--|--|--|--|--|--|--|--|--|--|
| | Institutions | 4-yr Coll | Universities | Public | Private | Nonsec | Catholic | Oth Relig | Public | Private | All HBCU | Public | Private |
| For the activities below, indicate which ones you "frequently" or "occasionally" did during the past year: Performed community service as part of a class Discussed religion* Discussed politics* Skipped school/class* | 55.1 29.2 35.7 2.7 | 54.8 28.6 33.1 2.9 | 55.6 30.1 39.6 2.4 | 51.9 26.7 32.4 2.8 | 58.7 31.2 34.0 3.1 | 57.1 27.5 34.2 3.2 | 64.5 31.7 34.9 2.6 | 57.9 35.1 33.4 3.1 | 54.2 28.1 37.7 2.4 | 61.0 37.5 47.2 2.7 | 56.9 28.0 26.4 4.7 | 52.1 23.6 20.7 3.9 | 64.2 34.8 35.2 5.9 |
| *responses for "frequently" only | | | | | | | | | | | | | |
| Student rated self as "Highest 10%" or "Above Average" as compared with the average person their age: Academic ability Artistic ability Computer skills Cooperativeness Creativity Drive to achieve Emotional health Leadership ability Mathematical ability Physical health Popularity Public speaking ability Self-confidence (intellectual) Self-confidence (social) Self-understanding Spirituality Understanding of others Writing ability Ability to see the world from someone else's perspective Tolerance of others with different beliefs Openness to having my own views challenged Ability to discuss and negotiate controversial issues | 73.6 27.4 48.8 73.4 56.0 73.0 62.4 65.8 54.0 67.8 47.1 41.5 69.4 57.8 63.5 37.8 65.3 44.2 | 66.4 27.7 45.7 72.2 55.8 71.2 60.9 65.5 46.5 67.9 47.4 40.4 67.0 58.4 63.0 39.0 65.1 42.2 | 83.9 26.9 53.4 75.0 56.2 75.6 64.5 66.2 64.8 67.7 46.8 43.2 72.9 57.0 64.2 36.1 65.6 47.2 | 65.8 27.0 46.4 71.8 54.6 70.0 60.4 64.7 46.9 67.4 46.1 39.4 66.3 58.5 62.8 38.2 64.4 41.4 | 67.3 28.8 44.8 72.8 57.5 72.9 61.7 66.6 46.1 68.6 49.1 41.7 68.0 58.3 63.4 40.1 66.0 43.2 | 68.1 32.7 46.0 71.6 60.7 72.2 60.6 65.1 46.6 66.1 41.5 67.3 56.2 63.2 34.1 65.9 44.4 | 68.1 23.2 45.0 75.2 53.6 73.0 62.5 66.3 45.7 71.5 51.3 41.6 66.0 59.3 61.4 38.8 65.6 43.2 | 66.0 27.0 43.4 73.2 55.7 73.5 62.5 68.4 45.7 69.9 49.3 42.0 69.7 60.1 64.5 47.1 66.2 41.8 | 82.2 26.2 53.1 74.5 55.2 74.1 63.7 64.6 63.6 40.7 71.4 56.6 63.1 34.7 64.4 44.5 | 90.3 29.6 54.4 76.9 59.7 81.3 67.5 72.3 69.3 68.9 51.3 52.7 78.9 58.5 68.8 41.2 70.3 57.7 74.4 79.9 67.8 78.0 | 62.3 34.5 50.0 69.8 66.3 81.6 61.0 74.1 41.0 67.8 57.2 45.6 78.4 74.2 55.8 67.5 46.5 | 57.5 33.1 48.5 66.5 64.9 79.8 58.6 71.7 38.9 66.7 54.2 42.2 76.6 72.0 73.2 55.9 65.6 43.4 58.4 62.4 61.8 65.3 | 69.6 36.6 52.2 74.9 68.4 84.5 64.6 77.7 44.3 69.5 61.8 50.7 81.4 75.6 75.8 55.6 70.5 51.4 |
| Ability to work cooperatively with diverse people | 78.0 | 76.3 | 80.5 | 76.2 | 76.4 | 77.1 | 76.7 | 75.5 | 79.5 | 84.3 | 76.0 | 72.7 | 81.1 |
| What is the highest level of formal education obtained by your <u>father?</u> Grammar school or less Some high school High school graduate Postsecondary school other than college Some college College degree Some graduate school Graduate degree | 3.6 4.6 17.8 2.9 14.0 30.1 2.1 24.8 | 4.1 5.2 20.8 3.2 15.2 28.5 1.9 21.1 | 3.0 3.5 13.6 2.6 12.3 32.5 2.5 30.0 | 4.7 5.7 21.1 3.4 16.1 28.5 1.7 18.8 | 3.2 4.6 20.3 2.9 13.9 28.6 2.1 24.3 | 3.2 4.1 18.3 2.9 12.8 29.3 2.1 27.4 | 4.0 4.1 19.4 3.3 14.8 29.9 2.2 22.3 | 3.0 5.3 22.8 2.9 14.8 27.2 2.1 21.8 | 3.3 3.8 14.8 2.7 13.1 33.1 2.3 26.8 | 2.0 2.4 9.0 2.1 9.4 29.9 3.0 42.2 | 6.4 10.0 30.7 3.5 19.9 17.9 0.9 | 6.9 11.4 33.8 3.9 19.9 15.9 0.2 8.1 | 5.6 7.8 25.9 2.8 20.0 21.0 2.0 14.9 |

| | All Bacc | | laureate itutions | | 4 | 1-year Coll | eges | | Unive | ersities | | ck College Universit | |
|--|--------------|-----------|----------------------|--------|---------|-------------|----------|-----------|--------|----------|----------|-------------------------|---------|
| | Institutions | 4-yr Coll | Universities | Public | Private | Nonsec | Catholic | Oth Relig | Public | Private | All HBCU | Public | Private |
| What is the highest level of formal education | | | | | | | | | | | | | |
| obtained by your <u>mother</u> ? | | | | | | | | | | | | | |
| Grammar school or less | 3.3 | 3.6 | 2.8 | 4.3 | 2.8 | 2.4 | 3.4 | 3.0 | 3.1 | 1.8 | 6.4 | 7.1 | 5.2 |
| Some high school | 3.2 | 3.5 | 2.7 | 4.0 | 2.8 | 2.6 | 2.8 | 3.2 | 2.9 | 1.8 | 5.1 | 5.6 | 4.3 |
| High school graduate | 16.8 | 19.1 | 13.6 | 19.4 | 18.6 | 16.7 | 18.8 | 20.6 | 14.7 | 9.5 | 21.2 | 22.0 | 20.1 |
| Postsecondary school other than college | 3.2 | 3.4 | 2.9 | 3.3 | 3.4 | 3.4 | 3.7 | 3.3 | 3.1 | 2.2 | 3.4 | 3.7 | 2.9 |
| Some college | 15.9 | 16.9 | 14.5 | 17.9 | 15.6 | 14.5 | 15.4 | 16.8 | 15.4 | 11.1 | 21.7 | 22.9 | 19.9 |
| College degree | 35.1 | 33.1 | 38.0 | 32.5 | 33.9 | 34.1 | 34.5 | 33.4 | 37.7 | 38.9 | 26.3 | 25.7 | 27.2 |
| Some graduate school | 2.8 | 2.5 | 3.2 | 2.2 | 2.8 | 3.0 | 2.6 | 2.7 | 3.0 | 4.0 | 2.1 | 1.7 | 2.9 |
| Graduate degree | 19.7 | 17.9 | 22.3 | 16.3 | 20.1 | 23.5 | 18.9 | 17.0 | 20.0 | 30.6 | 13.7 | 11.2 | 17.5 |
| During the past year, did you "frequently": | | | | | | | | | | | | | |
| Ask questions in class | 50.0 | 48.7 | 52.0 | 47.4 | 50.4 | 51.2 | 49.5 | 50.0 | 50.0 | 59.7 | 53.4 | 51.0 | 57.1 |
| Support your opinions with a logical argument | 60.9 | 57.1 | 66.3 | 56.6 | 57.9 | 60.9 | 56.4 | 55.3 | 64.1 | 75.0 | 52.2 | 46.3 | 61.2 |
| Seek solutions to problems and explain them to others | 50.7 | 47.0 | 56.0 | 46.9 | 47.1 | 49.5 | 45.2 | 45.4 | 53.4 | 65.7 | 45.8 | 42.6 | 50.6 |
| Revise your papers to improve your writing | 36.6 | 34.8 | 39.3 | 32.8 | 37.5 | 39.1 | 37.8 | 35.7 | 37.3 | 46.9 | 40.7 | 38.7 | 43.8 |
| Evaluate the quality or reliability of information you | | | | | | | | | | | | | |
| received | 37.1 | 34.4 | 40.9 | 33.9 | 35.2 | 37.5 | 33.6 | 33.4 | 38.7 | 48.9 | 37.3 | 34.2 | 41.9 |
| Take a risk because you feel you have more to gain | 42.9 | 43.0 | 42.7 | 43.3 | 42.7 | 43.1 | 43.2 | 42.0 | 41.8 | 45.9 | 46.4 | 45.3 | 47.9 |
| Seek alternative solutions to a problem | 45.4 | 43.8 | 47.6 | 44.1 | 43.5 | 44.4 | 43.2 | 42.6 | 46.4 | 52.2 | 45.8 | 42.6 | 50.7 |
| Look up scientific research articles and resources | 23.5 | 21.1 | 27.0 | 20.9 | 21.4 | 23.0 | 21.6 | 19.7 | 25.7 | 32.0 | 21.9 | 22.0 | 21.9 |
| Explore topics on your own, even though it was not | | | | | | | | | | | | | |
| required for a class | 34.6 | 32.5 | 37.7 | 32.2 | 32.7 | 35.9 | 30.2 | 30.4 | 35.9 | 44.3 | 29.3 | 26.7 | 33.3 |
| Accept mistakes as part of the learning process | 50.2 | 49.2 | 51.6 | 49.5 | 48.9 | 49.0 | 47.3 | 49.5 | 51.1 | 53.7 | 54.4 | 51.5 | 58.8 |
| Seek feedback on your academic work | 40.3 | 39.3 | 41.9 | 38.1 | 41.0 | 42.5 | 40.2 | 39.7 | 39.9 | 49.3 | 47.7 | 45.1 | 51.8 |
| Take notes during class | 52.1 | 51.4 | 53.1 | 49.0 | 54.7 | 53.8 | 58.3 | 54.1 | 51.3 | 60.0 | 64.9 | 62.8 | 68.1 |
| Work with other students on class assignments | 48.2 | 46.4 | 50.9 | 46.5 | 46.2 | 45.5 | 47.2 | 46.5 | 50.3 | 53.1 | 53.1 | 51.8 | 55.2 |

| | All Bacc | | | | | Unive | ersities | | ck College Universiti | | | | |
|--|--------------|-----------|--------------|--------|---------|------------|------------|-----------|--------------------------|---------|----------|--------|---------|
| | Institutions | 4-yr Coll | Universities | Public | Private | Nonsec | Catholic | Oth Relig | Public | Private | All HBCU | Public | Private |
| Your probable career occupation: | | - | | | | | | | | | | | |
| Accountant or actuary | 2.8 | 2.9 | 2.6 | 2.6 | 3.3 | 3.0 | 5.2 | 2.8 | 2.7 | 2.3 | 3.6 | 3.9 | 3.2 |
| Actor or entertainer | 1.3 | 1.6 | 0.9 | 1.7 | 1.4 | 1.4 | 0.9 | 1.6 | 0.8 | 1.1 | 2.1 | 2.1 | 2.1 |
| Architect or urban planner | 1.0 | 0.8 | 1.2 | 0.9 | 0.7 | 0.9 | 0.6 | 0.6 | 1.4 | 0.8 | 1.5 | 2.1 | 0.6 |
| Artist | 2.1 | 2.9 | 0.8 | 1.8 | 4.5 | 8.6 | 0.8 | 1.7 | 0.9 | 0.6 | 1.4 | 1.3 | 1.5 |
| Business (clerical) | 0.7 | 0.8 | 0.6 | 0.7 | 0.9 | 0.8 | 1.1 | 0.9 | 0.7 | 0.6 | 1.1 | 1.1 | 1.0 |
| Business executive (management, administrator) | 8.6 | 8.0 | 9.4 | 6.8 | 9.7 | 10.1 | 11.0 | 8.6 | 8.4 | 13.0 | 8.0 | 8.5 | 7.2 |
| Business owner or proprietor | 3.9 | 4.1 | 3.5 | 3.7 | 4.8 | 5.0 | 5.1 | 4.4 | 3.4 | 3.9 | 6.5 | 5.0 | 8.7 |
| Business salesperson or buyer | 0.9 | 0.8 | 0.9 | 0.8 | 0.9 | 0.9 | 1.6 | 0.7 | 1.0 | 0.5 | 0.6 | 0.5 | 0.7 |
| Clergy (minister, priest) | 0.3 | 0.4 | 0.1 | 0.2 | 0.7 | 0.2 | 0.2 | 1.5 | 0.1 | 0.3 | 0.4 | 0.3 | 0.7 |
| Clergy (other religious) | 0.1 | 0.1 | 0.0 | 0.1 | 0.2 | 0.1 | 0.0 | 0.5 | 0.0 | 0.1 | 0.1 | 0.0 | 0.2 |
| Clinical psychologist | 0.7 | 0.8 | 0.5 | 0.8 | 0.8 | 0.6 | 0.8 | 0.9 | 0.5 | 0.5 | 1.0 | 1.4 | 0.6 |
| College administrator/staff | 0.7 | 0.0 | 0.5 | 0.0 | 0.0 | 0.0 | 0.0 | 0.5 | 0.1 | 0.5 | 0.2 | 0.2 | 0.0 |
| College teacher | 0.6 | 0.6 | 0.6 | 0.4 | 0.1 | 0.9 | 0.3 | 0.9 | 0.1 | 0.1 | 0.2 | 0.2 | 0.1 |
| Computer programmer or analyst | 3.3 | 3.3 | 3.4 | 3.6 | 2.8 | 2.7 | 2.5 | 3.1 | 3.7 | 2.0 | 5.7 | 5.2 | 6.5 |
| Conservationist or forester | 0.3 | 0.4 | 0.3 | 0.4 | 0.4 | 0.4 | 0.1 | 0.5 | 0.3 | 0.1 | 0.1 | 0.1 | 0.0 |
| Dentist (including orthodontist) | 1.1 | 0.4 | 1.3 | 1.0 | 0.4 | 0.4 | 1.4 | 0.5 | 1.3 | 1.3 | 1.4 | 1.4 | 1.4 |
| Dietitian or nutritionist | 0.2 | 0.9 | 0.2 | 0.2 | 0.8 | 0.3 | 0.2 | 0.9 | 0.2 | 0.1 | 0.2 | 0.3 | 0.1 |
| Engineer | 13.6 | 8.5 | 20.9 | 10.4 | 5.9 | 6.7 | 5.6 | 5.1 | 22.7 | 13.9 | 8.6 | 9.4 | 7.4 |
| Farmer or rancher | 0.5 | 0.5 | 0.5 | 0.5 | 0.3 | 0.3 | 0.1 | 0.5 | 0.6 | | 0.0 | 0.2 | 0.1 |
| | | | | | | | | | | 0.2 | | | |
| Foreign service worker (including diplomat) | 0.5 | 0.4 | 0.6 | 0.3 | 0.6 | 0.7 0.0 | 0.4 | 0.5 | 0.4 | 1.6 | 0.3 | 0.0 | 0.7 |
| Homemaker (full-time) | 0.0 | 0.0 | 0.0 | 0.0 | 0.0 | | 0.0 0.1 | 0.0 | 0.0 0.0 | 0.0 | 0.0 | 0.0 | 0.1 |
| Interior decorator (including designer) | 0.1 | 0.1 | 0.0 | 0.1 | 0.1 | 0.2 | | 0.0 | | 0.0 | 0.1 | 0.1 | 0.0 |
| Lab technician or hygienist | 0.1 | 0.1 | 0.1 | 0.1 | 0.1 | 0.0 | 0.1 | 0.2 | 0.1 | 0.1 | 0.1 | 0.1 | 0.1 |
| Law enforcement officer | 2.2 | 3.3 | 0.8 | 3.8 | 2.6 | 2.2 | 2.6 | 2.9 | 0.9 | 0.3 | 2.9 | 3.5 | 2.2 |
| Lawyer (attorney) or judge | 3.6 | 3.2 | 4.2 | 2.7 | 4.0 | 4.2 | 4.4 | 3.7 | 3.5 | 6.9 | 5.9 | 4.1 | 8.6 |
| Military service (career) | 3.3 | 4.8 | 1.3 | 7.6 | 1.0 | 0.9 | 1.1 | 1.0 | 1.4 | 1.1 | 1.2 | 1.2 | 1.2 |
| Musician (performer, composer) | 2.1 | 2.5 | 1.5 | 2.7 | 2.2 | 1.6 | 1.3 | 3.3 | 1.5 | 1.3 | 3.9 | 4.6 | 2.9 |
| Nurse | 0.9 | 1.1 | 0.6 | 1.2 | 1.1 | 0.4 | 3.0 | 1.1 | 0.7 | 0.3 | 0.9 | 0.9 | 0.7 |
| Optometrist | 0.2 | 0.2 | 0.2 | 0.2 | 0.2 | 0.1 | 0.2 | 0.2 | 0.2 | 0.1 | 0.0 | 0.0 | 0.1 |
| Pharmacist | 1.6 | 1.5 | 1.7 | 1.2 | 2.0 | 1.8 | 2.4 | 2.0 | 1.7 | 1.7 | 2.5 | 1.1 | 4.6 |
| Physician | 6.2 | 4.3 | 8.8 | 3.3 | 5.6 | 4.5 | 8.0 | 5.7 | 7.8 | 12.8 | 5.7 | 3.3 | 9.4 |
| Policymaker/Government | 1.3 | 1.1 | 1.6 | 1.0 | 1.3 | 1.3 | 1.6 | 1.3 | 1.2 | 3.2 | 0.7 | 0.4 | 1.1 |
| School counselor | 0.1 | 0.2 | 0.1 | 0.1 | 0.2 | 0.2 | 0.2 | 0.2 | 0.1 | 0.0 | 0.2 | 0.2 | 0.2 |
| School principal or superintendent | 0.1 | 0.1 | 0.0 | 0.1 | 0.1 | 0.0 | 0.0 | 0.1 | 0.0 | 0.0 | 0.3 | 0.4 | 0.2 |
| Scientific researcher | 2.3 | 1.9 | 2.7 | 1.7 | 2.3 | 2.6 | 1.6 | 2.3 | 2.6 | 3.2 | 1.2 | 1.2 | 1.3 |
| Social, welfare, or recreation worker | 0.3 | 0.4 | 0.2 | 0.4 | 0.4 | 0.2 | 0.4 | 0.5 | 0.3 | 0.1 | 0.8 | 1.1 | 0.4 |
| Therapist (physical, occupational, speech) | 2.2 | 2.8 | 1.3 | 2.7 | 2.8 | 1.9 | 3.4 | 3.6 | 1.5 | 0.5 | 3.7 | 4.8 | 2.1 |
| Teacher or administrator (elementary) | 0.9 | 1.3 | 0.3 | 1.4 | 1.2 | 0.7 | 1.2 | 1.8 | 0.4 | 0.1 | 1.3 | 1.6 | 0.8 |
| Teacher or administrator (secondary) | 4.2 | 5.6 | 2.2 | 6.2 | 4.9 | 3.0 | 4.9 | 7.0 | 2.5 | 1.2 | 3.5 | 4.2 | 2.4 |
| Veterinarian | 0.5 | 0.5 | 0.4 | 0.5 | 0.6 | 0.7 | 0.2 | 0.6 | 0.5 | 0.2 | 0.6 | 0.6 | 0.5 |
| Writer or journalist | 1.8 | 1.8 | 1.7 | 1.7 | 2.0 | 2.1 | 1.9 | 2.0 | 1.7 | 1.9 | 1.5 | 1.5 | 1.4 |
| Skilled trades | 0.4 | 0.5 | 0.3 | 0.6 | 0.4 | 0.3 | 0.4 | 0.5 | 0.3 | 0.2 | 0.3 | 0.3 | 0.2 |
| Laborer (unskilled) | 0.5 | 0.5 | 0.4 | 0.6 | 0.4 | 0.4 | 0.6 | 0.4 | 0.5 | 0.2 | 0.1 | 0.2 | 0.0 |
| Semi-skilled worker | 0.3 | 0.3 | 0.3 | 0.4 | 0.3 | 0.3 | 0.2 | 0.2 | 0.3 | 0.2 | 0.2 | 0.2 | 0.2 |
| Unemployed | 1.2 | 1.3 | 1.1 | 1.3 | 1.4 | 1.5 | 1.2 | 1.3 | 1.1 | 1.0 | 2.6 | 3.2 | 1.6 |
| Other | 7.1 | 8.0 | 5.9 | 7.8 | 8.3 | 8.7 | 6.2 | 8.6 | 6.3 | 4.7 | 7.7 | 8.4 | 6.6 |
| Undecided | 14.0 | 14.3 | 13.7 | 13.9 | 14.8 | 15.8 | 14.7 | 13.7 | 13.4 | 14.7 | 9.1 | 9.7 | 8.3 |

| | All Bacc | | | | | | Unive | ersities | | ck College Universiti | | | |
|--|--------------|------------|--------------|------------|------------|------------|------------|-----------|------------|--------------------------|----------|------------|------------|
| | Institutions | 4-yr Coll | Universities | Public | Private | Nonsec | Catholic | Oth Relig | Public | Private | All HBCU | Public | Private |
| Your <u>father's</u> occupation: | | | | | | | | | | | | | |
| Accountant or actuary | 2.9 | 2.5 | 3.6 | 2.4 | 2.6 | 2.4 | 3.8 | 2.4 | 3.5 | 3.8 | 1.1 | 0.7 | 1.7 |
| Actor or entertainer | 0.1 | 0.1 | 0.1 | 0.1 | 0.2 | 0.2 | 0.1 | 0.1 | 0.1 | 0.1 | 0.1 | 0.1 | 0.2 |
| Architect or urban planner | 1.1 | 1.0 | 1.1 | 1.0 | 1.0 | 1.1 | 0.9 | 1.1 | 1.1 | 1.1 | 0.5 | 0.5 | 0.5 |
| Artist | 0.4 | 0.5 | 0.3 | 0.3 | 0.7 | 1.1 | 0.2 | 0.6 | 0.3 | 0.3 | 0.3 | 0.3 | 0.4 |
| Business (clerical) | 1.5 | 1.5 | 1.4 | 1.6 | 1.5 | 1.7 | 1.6 | 1.2 | 1.5 | 1.2 | 2.6 | 3.1 | 1.8 |
| Business executive (management, administrator) | 11.9 | 11.0 | 13.3 | 10.0 | 12.2 | 13.2 | 13.5 | 10.5 | 12.4 | 16.6 | 6.4 | 5.5 | 7.8 |
| Business owner or proprietor | 8.4 | 8.3 | 8.5 | 8.0 | 8.7 | 9.3 | 8.6 | 8.2 | 8.2 | 9.7 | 4.8 | 3.4 | 6.7 |
| Business salesperson or buyer | 4.8 | 4.7 | 5.0 | 4.6 | 4.7 | 4.4 | 6.1 | 4.4 | 5.2 | 4.4 | 2.5 | 2.4 | 2.6 |
| Clergy (minister, priest) | 0.7 | 0.8 | 0.5 | 0.5 | 1.2 | 0.7 | 0.1 | 2.2 | 0.5 | 0.6 | 1.4 | 1.3 | 1.5 |
| Clergy (other religious) | 0.7 | 0.0 | 0.1 | 0.5 | 0.2 | 0.7 | 0.2 | 0.4 | 0.1 | 0.0 | 0.0 | 0.0 | 0.0 |
| Clinical psychologist | 0.1 | 0.1 | 0.1 | 0.1 | 0.2 | 0.1 | 0.1 | 0.4 | 0.1 | 0.1 | 0.0 | 0.0 | 0.0 |
| College administrator/staff | 0.1 | 0.1 | 0.3 | 0.1 | 0.1 | 0.1 | 0.1 | 0.1 | 0.1 | 0.4 | 0.1 | 0.1 | 0.1 |
| College teacher | 0.5 | 0.5 | 0.5 | 0.3 | 1.0 | 1.1 | 0.5 | 1.1 | 0.3 | 1.4 | 0.3 | 0.4 | 0.3 |
| | 3.7 | 3.3 | 4.2 | 3.7 | 2.9 | 3.1 | 2.6 | 2.9 | 4.3 | 3.6 | 1.3 | 0.5 | 2.6 |
| Computer programmer or analyst | | | | | | | | | | | | | |
| Conservationist or forester | 0.2 0.5 | 0.2 0.4 | 0.1 0.8 | 0.2 0.3 | 0.2 0.5 | 0.2 0.4 | 0.1 0.7 | 0.1 | 0.2 0.7 | 0.1 | 0.1 | 0.1 0.1 | 0.0 0.4 |
| Dentist (including orthodontist) | | | | | | | | 0.4 | 0.7 | 1.1 | 0.2 | | |
| Dietitian or nutritionist | 0.1 | 0.1 | 0.1 | 0.1 | 0.1 | 0.1 | 0.1 | 0.2 | | 0.1 | 0.3 | 0.4 | 0.1 |
| Engineer | 8.8 | 7.8 | 10.4 | 8.6 | 6.5 | 6.6 | 7.0 | 6.3 | 10.8 | 8.6 | 6.9 | 7.6 | 5.9 |
| Farmer or rancher | 1.1 | 0.9 | 1.5 | 0.8 | 1.0 | 0.8 | 0.5 | 1.4 | 1.8 | 0.5 | 0.4 | 0.5 | 0.3 |
| Foreign service worker (including diplomat) | 0.1 | 0.1 | 0.1 | 0.1 | 0.1 | 0.2 | 0.1 | 0.1 | 0.1 | 0.2 | 0.0 | 0.0 | 0.1 |
| Homemaker (full-time) | 0.4 | 0.4 | 0.3 | 0.3 | 0.4 | 0.4 | 0.4 | 0.5 | 0.4 | 0.3 | 0.3 | 0.3 | 0.4 |
| Interior decorator (including designer) | 0.1 | 0.1 | 0.1 | 0.1 | 0.0 | 0.0 | 0.0 | 0.1 | 0.1 | 0.1 | 0.1 | 0.1 | 0.1 |
| Lab technician or hygienist | 0.3 | 0.3 | 0.4 | 0.3 | 0.3 | 0.2 | 0.4 | 0.3 | 0.4 | 0.3 | 0.1 | 0.0 | 0.3 |
| Law enforcement officer | 1.8 | 2.2 | 1.3 | 2.4 | 1.9 | 2.0 | 2.4 | 1.7 | 1.3 | 1.2 | 1.9 | 1.7 | 2.1 |
| Lawyer (attorney) or judge | 2.6 | 2.2 | 3.1 | 1.7 | 2.9 | 3.4 | 3.1 | 2.2 | 2.4 | 5.8 | 0.9 | 0.6 | 1.3 |
| Military service (career) | 1.8 | 2.3 | 1.2 | 2.8 | 1.6 | 1.5 | 0.9 | 1.9 | 1.3 | 8.0 | 4.5 | 3.5 | 5.9 |
| Musician (performer, composer) | 0.2 | 0.3 | 0.1 | 0.3 | 0.3 | 0.3 | 0.2 | 0.4 | 0.1 | 0.2 | 0.3 | 0.1 | 0.6 |
| Nurse | 0.6 | 0.6 | 0.6 | 0.7 | 0.5 | 0.5 | 0.7 | 0.5 | 0.6 | 0.3 | 0.6 | 0.4 | 0.9 |
| Optometrist | 0.1 | 0.1 | 0.1 | 0.1 | 0.1 | 0.1 | 0.1 | 0.1 | 0.1 | 0.1 | 0.0 | 0.0 | 0.0 |
| Pharmacist | 0.4 | 0.4 | 0.5 | 0.3 | 0.4 | 0.4 | 0.6 | 0.3 | 0.5 | 0.5 | 0.6 | 0.3 | 1.0 |
| Physician | 2.5 | 1.8 | 3.5 | 1.2 | 2.7 | 3.1 | 2.5 | 2.3 | 2.6 | 6.9 | 1.1 | 0.7 | 1.7 |
| Policymaker/Government | 0.7 | 0.8 | 0.6 | 0.8 | 0.9 | 1.0 | 0.7 | 8.0 | 0.6 | 8.0 | 1.2 | 0.9 | 1.5 |
| School counselor | 0.1 | 0.1 | 0.1 | 0.1 | 0.1 | 0.1 | 0.1 | 0.1 | 0.1 | 0.1 | 0.1 | 0.1 | 0.0 |
| School principal or superintendent | 0.2 | 0.2 | 0.1 | 0.2 | 0.3 | 0.2 | 0.2 | 0.3 | 0.1 | 0.2 | 0.2 | 0.2 | 0.2 |
| Scientific researcher | 0.8 | 0.5 | 1.1 | 0.5 | 0.7 | 0.9 | 0.4 | 0.5 | 1.0 | 1.6 | 0.5 | 0.3 | 8.0 |
| Social, welfare, or recreation worker | 0.6 | 0.7 | 0.5 | 0.7 | 0.6 | 0.6 | 0.6 | 0.5 | 0.5 | 0.5 | 1.6 | 2.0 | 1.0 |
| Therapist (physical, occupational, speech) | 0.3 | 0.3 | 0.3 | 0.3 | 0.3 | 0.3 | 0.3 | 0.4 | 0.3 | 0.3 | 0.3 | 0.3 | 0.2 |
| Teacher or administrator (elementary) | 0.8 | 0.9 | 0.6 | 0.9 | 0.8 | 0.7 | 0.8 | 1.0 | 0.6 | 0.6 | 0.8 | 0.7 | 0.9 |
| Teacher or administrator (secondary) | 2.0 | 2.2 | 1.8 | 2.2 | 2.2 | 2.1 | 1.8 | 2.6 | 1.8 | 1.6 | 1.0 | 0.6 | 1.6 |
| Veterinarian | 0.2 | 0.1 | 0.2 | 0.1 | 0.2 | 0.2 | 0.1 | 0.2 | 0.2 | 0.1 | 0.1 | 0.0 | 0.3 |
| Writer or journalist | 0.3 | 0.3 | 0.4 | 0.3 | 0.4 | 0.5 | 0.4 | 0.4 | 0.3 | 0.6 | 0.2 | 0.1 | 0.3 |
| Skilled trades | 7.4 | 8.4 | 6.1 | 8.9 | 7.7 | 7.5 | 7.5 | 8.0 | 6.5 | 4.3 | 7.1 | 7.3 | 6.7 |
| Laborer (unskilled) | 2.9 | 3.2 | 2.5 | 3.3 | 3.0 | 2.7 | 3.2 | 3.4 | 2.8 | 1.4 | 4.5 | 4.9 | 3.9 |
| Semi-skilled worker | 3.0 | 3.0 | 3.0 | 3.2 | 2.7 | 2.3 | 2.6 | 3.1 | 3.3 | 1.7 | 3.9 | 4.2 | 3.4 |
| Unemployed | 3.7 | 4.1 | 3.2 | 4.1 | 4.1 | 3.8 | 3.9 | 4.4 | 3.4 | 2.6 | 9.8 | 11.2 | 7.9 |
| Other | 18.4 | 20.2 | 15.9 | 21.2 | 18.8 | 17.9 | 19.1 | 19.8 | 16.7 | 12.8 | 28.4 | 32.0 | 23.3 |

| | All Bacc | | alaureate titutions | | | 4-year Coll | eges | | Unive | ersities | Black Colleges and Universities | | |
|--|--------------|-----------|------------------------|--------|---------|-------------|----------|------------|--------|----------|------------------------------------|------------|---------|
| | Institutions | 4-yr Coll | Universities | Public | Private | Nonsec | Catholic | Oth Relig | Public | Private | All HBCU | Public | Private |
| Your mother's occupation: | | | | | | | | | | | | | |
| Accountant or actuary | 5.7 | 5.5 | 5.9 | 5.7 | 5.1 | 5.1 | 4.9 | 5.3 | 6.2 | 4.8 | 5.6 | 5.4 | 5.9 |
| Actor or entertainer | 0.1 | 0.1 | 0.0 | 0.1 | 0.1 | 0.1 | 0.1 | 0.1 | 0.0 | 0.1 | 0.1 | 0.1 | 0.0 |
| Architect or urban planner | 0.2 | 0.2 | 0.3 | 0.2 | 0.3 | 0.4 | 0.1 | 0.2 | 0.2 | 0.4 | 0.2 | 0.3 | 0.2 |
| Artist | 0.7 | 0.7 | 0.7 | 0.5 | 1.0 | 1.4 | 0.4 | 0.8 | 0.6 | 0.8 | 0.1 | 0.0 | 0.3 |
| Business (clerical) | 4.0 | 4.0 | 4.0 | 4.3 | 3.7 | 3.6 | 4.4 | 3.6 | 4.0 | 3.7 | 3.2 | 2.8 | 3.7 |
| Business executive (management, administrator) | 5.5 | 5.6 | 5.5 | 5.3 | 6.0 | 6.0 | 6.4 | 5.7 | 5.3 | 6.3 | 6.4 | 5.6 | 7.4 |
| Business owner or proprietor | 2.9 | 2.8 | 3.1 | 2.7 | 3.0 | 3.4 | 2.7 | 2.7 | 3.0 | 3.4 | 2.9 | 1.6 | 4.7 |
| Business salesperson or buyer | 2.4 | 2.3 | 2.4 | 2.5 | 2.2 | 2.4 | 2.2 | 2.0 | 2.5 | 2.1 | 1.8 | 1.7 | 2.0 |
| Clergy (minister, priest) | 0.1 | 0.1 | 0.1 | 0.1 | 0.2 | 0.2 | 0.0 | 0.3 | 0.1 | 0.1 | 0.1 | 0.2 | 0.0 |
| Clergy (other religious) | 0.1 | 0.2 | 0.1 | 0.1 | 0.2 | 0.1 | 0.1 | 0.4 | 0.1 | 0.1 | 0.0 | 0.0 | 0.0 |
| Clinical psychologist | 0.2 | 0.2 | 0.2 | 0.2 | 0.2 | 0.2 | 0.2 | 0.1 | 0.2 | 0.2 | 0.4 | 0.5 | 0.2 |
| College administrator/staff | 0.6 | 0.6 | 0.6 | 0.4 | 0.9 | 0.9 | 1.0 | 0.9 | 0.6 | 0.8 | 0.7 | 0.8 | 0.7 |
| College teacher | 0.5 | 0.4 | 0.6 | 0.3 | 0.6 | 0.8 | 0.3 | 0.6 | 0.5 | 1.0 | 0.2 | 0.1 | 0.4 |
| Computer programmer or analyst | 1.5 | 1.3 | 1.7 | 1.4 | 1.2 | 1.3 | 1.0 | 1.1 | 1.7 | 1.7 | 1.2 | 0.6 | 1.9 |
| Conservationist or forester | 0.0 | 0.0 | 0.1 | 0.0 | 0.1 | 0.1 | 0.0 | 0.0 | 0.1 | 0.1 | 0.0 | 0.0 | 0.1 |
| Dentist (including orthodontist) | 0.6 | 0.5 | 0.7 | 0.5 | 0.5 | 0.5 | 0.6 | 0.5 | 0.6 | 0.7 | 0.2 | 0.2 | 0.1 |
| Dietitian or nutritionist | 0.3 | 0.3 | 0.4 | 0.3 | 0.3 | 0.3 | 0.4 | 0.3 | 0.4 | 0.3 | 0.3 | 0.1 | 0.6 |
| Engineer | 1.0 | 0.7 | 1.4 | 0.8 | 0.6 | 0.7 | 0.7 | 0.5 | 1.5 | 1.4 | 0.6 | 0.5 | 0.7 |
| Farmer or rancher | 0.2 | 0.2 | 0.2 | 0.2 | 0.2 | 0.2 | 0.1 | 0.2 | 0.3 | 0.1 | 0.0 | 0.0 | 0.1 |
| Foreign service worker (including diplomat) | 0.1 | 0.1 | 0.1 | 0.0 | 0.1 | 0.1 | 0.1 | 0.1 | 0.1 | 0.1 | 0.0 | 0.0 | 0.1 |
| Homemaker (full-time) | 7.1 | 6.1 | 8.4 | 5.7 | 6.8 | 6.4 | 7.3 | 7.0 | 7.3 | 12.7 | 1.2 | 1.0 | 1.6 |
| Interior decorator (including designer) | 0.4 | 0.4 | 0.5 | 0.4 | 0.5 | 0.6 | 0.5 | 0.4 | 0.4 | 0.7 | 0.3 | 0.1 | 0.7 |
| Lab technician or hygienist | 0.7 | 0.4 | 0.8 | 0.7 | 0.5 | 0.6 | 0.7 | 0.5 | 0.8 | 0.7 | 0.6 | 0.4 | 0.9 |
| Law enforcement officer | 0.3 | 0.4 | 0.2 | 0.4 | 0.3 | 0.2 | 0.7 | 0.4 | 0.2 | 0.2 | 1.1 | 1.1 | 1.0 |
| Lawyer (attorney) or judge | 1.1 | 1.0 | 1.4 | 0.7 | 1.4 | 1.7 | 1.2 | 1.1 | 1.0 | 2.7 | 1.4 | 1.3 | 1.4 |
| Military service (career) | 0.2 | 0.3 | 0.1 | 0.7 | 0.2 | 0.1 | 0.1 | 0.3 | 0.1 | 0.1 | 1.0 | 0.9 | 1.1 |
| Musician (performer, composer) | 0.2 | 0.2 | 0.2 | 0.5 | 0.2 | 0.1 | 0.1 | 0.3 | 0.1 | 0.1 | 0.1 | 0.5 | 0.2 |
| Nurse | 8.7 | 9.2 | 7.9 | 9.5 | 8.8 | 8.3 | 10.5 | 8.6 | 8.2 | 6.8 | 11.6 | 13.2 | 9.3 |
| Optometrist | 0.2 | 0.2 | 0.1 | 0.2 | 0.2 | 0.2 | 0.2 | 0.2 | 0.1 | 0.0 | 0.1 | 0.1 | 0.1 |
| Pharmacist | 0.6 | 0.2 | 0.7 | 0.5 | 0.2 | 0.7 | 0.2 | 0.6 | 0.1 | 0.8 | 0.1 | 0.1 | 0.1 |
| Physician | 1.1 | 0.8 | 1.5 | 0.5 | 1.1 | 1.4 | 0.5 | 0.8 | 1.1 | 2.9 | 0.6 | 0.5 | 0.8 |
| Policymaker/Government | 0.5 | 0.6 | 0.5 | 0.5 | 0.6 | 0.6 | 0.9 | 0.8 | 0.5 | 0.5 | 1.2 | 1.2 | 1.4 |
| School counselor | 0.3 | 0.6 | 0.3 | 0.6 | 0.5 | 0.6 | 0.4 | 0.7 | 0.3 | 0.3 | 0.4 | 0.3 | 0.6 |
| School counselor School principal or superintendent | 0.4 | 0.4 | 0.3 | 0.4 | 0.3 | 0.6 | 0.4 | 0.3 | 0.3 | 0.3 | 0.4 | 0.3 | 0.6 |
| Scientific researcher | 0.5 | 0.3 | 0.2 | 0.3 | 0.4 | 0.4 | 0.4 | 0.4 | 0.2 | 1.2 | 0.4 | 0.4 | 0.4 |
| Social, welfare, or recreation worker | 1.8 | 1.8 | 1.7 | 1.9 | 1.8 | 1.9 | 1.7 | 1.7 | 1.7 | 1.6 | 3.9 | 4.5 | 3.0 |
| | | 1.7 | 1.7 | 1.7 | 1.7 | 1.7 | 1.7 | | 1.7 | 1.7 | 1.4 | 1.8 | 0.7 |
| Therapist (physical, occupational, speech) | 1.7 8.1 | 8.2 | 7.9 | 8.2 | 8.3 | 8.0 | 8.3 | 1.7 8.7 | 8.1 | 7.0 | 7.2 | 7.3 | 7.1 |
| Teacher or administrator (elementary) | | | | | | | | | | | | | |
| Teacher or administrator (secondary) | 4.2 | 4.4 | 3.9 | 4.4 | 4.5 | 4.5 | 3.8 | 4.8 | 3.9 | 4.1 | 3.9 | 3.3 0.0 | 4.8 |
| Veterinarian | 0.1 | 0.1 | 0.1 | 0.1 | 0.1 | 0.1 | 0.1 | 0.1 | 0.1 | 0.1 | 0.0 | | 0.0 |
| Writer or journalist | 0.5 | 0.4 | 0.5 | 0.3 | 0.6 | 0.8 | 0.6 | 0.4 | 0.4 | 0.9 | 0.3 | 0.3 | 0.2 |
| Skilled trades | 1.6 | 1.7 | 1.4 | 1.8 | 1.5 | 1.3 | 1.6 | 1.7 | 1.4 | 1.0 | 1.1 | 1.3 | 0.9 |
| Laborer (unskilled) | 1.7 | 1.7 | 1.6 | 1.8 | 1.6 | 1.4 | 1.4 | 2.0 | 1.9 | 0.9 | 2.0 | 2.1 | 1.8 |
| Semi-skilled worker | 2.1 | 2.1 | 2.1 | 2.4 | 1.7 | 1.5 | 1.8 | 1.9 | 2.3 | 1.3 | 2.4 | 2.5 | 2.2 |
| Unemployed | 7.9 | 8.0 | 7.8 | 8.3 | 7.6 | 7.9 | 7.2 | 7.6 | 7.8 | 7.6 | 8.5 | 9.5 | 7.0 |
| Other | 21.3 | 22.5 | 19.5 | 23.2 | 21.5 | 20.8 | 22.7 | 21.8 | 20.7 | 15.2 | 24.2 | 25.2 | 22.7 |

| | All Bacc | | alaureate itutions | | | 4-year Coll | eges | | Unive | ersities | Black Colleges and Universities | | |
|---|--------------|-------------|-----------------------|-------------|--------------|-------------|--------------|-----------|--------|--------------|------------------------------------|--------|------------|
| | Institutions | 4-yr Coll | Universities | Public | Private | Nonsec | Catholic | Oth Relig | Public | Private | All HBCU | Public | Private |
| Race/Ethnicity—mark all that apply (total may add to more than 100%) | | | | | | | | | | | | | |
| American Indian/Alaska Native | 2.2 | 2.8 | 1.6 | 3.2 | 2.4 | 2.3 | 1.0 | 2.0 | 1.6 | 1 / | 2.6 | 3.1 | 4.4 |
| | 2.3 9.3 | 5.0 | 1.6 | 5.0 | 2.4 5.0 | 6.6 | 1.8 | 2.8 | | 1.4 | 3.6 | 0.5 | |
| Asian American/Asian | | | 15.6 | | | | 4.4 0.9 | 3.4 | 15.2 | 17.1 | 1.0 | 0.5 | 1.8 0.7 |
| Native Hawaiian/Pacific Islander | 1.1 | 1.1 | 1.1 | 1.3 | 0.8 | 0.9 | | 0.6 | 1.1 | 1.1 | 0.4 | | |
| African American/Black | 10.1 | 13.5 | 5.0 | 12.1 | 15.4 | 13.8 | 11.1 | 19.1 | 4.8 | 5.7 | 96.2 | 96.7 | 95.4 |
| Mexican American/Chicano | 5.0 | 5.1 | 4.8 | 7.0 | 2.4 | 2.0 | 3.1 | 2.5 | 5.1 | 3.7 | 0.6 | 0.6 | 0.6 |
| Puerto Rican | 1.3 | 1.5 | 1.0 | 1.4 | 1.7 | 1.6 | 2.4 | 1.4 | 0.8 | 1.6 | 1.0 | 0.4 | 1.9 |
| Other Latino | 3.8 | 4.1 | 3.4 | 4.6 | 3.4 | 3.9 | 4.3 | 2.5 | 3.0 | 4.6 | 1.1 | 0.6 | 1.8 |
| White/Caucasian | 74.4 | 74.7 | 73.8 | 73.9 | 75.9 | 76.4 | 77.5 | 74.6 | 74.3 | 71.9 | 3.8 | 3.7 | 4.0 |
| Other | 3.2 | 3.4 | 2.9 | 3.3 | 3.4 | 3.7 | 3.4 | 3.1 | 2.7 | 3.6 | 2.7 | 1.7 | 4.3 |
| Student "agree strongly" or "agree somewhat": | | | | | | | | | | | | | |
| There is too much concern in the courts for the rights | | | | | | | | | | | | | |
| of criminals | 58.6 | 60.1 | 56.4 | 61.9 | 57.6 | 54.8 | 58.9 | 60.1 | 57.5 | 51.9 | 49.8 | 51.4 | 47.5 |
| Abortion should be legal | 59.0 | 56.3 | 63.0 | 57.0 | 55.3 | 67.0 | 50.4 | 44.8 | 63.1 | 62.9 | 51.3 | 48.9 | 54.9 |
| Marijuana should be legalized | 51.6 | 50.7 | 53.0 | 50.5 | 51.0 | 57.4 | 50.5 | 44.3 | 53.0 | 52.8 | 48.6 | 47.2 | 50.7 |
| Racial discrimination is no longer a major problem | | | | | | | | | | | | | |
| in America | 28.0 | 28.2 | 27.6 | 29.8 | 26.1 | 26.1 | 26.7 | 25.9 | 27.8 | 27.0 | 15.8 | 17.6 | 13.1 |
| Realistically, an individual can do little to bring about | | | | | | | | | | | | | |
| changes in our society | 31.2 | 32.8 | 28.9 | 33.4 | 31.9 | 32.5 | 31.4 | 31.5 | 29.6 | 26.2 | 37.2 | 40.5 | 32.3 |
| Same-sex couples should have the right to legal | | | | | | | | | | | | | |
| marital status | 56.7 | 53.1 | 62.0 | 52.8 | 53.5 | 63.9 | 53.2 | 42.3 | 61.1 | 65.4 | 40.0 | 37.6 | 43.6 |
| Only volunteers should serve in the armed forces | 61.9 | 60.6 | 63.7 | 60.1 | 61.3 | 65.2 | 59.8 | 57.8 | 62.6 | 67.9 | 63.4 | 60.9 | 67.0 |
| Dissent is a critical component of the political process | 65.3 | 61.7 | 70.6 | 60.8 | 63.0 | 65.8 | 61.6 | 60.6 | 68.6 | 77.9 | 55.3 | 53.0 | 58.8 |
| Colleges have the right to ban extreme speakers from | 00.0 | | , 0.0 | 00.0 | 00.0 | 00.0 | 0.10 | 00.0 | 00.0 | | 33.3 | 33.0 | 50.0 |
| campus | 43.3 | 43.8 | 42.5 | 43.5 | 44.1 | 41.5 | 44.4 | 46.9 | 41.7 | 45.5 | 41.4 | 41.6 | 41.0 |
| Students from disadvantaged social backgrounds | .5.5 | .5.0 | | .5.5 | | | | | | | | | |
| should be given preferential treatment in college | | | | | | | | | | | | | |
| admissions | 39.0 | 41.3 | 35.6 | 40.0 | 43.1 | 43.4 | 40.7 | 43.7 | 35.7 | 35.4 | 59.9 | 59.0 | 61.3 |
| Colleges should prohibit racist/sexist speech | 33.0 | 11.5 | 33.0 | 10.0 | 13.1 | | 1017 | 15.7 | 33.7 | 33.1 | 33.3 | 33.0 | 01.5 |
| on campus | 66.2 | 66.7 | 65.4 | 66.9 | 66.5 | 66.0 | 67.2 | 66.6 | 65.2 | 66.4 | 60.8 | 59.4 | 62.9 |
| How would you characterize your political views? | 33.2 | 00.7 | 55.1 | 00.5 | 00.5 | 00.0 | 07.12 | 00.0 | 03.2 | 00.1 | 00.0 | 33.7 | 02.3 |
| Far left | 3.0 | 2.9 | 3.0 | 2.6 | 3.3 | 4.0 | 2.4 | 2.8 | 2.9 | 3.6 | 4.3 | 4.5 | 4.0 |
| Liberal | 25.0 | 22.5 | 28.7 | 21.3 | 24.2 | 30.2 | 21.7 | 18.9 | 28.0 | 31.2 | 28.2 | 24.4 | 34.0 |
| Middle-of-the-road | 45.1 | 46.8 | 42.7 | 47.6 | 45.7 | 46.0 | 48.7 | 44.2 | 43.8 | 38.5 | 48.9 | 50.2 | 47.0 |
| | 24.1 | | 23.2 | | 45.7 24.1 | 17.7 | 46.7 24.4 | 30.7 | 22.9 | 36.5 24.5 | 15.5 | 17.6 | 12.4 |
| Conservative | 24.1 | 24.7 3.1 | 23.2 | 25.2 3.3 | 24.1 | 2.2 | 24.4 | 30.7 | 22.9 | 24.5 | 3.0 | 3.3 | 2.5 |
| Far right | 2.0 | 3.1 | 2.4 | 3.3 | 2.1 | 2.2 | 2.0 | 3.3 | 2.4 | 2.5 | 3.0 | 3.3 | 2.3 |
| The following reasons were "very important" in | | | | | | | | | | | | | |
| deciding to go to college: | | | | | | | | | | | | | |
| My parents wanted me to go | 40.4 | 42.0 | 38.0 | 42.7 | 41.1 | 39.8 | 43.2 | 41.5 | 38.4 | 36.5 | 56.3 | 58.6 | 52.8 |
| To be able to get a better job | 83.4 | 83.2 | 83.7 | 84.7 | 81.1 | 80.0 | 85.2 | 80.6 | 84.2 | 81.8 | 90.3 | 91.2 | 88.9 |
| To gain a general education and appreciation of ideas | 65.6 | 65.2 | 66.1 | 63.6 | 67.5 | 69.1 | 66.7 | 66.0 | 64.3 | 73.1 | 79.2 | 79.3 | 79.2 |
| To make me a more cultured person | 46.5 | 46.7 | 46.2 | 44.7 | 49.4 | 51.4 | 48.5 | 47.6 | 43.9 | 54.9 | 64.8 | 61.9 | 69.2 |
| To be able to make more money | 74.8 | 74.9 | 74.6 | 76.2 | 73.1 | 72.3 | 77.6 | 72.1 | 75.6 | 70.9 | 89.3 | 90.2 | 88.0 |
| To learn more about things that interest me | 78.9 | 78.0 | 80.2 | 77.3 | 79.0 | 80.8 | 76.4 | 78.2 | 79.5 | 82.9 | 82.9 | 82.4 | 83.6 |

| | All Bacc | | alaureate titutions | | 1 | 4-year Coll | eges | | Unive | ersities | | ck College Universit | |
|---|--------------|-------------|------------------------|------------|--------------|--------------|--------------|--------------|------------|------------|-------------|-------------------------|-------------|
| | Institutions | 4-yr Coll | Universities | Public | Private | Nonsec | Catholic | Oth Relig | Public | Private | All HBCU | Public | Private |
| DURING YOUR LAST YEAR IN HIGH SCHOOL, HOW MUCH TIME DID YOU SPEND DURING A TYPICAL WEEK DOING THE FOLLOWING ACTIVITIES? | | , | | | | | | <u> </u> | | | | | |
| Studying/homework None | 3.8 | 4.3 | 3.0 | 4.8 | 3.7 | 3.5 | 3.5 | 4.1 | 3.2 | 2.2 | 5.7 | 6.6 | 4.3 |
| Less than one hour | 16.2 | 18.0 | 13.5 | 19.4 | 16.1 | 15.4 | 15.8 | 16.8 | 14.7 | 8.6 | 19.1 | 19.5 | 18.4 |
| 1 to 2 hours | 25.2 | 27.1 | 22.5 | 28.7 | 24.9 | 23.1 | 25.1 | 26.6 | 24.2 | 16.0 | 33.0 | 37.4 | 26.6 |
| 3 to 5 hours | 26.2 | 25.8 | 26.7 | 25.8 | 25.8 | 24.8 | 26.6 | 26.5 | 27.4 | 24.2 | 22.4 | 20.8 | 24.7 |
| 6 to 10 hours | 16.5 | 15.0 | 18.6 | 13.6 | 16.9 | 18.4 | 16.5 | 15.4 | 17.8 | 22.0 | 11.9 | 9.7 | 15.1 |
| 11 to 15 hours | 6.6 | 5.5 | 8.3 | 4.6 | 6.8 | 7.7 | 7.1 | 5.8 | 7.0 | 13.2 | 4.0 | 2.9 | 5.6 |
| 16 to 20 hours | 3.0 | 2.3 | 4.1 | 1.6 | 3.3 | 4.0 | 3.3 | 2.6 | 3.2 | 7.4 | 1.8 | 1.3 | 2.4 |
| Over 20 hours | 2.5 | 1.9 | 3.3 | 1.5 | 2.5 | 3.1 | 2.2 | 2.0 | 2.4 | 6.3 | 2.2 | 1.8 | 2.8 |
| Socializing with friends | | | | | | | | | | | | | |
| None | 0.5 | 0.6 | 0.5 | 0.6 | 0.5 | 0.6 | 0.5 | 0.5 | 0.5 | 0.5 | 0.8 | 0.9 | 0.6 |
| Less than one hour | 1.5 | 1.7 | 1.2 | 1.8 | 1.6 | 1.7 | 1.5 | 1.5 | 1.2 | 1.3 | 2.8 | 3.4 | 1.9 |
| 1 to 2 hours | 6.5 | 6.7 | 6.2 | 7.0 | 6.3 | 6.2 | 5.4 | 6.9 | 6.4 | 5.5 | 8.9 | 10.1 | 7.0 |
| 3 to 5 hours | 18.6 | 18.1 | 19.2 | 18.3 | 17.8 | 16.8 | 16.6 | 19.4 | 19.5 | 18.1 | 21.1 | 22.0 | 19.8 |
| 6 to 10 hours | 25.2 | 23.9 | 27.3 | 23.5 | 24.3 | 24.4 | 24.0 | 24.3 | 26.8 | 28.9 | 22.1 | 21.4 | 23.3 |
| 11 to 15 hours | 18.6 | 18.4 | 18.9 | 17.9 | 19.0 | 18.7 | 20.3 | 18.8 | 18.8 | 19.4 | 13.5 | 11.7 | 16.1 |
| 16 to 20 hours | 11.0 | 11.1 | 10.8 | 10.8 | 11.5 | 12.0 | 12.6 | 10.4 | 10.7 | 11.2 | 8.8 | 7.9 | 10.1 |
| Over 20 hours | 18.1 | 19.6 | 15.9 | 20.0 | 19.0 | 19.7 | 19.0 | 18.2 | 16.1 | 15.1 | 22.1 | 22.7 | 21.2 |
| Talking with teachers outside of class | | | | | | | | | | | | | |
| None | 12.2 | 12.4 | 11.8 | 13.5 | 10.9 | 10.6 | 10.7 | 11.4 | 12.7 | 8.5 | 11.9 | 13.0 | 10.1 |
| Less than one hour | 44.2 | 43.4 | 45.4 | 44.9 | 41.4 | 39.9 | 44.0 | 42.0 | 46.9 | 39.6 | 34.6 | 36.3 | 32.0 |
| 1 to 2 hours | 29.1 | 28.6 | 29.7 | 27.4 | 30.3 | 31.1 | 29.4 | 29.8 | 28.5 | 34.3 | 27.7 | 26.1 | 30.0 |
| 3 to 5 hours | 10.0 | 10.5 | 9.4 | 9.6 | 11.7 | 12.1 | 10.7 | 11.6 | 8.6 | 12.5 | 15.1 | 14.0 | 16.6 |
| 6 to 10 hours | 2.8 | 3.1 | 2.4 | 2.7 | 3.5 | 3.7 | 3.2 | 3.4 | 2.2 | 3.4 | 5.9 | 5.3 | 6.7 |
| 11 to 15 hours | 0.8 | 1.0 | 0.6 | 0.9 | 1.1 | 1.3 | 1.0 | 0.8 | 0.5 | 0.9 | 2.4 | 2.7 | 1.9 |
| 16 to 20 hours | 0.3 | 0.4 | 0.2 | 0.4 | 0.4 | 0.5 | 0.5 | 0.4 | 0.2 | 0.3 | 0.9 | 0.7 | 1.2 |
| Over 20 hours | 0.5 | 0.6 | 0.4 | 0.5 | 0.7 | 0.9 | 0.5 | 0.6 | 0.4 | 0.5 | 1.6 | 1.8 | 1.5 |
| Exercise or sports | | | | | | | | | | | | | |
| None | 3.1 | 3.3 | 3.0 | 3.5 | 3.0 | 3.1 | 2.6 | 3.0 | 3.1 | 2.4 | 3.7 | 3.9 | 3.4 |
| Less than one hour | 6.0 | 5.9 | 6.1 | 6.0 | 5.9 | 6.8 | 4.5 | 5.5 | 6.4 | 5.3 | 5.3 | 5.1 | 5.6 |
| 1 to 2 hours | 11.9 | 11.2 | 13.0 | 11.8 | 10.3 | 10.9 | 9.3 | 10.1 | 13.2 | 12.0 | 12.9 | 13.0 | 12.7 |
| 3 to 5 hours | 17.4 | 16.3 | 18.9 | 16.7 | 15.9 | 16.0 | 15.1 | 16.1 | 18.8 | 19.3 | 21.2 | 22.5 | 19.2 |
| 6 to 10 hours | 19.4 | 18.1 | 21.2 | 18.9 | 17.0 | 17.9 | 17.9 | 15.6 | 21.2 | 21.4 | 16.3 | 16.0 | 16.9 |
| 11 to 15 hours | 15.9 | 15.7 | 16.1 | 15.4 | 16.1 | 16.0 | 16.8 | 16.0 | 16.0 | 16.8 | 11.7 | 11.6 | 11.8 |
| 16 to 20 hours | 10.4 15.9 | 11.0 | 9.5 12.1 | 10.7 | 11.5 20.3 | 10.6 18.7 | 12.8 21.0 | 12.1 21.7 | 9.4 | 10.0 | 8.4 20.5 | 7.6 20.4 | 9.7 |
| Over 20 hours | 13.9 | 18.5 | 12.1 | 17.1 | 20.5 | 16./ | Z1.U | 21./ | 11.9 | 12.9 | 20.5 | 20.4 | 20.8 |
| Partying | 26.2 | 25.0 | 26.0 | 25.0 | 25.0 | 22.2 | 20.4 | 24.4 | 27.5 | 24.6 | 16.3 | 100 | 15.0 |
| None | 26.3 | 25.9 | 26.8 | 25.9 | 25.9 | 23.2 | 20.1 | 31.1 | 27.5 | 24.6 | 16.3 | 16.6 | 15.8 |
| Less than one hour | 15.4 | 14.7 | 16.5 | 14.9 | 14.5 | 13.8 | 13.6 | 15.6 | 16.7 | 15.9 | 12.8 | 12.8 | 12.9 |
| 1 to 2 hours | 17.5 | 17.0 | 18.4 | 17.1 | 16.8 | 17.4 | 17.2 | 15.9 | 18.3 | 18.9 | 19.9 | 20.6 | 18.8 |
| 3 to 5 hours | 19.2 | 19.4 | 19.1 | 19.3 | 19.5 | 20.6 | 21.9 | 17.4 | 18.6 | 20.8 | 24.3 | 24.1 | 24.6 |
| 6 to 10 hours 11 to 15 hours | 11.7 | 12.1 5.3 | 11.1 4.4 | 12.0 | 12.3 5.3 | 13.0 5.7 | 15.1 | 10.4 4.5 | 11.0 | 11.6 | 11.9 | 10.8 | 13.5 5.1 |
| 16 to 20 hours | 4.9 2.1 | 2.3 | 4.4 1.8 | 5.3 2.2 | 2.4 | 2.6 | 6.2 2.7 | 4.5 2.1 | 4.4 1.7 | 4.3 1.9 | 5.5 3.7 | 5.8 4.0 | 3.4 |
| Over 20 hours | 2.1 | 3.4 | 1.8 | 3.4 | 2.4 3.3 | 3.7 | 2.7 3.1 | 3.0 | 1.7 | 2.1 | 5.7 | 5.5 | 6.0 |
| OVEL ZU HUUIS | 2.0 | 5.4 | 1.5 | 3.4 | 3.3 | 3./ | 3.1 | 3.0 | 1.9 | ۷.۱ | ٥./ | ر.د | 0.0 |

| | All Bacc | | alaureate itutions | 4-year Colleges | | | | | Universities | | Black Colleges and Universitie | | |
|---|--------------|-----------|-----------------------|-----------------|---------|--------|----------|-----------|--------------|---------|-----------------------------------|--------|---------|
| | Institutions | 4-yr Coll | Universities | Public | Private | Nonsec | Catholic | Oth Relig | Public | Private | All HBCU | Public | Private |
| DURING YOUR LAST YEAR IN HIGH SCHOOL, HOW MUCH TIME DID YOU SPEND DURING A TYPICAL WEEK DOING THE FOLLOWING ACTIVITIES? | | | | | | | | | | | | | |
| Working (for pay) | | | | | | | | | | | | | |
| None | 39.3 | 36.8 | 43.0 | 35.3 | 38.9 | 41.0 | 35.3 | 38.1 | 41.2 | 49.6 | 36.3 | 34.2 | 39.5 |
| Less than one hour | 4.0 | 4.0 | 4.1 | 3.8 | 4.2 | 4.2 | 4.1 | 4.4 | 3.8 | 4.9 | 3.6 | 3.6 | 3.5 |
| 1 to 2 hours | 5.1 | 5.0 | 5.2 | 4.6 | 5.5 | 5.6 | 5.2 | 5.5 | 4.9 | 6.6 | 4.6 | 4.4 | 5.0 |
| 3 to 5 hours | 8.3 | 8.5 | 7.9 | 8.3 | 8.9 | 8.7 | 8.6 | 9.1 | 7.7 | 8.8 | 8.4 | 9.3 | 7.1 |
| 6 to 10 hours | 11.5 | 11.8 | 11.0 | 11.8 | 11.6 | 10.8 | 13.0 | 11.9 | 11.3 | 10.0 | 13.4 | 14.4 | 11.9 |
| 11 to 15 hours | 10.8 | 10.9 | 10.7 | 11.2 | 10.4 | 9.6 | 11.8 | 10.6 | 11.3 | 8.1 | 8.1 | 7.5 | 9.1 |
| 16 to 20 hours | 9.7 | 10.2 | 9.0 | 11.2 | 8.8 | 8.7 | 10.2 | 8.4 | 9.9 | 6.0 | 8.1 | 8.0 | 8.3 |
| Over 20 hours | 11.4 | 12.9 | 9.1 | 13.7 | 11.7 | 11.5 | 11.7 | 11.9 | 9.9 | 6.0 | 17.5 | 18.6 | 15.8 |
| Volunteer work | | | | | | | | | | | | | |
| None | 32.7 | 34.9 | 29.6 | 36.9 | 32.0 | 33.1 | 30.3 | 31.6 | 31.5 | 22.4 | 33.0 | 36.7 | 27.5 |
| Less than one hour | 23.9 | 23.5 | 24.4 | 23.6 | 23.2 | 22.6 | 22.8 | 24.0 | 24.9 | 22.7 | 18.0 | 18.5 | 17.4 |
| 1 to 2 hours | 22.5 | 21.2 | 24.4 | 20.4 | 22.2 | 21.8 | 22.6 | 22.6 | 23.5 | 27.8 | 19.5 | 17.7 | 22.2 |
| 3 to 5 hours | 12.0 | 11.2 | 13.3 | 10.3 | 12.4 | 12.4 | 12.8 | 12.1 | 12.5 | 16.1 | 15.0 | 13.8 | 16.8 |
| 6 to 10 hours | 4.7 | 4.7 | 4.7 | 4.3 | 5.2 | 5.1 | 6.0 | 4.9 | 4.2 | 6.3 | 6.5 | 5.2 | 8.5 |
| 11 to 15 hours | 1.7 | 1.8 | 1.6 | 1.7 | 2.0 | 1.9 | 2.2 | 1.9 | 1.5 | 2.1 | 3.6 | 3.6 | 3.7 |
| 16 to 20 hours | 0.8 | 0.9 | 0.7 | 0.9 | 1.0 | 0.9 | 1.1 | 0.9 | 0.7 | 0.9 | 1.0 | 0.8 | 1.3 |
| Over 20 hours | 1.7 | 1.9 | 1.4 | 1.8 | 2.1 | 2.1 | 2.1 | 2.0 | 1.3 | 1.5 | 3.2 | 3.6 | 2.7 |
| Student clubs/groups | | | | | | | | | | | | | |
| None | 35.1 | 39.1 | 29.2 | 41.0 | 36.5 | 36.1 | 34.2 | 38.0 | 32.1 | 18.0 | 35.5 | 40.5 | 27.9 |
| Less than one hour | 15.6 | 15.2 | 16.2 | 15.3 | 15.1 | 14.4 | 15.7 | 15.7 | 16.8 | 13.8 | 10.7 | 10.3 | 11.4 |
| 1 to 2 hours | 22.2 | 20.5 | 24.6 | 19.8 | 21.5 | 21.7 | 22.7 | 20.9 | 23.9 | 27.2 | 20.7 | 20.2 | 21.4 |
| 3 to 5 hours | 14.4 | 12.9 | 16.7 | 12.1 | 14.0 | 14.2 | 14.6 | 13.6 | 15.2 | 22.3 | 14.7 | 11.7 | 19.1 |
| 6 to 10 hours | 6.5 | 5.9 | 7.3 | 5.6 | 6.4 | 6.9 | 6.3 | 6.0 | 6.6 | 10.1 | 7.4 | 6.2 | 9.1 |
| 11 to 15 hours | 2.8 | 2.7 | 2.8 | 2.6 | 3.0 | 3.2 | 3.2 | 2.7 | 2.6 | 3.8 | 5.1 | 4.8 | 5.5 |
| 16 to 20 hours | 1.3 | 1.4 | 1.3 | 1.4 | 1.3 | 1.5 | 1.3 | 1.2 | 1.2 | 1.8 | 2.5 | 2.9 | 1.9 |
| Over 20 hours | 2.1 | 2.3 | 2.0 | 2.4 | 2.1 | 2.2 | 2.0 | 2.0 | 1.7 | 3.0 | 3.5 | 3.3 | 3.8 |
| Watching TV | | | | | | | | | | | | | |
| None | 6.8 | 6.5 | 7.2 | 6.4 | 6.7 | 7.7 | 4.7 | 6.6 | 7.0 | 8.0 | 6.0 | 6.4 | 5.4 |
| Less than one hour | 13.7 | 13.6 | 13.9 | 14.1 | 13.0 | 13.3 | 11.2 | 13.6 | 14.1 | 12.9 | 12.1 | 12.3 | 11.7 |
| 1 to 2 hours | 22.7 | 22.2 | 23.3 | 22.6 | 21.8 | 21.8 | 22.1 | 21.6 | 23.5 | 22.5 | 19.7 | 19.9 | 19.4 |
| 3 to 5 hours | 26.5 | 26.0 | 27.2 | 25.9 | 26.2 | 25.7 | 27.1 | 26.3 | 27.2 | 27.0 | 22.8 | 21.8 | 24.4 |
| 6 to 10 hours | 17.0 | 17.2 | 16.8 | 16.9 | 17.6 | 17.0 | 19.1 | 17.5 | 16.6 | 17.5 | 16.1 | 16.5 | 15.5 |
| 11 to 15 hours | 6.8 | 7.2 | 6.2 | 7.1 | 7.3 | 7.1 | 8.3 | 7.0 | 6.1 | 6.5 | 9.6 | 9.1 | 10.4 |
| 16 to 20 hours | 2.7 | 2.8 | 2.5 | 2.6 | 3.1 | 3.0 | 3.5 | 3.1 | 2.5 | 2.7 | 4.3 | 4.2 | 4.5 |
| Over 20 hours | 3.8 | 4.3 | 3.0 | 4.3 | 4.3 | 4.4 | 4.0 | 4.5 | 3.0 | 3.0 | 9.4 | 9.9 | 8.7 |

| | All Bacc | | alaureate itutions | | | 4-year Coll | eges | | Unive | ersities | | ck College Universiti | |
|---|--------------|--------------|-----------------------|--------------|--------------|--------------|--------------|--------------|--------------|--------------|--------------|--------------------------|-------------|
| | Institutions | 4-yr Coll | Universities | Public | Private | Nonsec | Catholic | Oth Relig | Public | Private | All HBCU | Public | Private |
| DURING YOUR LAST YEAR IN HIGH SCHOOL, HOW MUCH TIME DID YOU SPEND DURING A TYPICAL WEEK DOING THE FOLLOWING ACTIVITIES? | | | | | | | | <u> </u> | | | | | |
| Household/childcare duties | | | | | | | | | | | | | |
| None | 25.8 | 26.4 | 24.8 | 25.8 | 27.3 | 29.1 | 24.5 | 26.6 | 24.9 | 24.6 | 21.9 | 22.9 | 20.4 |
| Less than one hour | 21.6 | 20.6 | 23.0 | 20.8 | 20.4 | 20.5 | 20.5 | 20.3 | 23.1 | 22.4 | 17.3 | 18.0 | 16.3 |
| 1 to 2 hours | 28.1 | 27.2 | 29.5 | 27.4 | 27.0 | 26.1 | 27.9 | 27.4 | 29.4 | 30.0 | 23.6 | 22.0 | 26.0 |
| 3 to 5 hours | 16.0 | 16.2 | 15.7 | 16.3 | 16.2 | 15.8 | 17.2 | 16.2 | 15.6 | 16.0 | 18.7 | 17.7 | 20.2 |
| 6 to 10 hours | 5.1 | 5.5 | 4.5 | 5.5 | 5.5 | 4.9 | 6.4 | 5.9 | 4.5 | 4.4 | 9.0 | 8.6 | 9.7 |
| 11 to 15 hours | 1.8 | 2.1 | 1.3 | 2.3 | 1.8 | 1.6 | 2.0 | 1.8 | 1.3 | 1.3 | 4.2 | 5.0 | 3.1 |
| 16 to 20 hours | 0.6 | 0.7 | 0.5 | 0.7 | 0.6 | 0.7 | 0.5 | 0.7 | 0.5 | 0.5 | 1.3 | 1.2 | 1.4 |
| Over 20 hours | 1.0 | 1.3 | 0.7 | 1.3 | 1.2 | 1.3 | 1.1 | 1.1 | 0.7 | 0.8 | 4.0 | 4.7 | 3.0 |
| Reading for pleasure | | | | | | | | | | | | | |
| None | 34.6 | 37.2 | 30.6 | 38.0 | 36.2 | 33.7 | 37.6 | 38.2 | 32.5 | 23.6 | 39.6 | 44.2 | 32.7 |
| Less than one hour | 24.5 | 23.5 | 26.1 | 23.6 | 23.3 | 22.7 | 25.5 | 22.9 | 26.2 | 25.4 | 25.4 | 24.5 | 26.8 |
| 1 to 2 hours | 20.4 | 19.2 | 22.2 | 19.0 | 19.5 | 20.9 | 18.8 | 18.2 | 21.4 | 24.8 | 19.0 | 17.3 | 21.5 |
| 3 to 5 hours | 12.0 | 11.4 | 12.9 | 10.9 | 11.9 | 12.7 | 10.8 | 11.5 | 12.0 | 15.9 | 8.8 | 7.1 | 11.3 |
| 6 to 10 hours | 5.2 | 5.1 | 5.3 | 5.0 | 5.3 | 5.6 | 4.5 | 5.4 | 5.0 | 6.4 | 4.0 | 3.6 | 4.6 |
| 11 to 15 hours | 1.8 | 1.9 | 1.6 | 1.8 | 2.2 | 2.4 | 1.8 | 2.1 | 1.5 | 2.0 | 1.8 | 1.8 | 1.7 |
| 16 to 20 hours | 0.7 | 0.7 | 0.6 | 0.7 | 0.7 | 0.8 | 0.6 | 0.7 | 0.6 | 0.8 | 0.5 | 0.5 | 0.4 |
| Over 20 hours | 0.8 | 0.9 | 0.7 | 0.9 | 1.0 | 1.1 | 0.6 | 0.9 | 0.7 | 1.0 | 1.0 | 0.9 | 1.1 |
| Playing video/computer games | 0.0 | 0.3 | 0.7 | 0.5 | 110 | | 0.0 | 0.5 | 0.7 | 110 | 1.0 | 0.5 | |
| None None | 17.8 | 17.9 | 17.7 | 17.9 | 17.9 | 18.7 | 17.2 | 17.3 | 17.2 | 19.9 | 20.9 | 19.5 | 22.9 |
| Less than one hour | 18.9 | 19.1 | 18.7 | 19.5 | 18.5 | 18.5 | 17.2 | 18.5 | 18.4 | 19.5 | 17.9 | 18.2 | 17.4 |
| 1 to 2 hours | 21.2 | 21.0 | 21.5 | 20.8 | 21.3 | 20.9 | 22.5 | 21.1 | 21.5 | 21.7 | 20.9 | 22.1 | 19.2 |
| 3 to 5 hours | 19.5 | 19.0 | 20.3 | 18.7 | 19.4 | 18.3 | 19.2 | 20.7 | 20.6 | 18.9 | 17.8 | 17.0 | 19.2 |
| 6 to 10 hours | 11.5 | 11.4 | 11.6 | 11.5 | 11.2 | 11.2 | 11.8 | 11.0 | 11.8 | 10.7 | 9.2 | 9.3 | 9.0 |
| 11 to 15 hours | 5.2 | 5.3 | 4.9 | 5.1 | 5.7 | 5.9 | 5.4 | 5.5 | 5.0 | 4.7 | 6.2 | 5.9 | 6.5 |
| 16 to 20 hours | 2.3 | 2.4 | 2.1 | 2.4 | 2.4 | 2.6 | 2.1 | 2.2 | 2.2 | 1.8 | 2.3 | 2.5 | 2.1 |
| Over 20 hours | 3.6 | 3.9 | 3.2 | 4.1 | 3.6 | 3.8 | 3.3 | 3.6 | 3.3 | 2.7 | 4.8 | 5.5 | 3.8 |
| | 3.0 | 3.9 | 3.2 | 4.1 | 3.0 | 3.0 | ٥.٥ | 3.0 | 3.3 | 2.1 | 4.0 | 5.5 | 3.0 |
| Online social networks (MySpace, Facebook, etc.) | 10.3 | 10.6 | 0.7 | 44.5 | 0.2 | | 0.7 | 0.3 | 10.4 | 7.4 | 0.6 | 0.7 | 7.0 |
| None | 10.2 20.8 | 10.6 | 9.7 | 11.5 | 9.2 | 9.0 | 9.7 | 9.3 | 10.4 | 7.4 | 8.6 | 9.7 | 7.0 13.8 |
| Less than one hour | 20.8 | 20.4 26.5 | 21.4 29.0 | 21.8 26.3 | 18.5 26.9 | 18.0 27.2 | 19.4 26.8 | 18.6 26.6 | 22.4 29.1 | 17.8 28.8 | 16.3 21.0 | 18.0 20.9 | 21.3 |
| 1 to 2 hours 3 to 5 hours | 21.8 | 20.5 | 22.4 | | 20.9 | 27.2 | 20.6 | 20.6 | 29.1 | 25.0 | 21.0 | 20.9 | 21.5 |
| 6 to 10 hours | 10.2 | 10.4 | 9.8 | 20.6 9.7 | | 11.7 | 10.9 | | 9.2 | | 12.0 | 11.2 | 13.3 |
| | 4.3 | | 9.8 3.7 | | 11.4 | 5.1 | 5.3 | 11.3 5.1 | 3.5 | 11.8 | | | 7.2 |
| 11 to 15 hours | | 4.7 2.2 | | 4.4 | 5.1 | | | | | 4.5 2.0 | 6.7 | 6.4 | 7.2 6.3 |
| 16 to 20 hours Over 20 hours | 2.0 3.2 | 3.8 | 1.7 2.3 | 1.9 3.8 | 2.5 3.8 | 2.5 3.9 | 2.3 3.3 | 2.5 3.8 | 1.6 2.1 | 2.0 | 4.8 9.5 | 3.8 9.5 | 9.6 |
| | 3.2 | 3.0 | 2.3 | 3.0 | 3.0 | 3.9 | 3.3 | 3.0 | 2.1 | 2.7 | 9.3 | 9.5 | 9.0 |
| The following reasons were "very important" in | | | | | | | | | | | | | |
| deciding to go to this particular college: | 435 | 100 | 45.4 | 10.7 | 10.4 | 100 | 20.5 | 10.0 | 15.0 | 167 | 20.0 | 20.7 | 27.0 |
| My parents wanted me to come here | 17.5 | 18.9 | 15.4 | 18.7 | 19.1 | 18.0 | 20.5 | 19.8 | 15.0 | 16.7 | 28.0 | 28.7 | 27.0 |
| My relatives wanted me to come here | 7.5 | 8.4 | 6.2 | 8.7 | 8.0 | 7.3 | 8.6 | 8.5 | 5.9 | 7.2 | 19.6 | 21.1 | 17.4 |
| My teacher advised me | 7.7 | 8.8 | 6.1 | 9.0 | 8.5 | 9.2 | 8.7 | 7.8 | 5.7 | 7.5 | 14.6 | 16.1 | 12.3 |
| This college has a very good academic reputation | 59.5 | 55.2 | 65.8 | 51.6 | 60.2 | 63.0 | 61.0 | 56.9 | 62.3 | 78.6 | 51.3 | 41.0 | 66.8 |
| This college has a good reputation for its social | 27.5 | 247 | 44.6 | 22.4 | 20.0 | 26.2 | 20.0 | 25.7 | 44.0 | 40.0 | 45.2 | 42.0 | 47.2 |
| activities | 37.5 | 34.7 | 41.6 | 33.4 | 36.6 | 36.2 | 39.8 | 35.7 | 41.8 | 40.8 | 45.2 | 43.8 | 47.3 |
| I was offered financial assistance | 40.1 | 44.4 | 33.8 | 35.4 | 56.6 | 51.4 | 59.8 | 60.8 | 30.7 | 45.3 | 50.1 | 52.0 | 47.2 |

| | All Bacc | | alaureate iitutions | 4-year Colleges | | | | | | ersities | Black Colleges and Universities | | |
|---|--------------|-----------|------------------------|-----------------|---------|-----------------|----------|-----------|--------|----------|------------------------------------|--------|---------|
| | Institutions | 4-yr Coll | Universities | Public | Private | Nonsec | Catholic | Oth Relig | Public | Private | All HBCU | Public | Private |
| The following reasons were "very important" in deciding to go to this particular college: | | - | | | | | | | | | | | |
| The cost of attending this college | 37.5 | 39.4 | 34.7 | 47.1 | 28.8 | 26.8 | 33.9 | 28.7 | 37.4 | 24.7 | 43.2 | 52.0 | 30.1 |
| High school counselor advised me | 9.8 | 11.0 | 8.1 | 11.0 | 11.0 | 12.1 | 12.0 | 9.3 | 7.4 | 10.5 | 16.8 | 17.8 | 15.3 |
| Private college counselor advised me | 3.7 | 4.3 | 2.8 | 3.4 | 5.6 | 5.6 | 5.6 | 5.6 | 2.2 | 5.1 | 7.8 | 8.0 | 7.5 |
| I wanted to live near home | 16.3 | 19.0 | 12.2 | 21.8 | 15.2 | 13.4 | 20.3 | 14.9 | 12.9 | 9.6 | 18.8 | 21.1 | 15.3 |
| Not offered aid by first choice | 7.8 | 8.0 | 7.5 | 7.7 | 8.4 | 7.5 | 10.1 | 8.7 | 7.6 | 7.1 | 14.7 | 16.5 | 12.0 |
| Could not afford first choice | 10.4 | 10.8 | 9.8 | 12.3 | 8.7 | 8.1 | 10.4 | 8.5 | 10.6 | 6.5 | 17.7 | 21.2 | 12.6 |
| This college's graduates gain admission to top | | | | | | | | | | | | | |
| graduate/professional schools | 30.6 | 26.8 | 36.1 | 23.5 | 31.3 | 33.6 | 33.4 | 28.1 | 32.3 | 50.1 | 36.2 | 25.8 | 51.5 |
| This college's graduates get good jobs | 53.4 | 50.2 | 58.2 | 47.7 | 53.6 | 56.4 | 57.2 | 48.9 | 55.7 | 67.6 | 53.7 | 45.7 | 65.4 |
| I was attracted by the religious affiliation/orientation | | | | | | | | | | | | | |
| of the college | 6.4 | 7.9 | 4.3 | 4.1 | 13.0 | 4.5 | 14.1 | 21.7 | 2.2 | 12.0 | 13.8 | 12.3 | 16.0 |
| I wanted to go to a school about the size of this | | | | | | | | | | | | | |
| college | 32.7 | 34.7 | 29.6 | 29.0 | 42.5 | 41.5 | 42.8 | 43.5 | 27.1 | 39.0 | 29.6 | 27.4 | 32.9 |
| Rankings in national magazines | 18.8 | 13.8 | 26.1 | 11.7 | 16.7 | 19.4 | 15.9 | 14.2 | 23.7 | 35.2 | 17.6 | 11.6 | 26.6 |
| Information from a website | 15.4 | 15.0 | 16.1 | 13.7 | 16.7 | 19.5 | 15.2 | 14.5 | 14.5 | 21.8 | 22.0 | 19.7 | 25.3 |
| I was admitted through an Early Action or Early | | | | | | | | | | | | | |
| Decision program | 11.3 | 10.5 | 12.3 | 8.4 | 13.5 | 16.0 | 13.8 | 10.7 | 9.4 | 23.3 | 12.0 | 11.4 | 13.0 |
| The athletic department recruited me | 12.0 | 17.3 | 4.2 | 11.2 | 25.5 | 22.4 | 21.4 | 30.5 | 3.5 | 6.8 | 16.0 | 17.9 | 13.1 |
| A visit to the campus | 35.1 | 36.7 | 32.8 | 31.4 | 44.0 | 45.8 | 41.8 | 43.1 | 30.0 | 43.2 | 35.7 | 35.7 | 35.7 |
| Ability to take online courses | 2.7 | 3.1 | 2.0 | 3.1 | 3.1 | 2.8 | 3.7 | 3.3 | 2.0 | 2.2 | 7.5 | 9.0 | 5.2 |
| Your probable field of study: | | | | | | | | | | | | | |
| Arts and Humanities | | | | | | | | | | | | | |
| Art, fine and applied | 2.2 | 3.1 | 0.9 | 1.9 | 4.7 | 9.1 | 0.9 | 1.5 | 1.0 | 0.5 | 1.6 | 2.0 | 1.0 |
| English (language and literature) | 1.3 | 1.4 | 1.1 | 1.3 | 1.6 | 1.8 | 1.2 | 1.6 | 1.0 | 1.4 | 0.9 | 0.6 | 1.3 |
| History | 1.9 | 2.2 | 1.5 | 2.1 | 2.2 | 1.9 | 2.4 | 2.5 | 1.4 | 1.8 | 0.4 | 0.4 | 0.5 |
| Journalism | 0.9 | 0.9 | 1.0 | 0.9 | 0.8 | 0.7 | 1.3 | 0.8 | 1.0 | 1.1 | 1.2 | 1.5 | 0.8 |
| Language and Literature (except English) | 0.4 | 0.4 | 0.4 | 0.4 | 0.4 | 0.4 | 0.3 | 0.4 | 0.4 | 0.6 | 0.0 | 0.0 | 0.1 |
| Music | 1.9 | 2.3 | 1.4 | 2.5 | 2.0 | 1.3 | 0.8 | 3.3 | 1.4 | 1.2 | 2.7 | 3.4 | 1.6 |
| Philosophy | 0.5 | 0.5 | 0.5 | 0.3 | 0.6 | 0.6 | 0.6 | 0.6 | 0.4 | 0.8 | 0.1 | 0.0 | 0.4 |
| Speech | 0.1 | 0.1 | 0.0 | 0.1 | 0.0 | 0.0 | 0.0 | 0.1 | 0.0 | 0.1 | 0.0 | 0.0 | 0.0 |
| Theater or Drama | 0.9 | 1.2 | 0.6 | 1.3 | 1.0 | 1.2 | 0.5 | 1.1 | 0.6 | 0.8 | 0.8 | 0.4 | 1.2 |
| Theology or Religion | 0.3 | 0.4 | 0.1 | 0.1 | 0.8 | 0.1 | 0.3 | 1.8 | 0.0 | 0.3 | 0.1 | 0.0 | 0.3 |
| Other Arts and Humanities | 1.0 | 1.2 | 0.7 | 1.2 | 1.3 | 1.7 | 0.4 | 1.1 | 0.6 | 0.9 | 0.7 | 0.7 | 0.8 |
| Biological Science | | | | | | | | | | | | | |
| Biology (general) | 4.7 | 3.8 | 6.0 | 3.3 | 4.6 | 3.9 | 6.7 | 4.5 | 5.7 | 6.9 | 6.7 | 4.0 | 10.7 |
| Biochemistry or Biophysics | 1.4 | 0.9 | 2.1 | 0.7 | 1.2 | 1.1 | 1.2 | 1.2 | 2.2 | 2.1 | 0.5 | 0.4 | 0.6 |
| Botany | 0.1 | 0.0 | 0.1 | 0.0 | 0.1 | 0.1 | 0.0 | 0.1 | 0.1 | 0.0 | 0.0 | 0.0 | 0.0 |
| Environmental Science | 0.9 | 1.0 | 0.7 | 0.8 | 1.2 | 1.4 | 0.6 | 1.3 | 0.7 | 0.6 | 0.1 | 0.1 | 0.1 |
| Marine (Life) Science | 0.4 | 0.5 | 0.2 | 0.6 | 0.4 | 0.4 | 0.2 | 0.4 | 0.2 | 0.2 | 0.1 | 0.1 | 0.0 |
| Microbiology or Bacteriology | 0.4 | 0.3 | 0.5 | 0.0 | 0.4 | 0.4 | 0.2 | 0.4 | 0.5 | 0.4 | 0.1 | 0.3 | 0.0 |
| Zoology | 0.3 | 0.2 | 0.3 | 0.2 | 0.1 | 0.4 | 0.1 | 0.3 | 0.3 | 0.4 | 0.2 | 0.3 | 0.1 |
| Other Biological Science | 0.5 | 0.3 | 0.9 | 0.3 | 0.4 | 0.4 | 0.2 | 0.4 | 0.9 | 0.8 | 0.2 | 0.7 | 0.5 |
| Other protogreat seletice | 0.0 | 0.7 | 0.5 | U.¬ | 0.7 | U. T | 0.5 | ٠.٦ | 0.5 | 0.0 | 0.0 | 0.7 | 0.5 |

| | All Bacc | | alaureate itutions | | | 4-year Coll | eges | | Unive | ersities | | ck College Universiti | |
|---|--------------|-----------|-----------------------|--------|---------|-------------|----------|---|--------|----------|----------|--------------------------|---------|
| | Institutions | 4-yr Coll | Universities | Public | Private | Nonsec | Catholic | Oth Relig | Public | Private | All HBCU | Public | Private |
| Your probable field of study (continued): | | | | | | | | | | | | | |
| Business | | | | | | | | | | | | | |
| Accounting | 2.8 | 2.9 | 2.7 | 2.7 | 3.2 | 2.7 | 5.5 | 2.8 | 2.8 | 2.4 | 3.7 | 4.1 | 3.2 |
| Business Administration (general) | 4.3 | 4.6 | 3.8 | 4.2 | 5.2 | 5.3 | 5.1 | 5.2 | 3.9 | 3.7 | 3.7 | 3.7 | 3.7 |
| Finance | 2.3 | 1.6 | 3.3 | 1.2 | 2.0 | 2.2 | 3.7 | 1.2 | 2.7 | 5.6 | 1.8 | 1.2 | 2.8 |
| International Business | 1.3 | 1.4 | 1.3 | 1.0 | 1.8 | 2.0 | 1.9 | 1.5 | 1.0 | 2.3 | 0.7 | 0.3 | 1.3 |
| Marketing | 2.6 | 2.6 | 2.5 | 2.4 | 3.0 | 2.9 | 4.7 | 2.3 | 2.5 | 2.6 | 4.2 | 3.8 | 4.9 |
| Management | 4.7 | 5.4 | 3.7 | 5.0 | 5.9 | 6.1 | 6.8 | 5.4 | 3.9 | 3.3 | 6.1 | 5.3 | 7.3 |
| Secretarial Studies | 0.0 | 0.0 | 0.0 | 0.0 | 0.0 | 0.0 | 0.0 | 0.0 | 0.0 | 0.0 | 0.0 | 0.0 | 0.0 |
| Other Business | 1.1 | 1.0 | 1.3 | 0.7 | 1.4 | 1.7 | 1.2 | 1.2 | 1.3 | 1.3 | 1.1 | 1.3 | 8.0 |
| Education | | | | | | | | | | | | | |
| Business Education | 0.1 | 0.2 | 0.1 | 0.2 | 0.2 | 0.2 | 0.1 | 0.2 | 0.1 | 0.1 | 0.1 | 0.2 | 0.0 |
| Elementary Education | 0.6 | 0.9 | 0.2 | 0.9 | 0.9 | 0.6 | 0.9 | 1.2 | 0.2 | 0.1 | 1.3 | 1.7 | 8.0 |
| Music or Art Education | 0.5 | 0.7 | 0.3 | 0.8 | 0.5 | 0.2 | 0.2 | 1.0 | 0.3 | 0.2 | 1.4 | 2.1 | 0.2 |
| Physical Education or Recreation | 1.2 | 1.9 | 0.3 | 2.0 | 1.8 | 1.0 | 0.9 | 2.9 | 0.3 | 0.1 | 3.8 | 5.2 | 1.7 |
| Secondary Education | 2.0 | 2.7 | 1.0 | 2.9 | 2.6 | 1.6 | 3.1 | 3.4 | 1.1 | 0.5 | 2.3 | 2.8 | 1.4 |
| Special Education | 0.2 | 0.3 | 0.1 | 0.3 | 0.2 | 0.1 | 0.3 | 0.3 | 0.1 | 0.0 | 0.1 | 0.2 | 0.0 |
| Other Education | 0.2 | 0.2 | 0.1 | 0.2 | 0.2 | 0.1 | 0.2 | 0.2 | 0.1 | 0.1 | 0.1 | 0.1 | 0.0 |
| Engineering | | | | | | | | | | | | | |
| Aeronautical or Astronautical Engineering | 1.7 | 1.3 | 2.3 | 1.9 | 0.4 | 0.6 | 0.2 | 0.3 | 2.7 | 0.8 | 0.4 | 0.2 | 0.7 |
| Civil Engineering | 2.3 | 1.7 | 3.1 | 2.3 | 1.0 | 0.7 | 1.6 | 1.1 | 3.3 | 2.2 | 1.6 | 1.9 | 1.2 |
| Chemical Engineering | 1.4 | 0.5 | 2.7 | 0.6 | 0.4 | 0.4 | 0.4 | 0.4 | 2.8 | 2.5 | 0.2 | 0.0 | 0.6 |
| Computer Engineering | 2.2 | 1.7 | 3.0 | 2.1 | 1.1 | 1.1 | 1.0 | 1.0 | 3.3 | 1.8 | 3.0 | 3.1 | 3.0 |
| Electrical or Electronic Engineering | 2.0 | 1.3 | 3.0 | 1.8 | 0.8 | 1.0 | 0.8 | 0.6 | 3.3 | 1.9 | 2.1 | 3.0 | 0.7 |
| Industrial Engineering | 0.4 | 0.2 | 0.6 | 0.2 | 0.1 | 0.1 | 0.0 | 0.1 | 0.7 | 0.3 | 1.1 | 1.8 | 0.0 |
| Mechanical Engineering | 4.8 | 3.3 | 6.8 | 4.2 | 2.2 | 2.9 | 2.1 | 1.5 | 7.3 | 5.0 | 2.0 | 2.2 | 1.8 |
| Other Engineering | 2.8 | 1.8 | 4.2 | 2.4 | 0.9 | 1.2 | 0.6 | 0.8 | 4.3 | 4.1 | 1.3 | 1.6 | 1.0 |
| Physical Science | | | | | | | | | | | | | |
| Astronomy | 0.1 | 0.1 | 0.2 | 0.1 | 0.1 | 0.1 | 0.0 | 0.1 | 0.2 | 0.2 | 0.0 | 0.0 | 0.0 |
| Atmospheric Science (incl. Meteorology) | 0.2 | 0.1 | 0.3 | 0.1 | 0.1 | 0.0 | 0.0 | 0.1 | 0.4 | 0.1 | 0.0 | 0.0 | 0.0 |
| Chemistry | 1.3 | 1.2 | 1.4 | 1.1 | 1.3 | 1.1 | 1.4 | 1.4 | 1.3 | 2.0 | 1.2 | 0.4 | 2.4 |
| Earth Science | 0.2 | 0.2 | 0.2 | 0.2 | 0.2 | 0.3 | 0.1 | 0.2 | 0.2 | 0.1 | 0.0 | 0.0 | 0.0 |
| Marine Science (incl. Oceanography) | 0.1 | 0.2 | 0.1 | 0.2 | 0.1 | 0.2 | 0.1 | 0.1 | 0.0 | 0.1 | 0.0 | 0.0 | 0.0 |
| Mathematics | 1.0 | 0.9 | 1.1 | 0.8 | 1.1 | 1.2 | 0.9 | 0.9 | 0.9 | 1.5 | 0.7 | 0.5 | 1.1 |
| Physics | 1.1 | 1.0 | 1.2 | 1.0 | 1.0 | 1.2 | 0.6 | 1.0 | 1.0 | 1.6 | 0.5 | 0.2 | 0.9 |
| Other Physical Science | 0.3 | 0.3 | 0.2 | 0.3 | 0.3 | 0.2 | 0.2 | 0.4 | 0.2 | 0.2 | 0.0 | 0.0 | 0.1 |
| Professional | 0.5 | 0.5 | V | 0.5 | 0.5 | 0.2 | 0.2 | • | 0.2 | 0.2 | 0.0 | 0.0 | • |
| Architecture or Urban Planning | 0.7 | 0.5 | 1.0 | 0.5 | 0.5 | 0.6 | 0.5 | 0.3 | 1.1 | 0.6 | 0.5 | 0.6 | 0.4 |
| Family & Consumer Sciences | 0.7 | 0.0 | 0.0 | 0.0 | 0.0 | 0.0 | 0.0 | 0.3 | 0.0 | 0.0 | 0.5 | 0.0 | 0.4 |
| Health Technology (medical, dental, laboratory) | 0.0 | 0.0 | 0.0 | 0.0 | 0.0 | 0.0 | 0.6 | 0.1 | 0.0 | 0.0 | 0.1 | 0.1 | 0.0 |
| Library or Archival Science | 0.4 | 0.4 | 0.0 | 0.4 | 0.4 | 0.3 | 0.0 | 0.4 | 0.0 | 0.4 | 0.3 | 0.2 | 0.4 |
| Medicine, Dentistry, Veterinary Medicine | 3.0 | 2.6 | 3.7 | 2.2 | 3.1 | 2.3 | 4.0 | 3.5 | 3.2 | 5.3 | 2.4 | 1.6 | 3.5 |
| Nursing | 0.9 | 1.2 | 0.5 | 1.2 | 1.1 | 0.4 | 3.1 | 1.0 | 0.6 | 0.3 | 0.8 | 0.9 | 0.8 |
| Pharmacy | 1.0 | 1.1 | 0.9 | 0.8 | 1.6 | 1.6 | 1.7 | 1.6 | 0.7 | 1.5 | 1.7 | 0.5 | 3.6 |
| Therapy (occupational, physical, speech) | 1.6 | 2.1 | 1.0 | 2.0 | 2.2 | 1.4 | 3.0 | 2.8 | 1.1 | 0.4 | 2.3 | 3.2 | 1.0 |
| Other Professional | 0.6 | 0.8 | 0.4 | 0.9 | 0.7 | 0.5 | 0.8 | 0.8 | 0.4 | 0.4 | 0.5 | 0.6 | 0.4 |
| Other Froicasional | 0.0 | 0.0 | דיט | 0.5 | 0.7 | 0.5 | 0.0 | 0.0 | 0.7 | 0.0 | 0.5 | 0.0 | ٠.٦ |

| | All Bacc | | alaureate titutions | | | 4-year Coll | eges | | Unive | ersities | Black Colleges and Universities | | |
|---|--------------|-----------|------------------------|--------|---------|-------------|----------|-----------|--------|----------|------------------------------------|--------|---------|
| | Institutions | 4-yr Coll | Universities | Public | Private | Nonsec | Catholic | Oth Relig | Public | Private | All HBCU | Public | Private |
| Your probable field of study (continued): | | | | | | | | | | | | | |
| Social Science | | | | | | | | | | | | | |
| Anthropology | 0.2 | 0.2 | 0.3 | 0.2 | 0.2 | 0.3 | 0.1 | 0.2 | 0.3 | 0.4 | 0.0 | 0.0 | 0.1 |
| Economics | 1.1 | 0.2 | 1.5 | 0.5 | 1.3 | 2.0 | 0.1 | 0.2 | 0.5 | 3.7 | 0.0 | 0.0 | 1.0 |
| | | | | | | | | | | | | 1 | |
| Ethnic Studies | 0.0 | 0.0 | 0.0 | 0.1 | 0.0 | 0.0 | 0.0 | 0.0 | 0.0 | 0.1 | 0.0 | 0.0 | 0.0 |
| Geography | 0.1 | 0.1 | 0.1 | 0.1 | 0.1 | 0.1 | 0.0 | 0.1 | 0.1 | 0.0 | 0.2 | 0.1 | 0.2 |
| Political Science (gov't., international relations) | 3.7 | 3.5 | 4.0 | 3.2 | 3.8 | 4.2 | 4.1 | 3.4 | 3.1 | 7.2 | 3.9 | 2.0 | 6.7 |
| Psychology | 2.7 | 3.0 | 2.4 | 3.0 | 3.0 | 3.0 | 3.0 | 3.1 | 2.5 | 2.1 | 3.8 | 4.4 | 2.9 |
| Public Policy | 0.1 | 0.1 | 0.2 | 0.0 | 0.1 | 0.1 | 0.1 | 0.1 | 0.1 | 0.4 | 0.1 | 0.0 | 0.2 |
| Social Work | 0.2 | 0.2 | 0.1 | 0.2 | 0.2 | 0.1 | 0.2 | 0.5 | 0.1 | 0.0 | 0.7 | 1.0 | 0.3 |
| Sociology | 0.5 | 0.6 | 0.4 | 0.6 | 0.5 | 0.4 | 0.6 | 0.5 | 0.5 | 0.3 | 1.1 | 1.2 | 0.9 |
| Women's Studies | 0.0 | 0.0 | 0.0 | 0.0 | 0.0 | 0.0 | 0.0 | 0.0 | 0.0 | 0.0 | 0.1 | 0.0 | 0.2 |
| Other Social Science | 0.3 | 0.4 | 0.2 | 0.4 | 0.3 | 0.3 | 0.3 | 0.3 | 0.2 | 0.3 | 0.4 | 0.4 | 0.4 |
| Technical | | | | | | | | | | | | | |
| Building Trades | 0.0 | 0.0 | 0.0 | 0.1 | 0.0 | 0.0 | 0.0 | 0.0 | 0.1 | 0.0 | 0.0 | 0.0 | 0.0 |
| Data Processing or Computer Programming | 1.1 | 1.2 | 0.9 | 1.3 | 1.1 | 1.0 | 0.6 | 1.3 | 1.0 | 0.6 | 1.2 | 0.0 | 1.5 |
| | 0.3 | 0.3 | 0.9 | 0.3 | 0.4 | 0.7 | 0.0 | 0.3 | 0.2 | 0.0 | 0.7 | 1.1 | 0.2 |
| Drafting or Design | | | | | | | | | | | | 1 | |
| Electronics | 0.1 | 0.2 | 0.1 | 0.2 | 0.1 | 0.2 | 0.0 | 0.1 | 0.1 | 0.0 | 0.1 | 0.1 | 0.0 |
| Mechanics | 0.1 | 0.1 | 0.0 | 0.1 | 0.1 | 0.1 | 0.0 | 0.2 | 0.0 | 0.0 | 0.0 | 0.0 | 0.0 |
| Other Technical | 0.1 | 0.1 | 0.1 | 0.1 | 0.1 | 0.1 | 0.0 | 0.3 | 0.1 | 0.1 | 0.0 | 0.0 | 0.0 |
| Other Fields | | | | | | | | | | | | | |
| Agriculture | 0.8 | 0.8 | 0.7 | 1.1 | 0.3 | 0.3 | 0.0 | 0.5 | 0.9 | 0.1 | 1.4 | 2.3 | 0.1 |
| Communications | 1.3 | 1.3 | 1.3 | 1.3 | 1.3 | 1.2 | 1.5 | 1.4 | 1.3 | 1.3 | 2.4 | 2.7 | 1.9 |
| Computer Science | 1.9 | 1.8 | 1.9 | 2.0 | 1.6 | 1.6 | 1.4 | 1.7 | 2.0 | 1.1 | 3.3 | 3.3 | 3.4 |
| Forestry | 0.2 | 0.2 | 0.2 | 0.2 | 0.1 | 0.0 | 0.1 | 0.2 | 0.2 | 0.0 | 0.3 | 0.5 | 0.0 |
| Kinesiology | 0.8 | 1.0 | 0.6 | 1.3 | 0.6 | 0.3 | 0.3 | 1.0 | 0.7 | 0.1 | 0.4 | 0.3 | 0.4 |
| Law Enforcement | 2.2 | 3.4 | 0.6 | 3.8 | 2.8 | 2.5 | 2.6 | 3.3 | 0.6 | 0.4 | 4.4 | 4.8 | 3.8 |
| Military Science | 0.3 | 0.4 | 0.1 | 0.6 | 0.2 | 0.1 | 0.3 | 0.2 | 0.1 | 0.1 | 0.1 | 0.1 | 0.1 |
| Other Field | 1.5 | 1.8 | 1.1 | 1.5 | 2.2 | 2.6 | 1.1 | 2.4 | 1.2 | 0.7 | 1.5 | 1.9 | 1.1 |
| Undecided | 6.2 | 6.8 | 5.3 | 7.3 | 6.0 | 6.0 | 6.4 | 5.9 | 5.5 | 4.9 | 3.3 | 3.5 | 2.8 |
| | 0.2 | 0.0 | 3.3 | 7.5 | 0.0 | 0.0 | 0.4 | 3.9 | 5.5 | 4.9 | 3.3 | 3.3 | 2.0 |
| Objectives considered to be "Essential" or | | | | | | | | | | | | | |
| "Very Important": | | | | | | | | | | | | | |
| Becoming accomplished in one of the performing arts | | | | | | | | | | | | | |
| (acting, dancing, etc.) | 15.3 | 16.6 | 13.3 | 16.0 | 17.5 | 18.4 | 13.9 | 18.1 | 12.5 | 16.1 | 27.8 | 30.6 | 23.8 |
| Becoming an authority in my field | 60.9 | 60.7 | 61.1 | 60.2 | 61.4 | 61.3 | 61.8 | 61.4 | 59.6 | 66.7 | 73.4 | 71.6 | 76.1 |
| Obtaining recognition from my colleagues for | | | | | | | | | | | | | |
| contributions to my special field | 56.8 | 55.4 | 58.9 | 55.0 | 56.1 | 57.2 | 58.3 | 53.9 | 58.1 | 62.0 | 68.7 | 67.0 | 71.2 |
| Influencing the political structure | 23.8 | 24.3 | 22.9 | 24.1 | 24.7 | 24.6 | 25.0 | 24.5 | 21.3 | 28.7 | 40.6 | 39.8 | 41.7 |
| Influencing social values | 39.3 | 41.1 | 36.6 | 39.9 | 42.8 | 41.5 | 42.7 | 44.1 | 35.0 | 42.5 | 56.8 | 53.9 | 61.1 |
| Raising a family | 74.8 | 75.0 | 74.5 | 74.8 | 75.4 | 71.6 | 79.3 | 77.7 | 74.1 | 76.1 | 81.9 | 80.4 | 84.1 |
| Being very well off financially | 79.1 | 78.4 | 80.2 | 79.5 | 76.9 | 76.8 | 82.6 | 74.5 | 81.1 | 77.0 | 88.0 | 85.3 | 91.9 |
| Helping others who are in difficulty | 61.4 | 61.9 | 60.8 | 60.4 | 63.8 | 60.5 | 64.9 | 66.9 | 59.1 | 67.1 | 75.3 | 72.1 | 79.9 |
| Making a theoretical contribution to science | 24.3 | 21.4 | 28.6 | 21.1 | 21.8 | 21.7 | 23.5 | 21.1 | 28.2 | 30.2 | 32.8 | 32.0 | 34.0 |
| Writing original works (poems, novels, short stories, | 24.5 | 21.4 | 20.0 | | 21.0 | | ۷., | 21.1 | 20.2 | 30.2 | 52.0 | 32.0 | J+.U |
| etc.) | 15.8 | 17.1 | 14.0 | 16.3 | 18.2 | 19.6 | 16.3 | 17.6 | 13.1 | 17.1 | 29.5 | 30.2 | 28.5 |
| | 13.0 | 17.1 | 14.0 | 10.5 | 10.2 | 0.61 | 10.5 | 17.0 | 13.1 | 17.1 | 29.5 | 30.2 | 20.3 |
| Creating artistic work (painting, sculpture, | 143 | 15.0 | 11.0 | 117 | 17 F | 24.2 | 12.1 | 15.2 | 11 5 | 12.4 | 25.2 | 27.1 | 22 C |
| decorating, etc.) | 14.3 | 15.9 | 11.9 | 14.7 | 17.5 | 21.2 | 13.1 | 15.3 | 11.5 | 13.4 | 25.3 | 27.1 | 22.6 |
| Becoming successful in a business of my own | 46.3 | 46.9 | 45.3 | 45.5 | 48.9 | 50.4 | 51.9 | 46.0 | 44.5 | 48.1 | 71.2 | 70.4 | 72.4 |
| Becoming involved in programs to clean up the | | | | | | | | | | | | | |
| environment | 24.2 | 23.9 | 24.6 | 22.0 | 26.5 | 28.4 | 25.2 | 24.9 | 23.8 | 27.8 | 43.6 | 41.9 | 46.1 |

| | All Bacc | | | | | 4-year Coll | eges | | Unive | ersities | Black Colleges and Universities | | |
|--|--------------|-----------|--------------|--------|---------|-------------|----------|-----------|--------|--------------|------------------------------------|--------|---------|
| | Institutions | 4-yr Coll | Universities | Public | Private | Nonsec | Catholic | Oth Relig | Public | Private | All HBCU | Public | Private |
| Objectives considered to be "Essential" or "Very Important": | | | | | | | | | | | | | |
| Developing a meaningful philosophy of life | 48.8 | 47.9 | 50.1 | 46.5 | 49.8 | 50.8 | 48.0 | 49.6 | 48.3 | 57.0 | 57.6 | 55.1 | 61.2 |
| Participating in a community action program | 24.3 | 24.3 | 24.1 | 22.3 | 27.2 | 26.2 | 27.4 | 28.1 | 22.2 | 31.2 | 47.2 | 43.0 | 53.6 |
| Helping to promote racial understanding | 30.0 | 30.5 | 29.4 | 28.7 | 32.9 | 32.3 | 33.0 | 33.4 | 28.2 | 33.7 | 55.0 | 49.8 | 62.7 |
| Keeping up to date with political affairs | 39.2 | 37.5 | 41.8 | 36.6 | 38.6 | 40.2 | 40.2 | 36.2 | 39.6 | 49.9 | 46.3 | 41.5 | 53.5 |
| Becoming a community leader | 35.4 | 35.7 | 35.0 | 34.4 | 37.5 | 36.1 | 37.9 | 38.9 | 32.9 | 42.6 | 56.7 | 52.5 | 62.9 |
| Improving my understanding of other | | | | | | | | | | | | | |
| countries/cultures | 44.5 | 43.6 | 45.8 | 41.7 | 46.1 | 48.0 | 44.5 | 44.8 | 43.4 | 54.7 | 55.9 | 51.9 | 61.7 |
| Adopting "green" practices to protect the | | | | | | | | | | | | | |
| environment | 36.0 | 34.2 | 38.6 | 32.9 | 36.1 | 39.7 | 35.9 | 32.5 | 37.7 | 42.1 | 44.3 | 43.1 | 46.1 |
| Student estimates "Very Good Chance" that | | | | | | | | | | | | | |
| they will: | | | | | | | | | | | | | |
| Change major field | 12.3 | 11.7 | 13.2 | 12.4 | 10.6 | 10.4 | 10.9 | 10.7 | 13.1 | 13.5 | 9.4 | 8.9 | 10.0 |
| Change career choice | 11.3 | 10.7 | 12.3 | 10.5 | 11.0 | 11.5 | 10.2 | 10.7 | 11.6 | 15.0 | 7.8 | 7.9 | 7.6 |
| Participate in student government | 6.1 | 6.0 | 6.1 | 5.7 | 6.5 | 6.7 | 6.3 | 6.3 | 5.3 | 8.9 | 14.6 | 13.4 | 16.3 |
| Get a job to help pay for college expenses | 41.5 | 40.4 | 43.1 | 40.2 | 40.6 | 40.3 | 41.0 | 40.8 | 44.4 | 38.5 | 36.8 | 36.1 | 37.8 |
| Work full-time while attending college | 5.7 | 6.9 | 4.0 | 8.3 | 4.9 | 5.0 | 5.1 | 4.6 | 4.1 | 3.6 | 11.0 | 12.0 | 9.6 |
| Join a social fraternity or sorority | 8.2 | 7.7 | 9.0 | 7.8 | 7.5 | 7.5 | 5.6 | 8.4 | 8.8 | 9.6 | 30.7 | 30.7 | 30.8 |
| Play club, intramural, or recreational sports | 39.5 | 37.3 | 42.7 | 36.4 | 38.5 | 37.1 | 41.8 | 38.6 | 41.8 | 46.0 | 29.3 | 28.9 | 29.8 |
| Play intercollegiate athletics (eg NCAA or | 33.3 | 37.5 | , | 50 | 50.5 | 57 | | 50.0 | | | | | |
| NAIA-sponsored) | 18.1 | 25.2 | 7.5 | 19.1 | 33.5 | 30.8 | 27.6 | 38.8 | 6.7 | 10.3 | 29.0 | 31.9 | 24.6 |
| Make at least a "B" average | 64.4 | 61.4 | 69.1 | 59.0 | 64.5 | 65.2 | 66.4 | 63.1 | 67.4 | 75.2 | 65.0 | 60.4 | 71.9 |
| Need extra time to complete your degree | 0 | 0 | 03.1 | 33.0 | 0 113 | 03.2 | 00.1 | 03.1 | 07.1 | 73.2 | 03.0 | 00.1 | , |
| requirements | 5.8 | 6.2 | 5.3 | 6.4 | 6.0 | 5.0 | 6.4 | 6.8 | 5.7 | 4.1 | 10.6 | 12.8 | 7.4 |
| Participate in student protests or demonstrations | 5.2 | 5.1 | 5.4 | 4.4 | 6.0 | 6.9 | 5.2 | 5.4 | 4.9 | 7.3 | 9.7 | 8.7 | 11.1 |
| Transfer to another college before graduating | 6.5 | 8.1 | 4.1 | 8.9 | 7.0 | 5.8 | 6.1 | 8.6 | 4.3 | 3.3 | 14.8 | 16.0 | 12.9 |
| Be satisfied with your college | 52.0 | 48.4 | 57.5 | 45.7 | 52.0 | 54.7 | 51.8 | 49.2 | 55.5 | 65.1 | 41.0 | 35.3 | 49.4 |
| Participate in volunteer or community service work | 20.1 | 18.5 | 22.5 | 15.2 | 22.8 | 22.0 | 23.3 | 23.6 | 19.1 | 34.9 | 29.0 | 20.9 | 40.9 |
| Seek personal counseling | 6.8 | 6.7 | 6.9 | 6.5 | 6.9 | 7.1 | 7.0 | 6.8 | 6.9 | 6.8 | 12.7 | 12.4 | 13.2 |
| Communicate regularly with your professors | 32.5 | 32.0 | 33.1 | 28.8 | 36.4 | 39.4 | 33.7 | 34.5 | 30.2 | 43.9 | 35.1 | 31.5 | 40.5 |
| Socialize with someone of another racial/ethnic group | 59.8 | 57.0 | 64.0 | 55.5 | 59.1 | 60.3 | 56.1 | 59.1 | 61.9 | 71.7 | 49.3 | 45.2 | 55.5 |
| Participate in student clubs/groups | 37.1 | 33.0 | 43.3 | 31.0 | 35.6 | 38.0 | 36.1 | 32.9 | 39.8 | 55.9 | 35.4 | 31.0 | 41.9 |
| Participate in a study abroad program | 20.8 | 19.3 | 23.1 | 15.6 | 24.3 | 26.6 | 22.2 | 22.8 | 20.0 | 34.3 | 21.9 | 18.8 | 26.5 |
| Have a roommate of different race/ethnicity | 25.0 | 24.0 | 26.4 | 23.0 | 25.3 | 26.8 | 19.6 | 26.2 | 23.8 | 34.3 35.9 | 16.6 | 16.3 | 17.0 |
| Discuss course content with students outside of class | 40.2 | 35.8 | 46.8 | 33.4 | 39.0 | 42.3 | 34.8 | 37.3 | 44.0 | 56.8 | 31.0 | 24.9 | 40.0 |
| Work on a professor's research project | 28.4 | 29.1 | 27.4 | 28.4 | 39.0 | 30.9 | 29.3 | 29.7 | 26.3 | 31.5 | 42.6 | 39.1 | 47.6 |
| | 20.4 | 29.1 | 27.4 | 20.4 | 30.1 | 30.9 | 29.5 | 29.7 | 20.5 | 31.3 | 42.0 | 39.1 | 47.0 |
| Do you give the Higher Education Research | | | | | | | | | | | | | |
| Institute (HERI) permission to include your ID | | | | | | | | | | | | | |
| number should your college request the data for | | | | | | | | | | | | | |
| additional research analyses? | | | | | | | | | | | | | |
| Yes | 67.8 | 69.4 | 65.2 | 72.7 | 64.9 | 63.2 | 63.8 | 67.3 | 66.9 | 59.2 | 59.4 | 63.2 | 54.0 |
| No | 32.2 | 30.6 | 34.8 | 27.3 | 35.1 | 36.8 | 36.2 | 32.7 | 33.1 | 40.8 | 40.6 | 36.8 | 46.0 |


2009 CIRP Freshman Survey Weighted National Norms—Men

| | All Bacc | | laureate itutions | | 4 | 4-year Coll | eges | | Unive | ersities | Black Colleges and Universities | | |
|---|--------------|-----------|----------------------|--------|---------|-------------|----------|-----------|--------|----------|------------------------------------|--------|---------|
| | Institutions | 4-yr Coll | Universities | Public | Private | Nonsec | Catholic | Oth Relig | Public | Private | All HBCU | Public | Private |
| CIRP Construct: Habits of Mind | | - | | | | | | | | | | | |
| High Construct Score Group | 27.7 | 25.2 | 31.3 | 24.2 | 26.7 | 29.5 | 24.9 | 24.3 | 28.8 | 41.2 | 28.4 | 24.4 | 34.6 |
| Average Construct Score Group | 38.0 | 37.1 | 39.2 | 37.8 | 36.1 | 35.1 | 37.1 | 36.7 | 39.9 | 36.6 | 32.5 | 31.5 | 34.1 |
| Low Construct Score Group | 34.3 | 37.7 | 29.4 | 38.0 | 37.3 | 35.4 | 38.0 | 38.9 | 31.3 | 22.2 | 39.0 | 44.1 | 31.3 |
| Mean Score | 50.2 | 49.5 | 51.1 | 49.4 | 49.7 | 50.2 | 49.5 | 49.3 | 50.6 | 53.1 | 49.7 | 48.8 | 51.1 |
| CIRP Construct: Academic Self-Concept | | | | | | | | | | | | | |
| High Construct Score Group | 29.9 | 24.0 | 38.5 | 22.8 | 25.5 | 26.4 | 22.9 | 25.7 | 34.9 | 52.3 | 30.8 | 27.5 | 35.9 |
| Average Construct Score Group | 40.6 | 39.7 | 41.9 | 40.0 | 39.2 | 39.2 | 41.8 | 38.0 | 43.7 | 34.9 | 34.8 | 33.6 | 36.6 |
| Low Construct Score Group | 29.5 | 36.4 | 19.6 | 37.1 | 35.3 | 34.4 | 35.2 | 36.3 | 21.4 | 12.7 | 34.4 | 38.9 | 27.5 |
| Mean Score | 50.4 | 49.0 | 52.5 | 48.8 | 49.3 | 49.4 | 49.0 | 49.3 | 51.9 | 55.0 | 50.0 | 49.1 | 51.4 |
| CIRP Construct: Social Self-Concept | | | | | | | | | | | | | |
| High Construct Score Group | 34.9 | 35.0 | 34.8 | 34.1 | 36.1 | 34.5 | 36.1 | 37.8 | 32.8 | 42.5 | 51.3 | 48.7 | 55.3 |
| Average Construct Score Group | 37.4 | 37.2 | 37.6 | 37.4 | 36.9 | 37.2 | 38.0 | 36.2 | 38.4 | 34.9 | 28.9 | 28.2 | 30.0 |
| Low Construct Score Group | 27.7 | 27.8 | 27.5 | 28.4 | 27.0 | 28.4 | 25.9 | 26.0 | 28.8 | 22.6 | 19.8 | 23.0 | 14.8 |
| Mean Score | 50.7 | 50.7 | 50.6 | 50.5 | 50.9 | 50.5 | 51.1 | 51.3 | 50.2 | 52.2 | 54.0 | 53.3 | 55.0 |
| CIRP Construct: Pluralistic Orientation | | | | | | | | | | | | | |
| High Construct Score Group | 29.0 | 27.5 | 31.2 | 27.0 | 28.1 | 30.1 | 26.3 | 26.5 | 29.2 | 38.9 | 32.8 | 29.7 | 37.5 |
| Average Construct Score Group | 36.8 | 35.9 | 38.0 | 36.3 | 35.5 | 35.3 | 37.1 | 35.0 | 38.4 | 36.5 | 33.0 | 33.5 | 32.3 |
| Low Construct Score Group | 34.3 | 36.6 | 30.8 | 36.7 | 36.5 | 34.6 | 36.6 | 38.4 | 32.4 | 24.7 | 34.2 | 36.8 | 30.2 |
| Mean Score | 50.2 | 49.8 | 50.9 | 49.7 | 49.8 | 50.3 | 49.7 | 49.3 | 50.5 | 52.5 | 50.4 | 49.6 | 51.7 |
| CIRP Construct: Social Agency | | | | | | | | | | | | | |
| High Construct Score Group | 24.9 | 25.1 | 24.5 | 23.2 | 27.6 | 26.8 | 28.0 | 28.3 | 22.5 | 32.1 | 49.0 | 43.8 | 56.8 |
| Average Construct Score Group | 39.7 | 39.6 | 39.9 | 39.3 | 40.1 | 38.8 | 40.5 | 41.2 | 39.8 | 40.4 | 34.2 | 37.5 | 29.5 |
| Low Construct Score Group | 35.4 | 35.3 | 35.5 | 37.5 | 32.3 | 34.4 | 31.5 | 30.5 | 37.7 | 27.5 | 16.7 | 18.7 | 13.7 |
| Mean Score | 47.3 | 47.4 | 47.3 | 46.8 | 48.1 | 47.8 | 48.3 | 48.4 | 46.8 | 49.2 | 53.0 | 51.8 | 54.8 |
| CIRP Construct: College Reputation Orientation | | | | | | | | | | | | | |
| High Construct Score Group | 28.0 | 24.5 | 33.1 | 21.6 | 28.5 | 30.6 | 31.0 | 25.1 | 29.5 | 46.8 | 32.4 | 22.2 | 47.5 |
| Average Construct Score Group | 27.4 | 27.5 | 27.3 | 27.6 | 27.3 | 28.4 | 27.8 | 26.0 | 28.4 | 23.3 | 23.6 | 25.6 | 20.6 |
| Low Construct Score Group | 44.6 | 48.0 | 39.5 | 50.8 | 44.2 | 41.1 | 41.1 | 48.9 | 42.1 | 29.9 | 44.0 | 52.1 | 31.9 |
| Mean Score | 48.1 | 47.3 | 49.1 | 46.8 | 48.1 | 48.6 | 48.8 | 47.3 | 48.6 | 51.3 | 48.1 | 46.5 | 50.4 |
| CIRP Construct: Likelihood of College Involvement | | | | | | | | | | | | | |
| High Construct Score Group | 18.7 | 16.6 | 21.9 | 13.6 | 20.7 | 22.5 | 19.8 | 19.2 | 18.0 | 36.2 | 24.3 | 18.8 | 32.5 |
| Average Construct Score Group | 37.8 | 36.1 | 40.5 | 35.6 | 36.7 | 35.9 | 37.3 | 37.4 | 40.6 | 40.1 | 32.5 | 32.4 | 32.8 |
| Low Construct Score Group | 43.4 | 47.3 | 37.6 | 50.8 | 42.6 | 41.6 | 42.9 | 43.4 | 41.4 | 23.7 | 43.1 | 48.8 | 34.7 |
| Mean Score | 44.0 | 43.4 | 45.0 | 42.7 | 44.2 | 44.5 | 44.1 | 44.0 | 44.3 | 47.6 | 44.5 | 43.3 | 46.2 |

Note: CIRP Constructs are scored on a normal curve, a "Low" score represents students who are one-half standard deviation or more below the mean, a "High" score represents students who are one-half standard deviation or more above the mean, and an "Average" score represents students whose scores are within one-half standard deviation of the mean.

2009 National Norms

First-Time Full-Time Freshmen Women



| | All Bacc | | alaureate titutions | | | 4-year Coll | eges | | Unive | ersities | | ck College Universiti | |
|---|--------------|------------|------------------------|------------|------------|-------------|------------|-------------|------------|------------|------------|--------------------------|------------|
| | Institutions | 4-yr Coll | Universities | Public | Private | Nonsec | Catholic | Oth Relig | Public | Private | All HBCU | Public | Private |
| First-time, Full-time Freshmen | 121,282 | 68,729 | 52,553 | 23,404 | 45,325 | 17,087 | 12,453 | 15,785 | 32,888 | 19,665 | 3,317 | 1,366 | 1,951 |
| How old will you be on December 31 of this year? | | | | | | | | | | | | | |
| 17 or younger | 2.0 | 2.0 | 2.1 | 2.1 | 1.9 | 1.9 | 2.1 | 1.8 | 2.0 | 2.4 | 3.0 | 2.4 | 3.9 |
| 18 | 72.0 | 72.5 | 71.2 | 74.3 | 70.1 | 71.4 | 72.6 | 67.4 | 70.9 | 72.6 | 70.9 | 68.4 | 74.4 |
| 19 | 24.9 | 24.2 | 26.2 | 22.3 | 26.6 | 25.0 | 24.2 | 29.4 | 26.6 | 24.5 | 23.9 | 26.3 | 20.5 |
| 20 or older | 1.0 | 1.3 | 0.6 | 1.3 | 1.4 | 1.6 | 1.0 | 1.3 | 0.6 | 0.6 | 2.2 | 2.9 | 1.2 |
| Is English your native language? | | | | | | | | | | | | | |
| Yes | 91.3 | 92.9 | 88.6 | 92.5 | 93.5 | 92.2 | 91.7 | 95.7 | 88.7 | 88.2 | 98.9 | 99.0 | 98.9 |
| No | 8.7 | 7.1 | 11.4 | 7.5 | 6.5 | 7.8 | 8.3 | 4.3 | 11.3 | 11.8 | 1.1 | 1.0 | 1.1 |
| In what year did you graduate from high school? | | | | | | | | | | | | | |
| 2009 | 98.6 | 98.2 | 99.2 | 98.2 | 98.0 | 97.6 | 98.9 | 98.0 | 99.3 | 98.9 | 97.3 | 96.5 | 98.4 |
| 2008 | 1.0 | 1.2 | 0.6 | 1.1 | 1.4 | 1.8 | 0.7 | 1.4 | 0.5 | 1.0 | 1.6 | 1.9 | 1.2 |
| 2007 or earlier | 0.3 0.1 | 0.4 0.2 | 0.1 0.0 | 0.5 0.2 | 0.4 0.1 | 0.5 0.1 | 0.3 0.1 | 0.3 | 0.2 0.0 | 0.1 0.0 | 0.9 | 1.4 0.2 | 0.3 0.1 |
| Passed G.E.D./Never completed high school | 0.1 | 0.2 | 0.0 | 0.2 | 0.1 | 0.1 | 0.1 | 0.2 | 0.0 | 0.0 | 0.2 | 0.2 | 0.1 |
| How many miles is this college from your | | | | | | | | | | | | | |
| permanent home? 5 or less | 4.9 | 6.1 | 2.8 | 7.2 | 4.8 | 3.9 | 7.3 | 4.5 | 2.8 | 3.0 | 5.6 | 5.3 | 6.1 |
| 6 to 10 | 6.6 | 8.5 | 3.5 | 10.2 | 6.2 | 5.3 | 10.4 | 5.0 | 3.4 | 3.9 | 6.7 | 5.5 | 8.4 |
| 11 to 50 | 24.5 | 27.1 | 20.2 | 31.1 | 22.0 | 19.4 | 31.5 | 19.6 | 21.8 | 14.1 | 14.2 | 15.0 | 13.1 |
| 51 to 100 | 18.1 | 18.1 | 18.1 | 19.4 | 16.5 | 14.1 | 17.6 | 18.3 | 20.3 | 9.9 | 14.5 | 17.1 | 10.8 |
| 101 to 500 | 32.4 | 27.4 | 40.8 | 25.5 | 29.8 | 28.1 | 24.6 | 34.2 | 42.3 | 34.9 | 32.9 | 38.4 | 25.2 |
| Over 500 | 13.5 | 12.8 | 14.7 | 6.6 | 20.7 | 29.2 | 8.7 | 18.5 | 9.4 | 34.3 | 26.0 | 18.6 | 36.4 |
| What was your average grade in high school? | | | | | | | | | | | | | |
| A or A+ | 25.0 | 20.2 | 32.8 | 16.5 | 25.0 | 24.5 | 21.7 | 27.2 | 29.6 | 45.3 | 12.2 | 9.8 | 15.6 |
| A- | 27.0 | 24.2 | 31.6 | 22.8 | 26.0 | 27.7 | 26.3 | 24.2 | 31.1 | 33.6 | 13.2 | 11.5 | 15.7 |
| B+ | 21.6 | 23.3 | 18.8 | 24.8 | 21.4 | 22.4 | 23.6 | 19.2 | 20.2 | 13.4 | 23.5 | 23.3 | 23.9 |
| В | 18.0 | 21.1 | 13.0 | 23.9 | 17.5 | 17.4 | 19.7 | 16.4 | 14.8 | 6.4 | 20.7 | 21.5 | 19.5 |
| B- | 5.2 | 6.8 | 2.5 | 7.6 | 5.8 | 5.0 | 5.4 | 6.8 | 2.9 | 1.0 | 13.1 | 14.5 | 11.1 |
| C+ | 2.4 | 3.3 | 0.9 | 3.4 | 3.1 | 2.2 | 2.6 | 4.3 | 1.1 | 0.3 | 12.9 | 14.7 | 10.2 |
| C | 0.8 | 1.1 | 0.3 | 1.0 | 1.1 | 0.8 | 8.0 | 1.7 | 0.3 | 0.1 | 4.2 | 4.6 | 3.8 |
| D | 0.0 | 0.0 | 0.0 | 0.0 | 0.1 | 0.1 | 0.0 | 0.1 | 0.0 | 0.0 | 0.2 | 0.1 | 0.2 |
| From what kind of high school did you graduate? | 70.0 | 70.0 | 70.0 | | 70.4 | 74.5 | CF 4 | 76.0 | 00.0 | 60.7 | 70.0 | 04.0 | 74.0 |
| Public school (not charter or magnet) | 79.0 | 79.0 | 78.9 | 84.4 | 72.1 | 71.5 | 65.4 | 76.2 | 83.2 | 62.7 | 78.8 | 84.3 | 71.0 |
| Public charter school Public magnet school | 1.8 3.3 | 2.2 3.1 | 1.2 3.7 | 2.4 3.1 | 1.9 3.1 | 1.9 3.7 | 2.1 2.3 | 1.7 3.0 | 1.3 3.6 | 1.1 4.1 | 5.5 8.2 | 4.6 7.4 | 6.8 9.3 |
| Private religious/parochial school | 9.9 | 9.9 | 10.1 | 7.2 | 13.3 | 10.0 | 2.3 | 3.0 11.4 | 8.1 | 17.3 | 5.2 | 2.9 | 9.5 8.4 |
| Private independent college-prep school | 5.3 | 5.0 | 5.8 | 2.4 | 8.4 | 12.2 | 6.5 | 5.6 | 3.5 | 14.5 | 2.2 | 0.8 | 4.2 |
| Home school | 0.6 | 0.8 | 0.3 | 0.5 | 1.1 | 0.6 | 0.5 | 2.0 | 0.3 | 0.2 | 0.1 | 0.0 | 0.2 |
| Prior to this term, have you ever taken courses for | 3.0 | 3.0 | 3.3 | 3.3 | *** | 3.0 | 3.3 | | 3.3 | J.E | | 3.0 | 7.2 |
| credit at this institution? | | | | | | | | | | | | | |
| No | 96.2 | 95.8 | 96.8 | 95.7 | 95.9 | 95.8 | 95.3 | 96.3 | 96.8 | 96.7 | 92.5 | 94.6 | 89.6 |
| Yes | 3.8 | 4.2 | 3.2 | 4.3 | 4.1 | 4.2 | 4.7 | 3.7 | 3.2 | 3.3 | 7.5 | 5.4 | 10.4 |
| Since leaving high school, have you ever taken courses, whether for credit or not for credit, at any other institution (university, 4- or 2-year college, technical, vocational, or business school)? | 99.0 | 00.4 | 07.2 | 00.7 | 00.1 | 00.4 | 00.4 | 07.6 | 96.0 | 00 F | OF 1 | 05.0 | 02.0 |
| No Yes | 88.0 | 88.4 | 87.2 | 88.7 | 88.1 | 88.4 | 88.4 | 87.6 | 86.9 | 88.5 | 85.1 | 85.9 | 83.8 |
| Yes | 12.0 | 11.6 | 12.8 | 11.3 | 11.9 | 11.6 | 11.6 | 12.4 | 13.1 | 11.5 | 14.9 | 14.1 | 16.2 |

| | All Bacc | | alaureate itutions | | | 4-year Coll | eges | | Unive | ersities | | ck College Universit | |
|---|--|--|---|--|-----------------------------------|--|--|---|---|---|---|---|--|
| | Institutions | 4-yr Coll | Universities | Public | Private | Nonsec | Catholic | Oth Relig | Public | Private | All HBCU | Public | Private |
| Where do you plan to live during the fall term? With my family or other relatives Other private home, apartment, or room College residence hall Fraternity or sorority house Other campus student housing Other | 14.5 2.7 79.2 0.4 2.9 0.2 | 19.4 2.5 74.9 0.1 3.0 0.2 | 6.7 3.2 86.2 0.9 2.8 0.3 | 25.5 3.3 66.6 0.1 4.2 0.3 | 11.4 1.4 85.6 0.0 1.5 | 11.0 2.3 85.0 0.0 1.5 0.1 | 18.9 1.0 78.9 0.0 1.0 0.1 | 7.9 0.6 89.6 0.1 1.7 0.2 | 6.9 3.9 84.7 1.1 3.2 0.3 | 6.1 0.4 92.3 0.1 1.2 0.0 | 8.3 2.6 85.2 0.0 3.4 0.5 | 5.2 2.7 87.5 0.0 4.0 0.7 | 12.6 2.3 82.1 0.0 2.7 0.3 |
| To how many colleges other than this one did you apply for admission this year? None One Two Three Four Five Six Seven to ten Eleven or more | 13.1 | 13.6 | 12.2 | 14.7 | 12.1 | 11.6 | 9.2 | 14.2 | 13.4 | 7.8 | 9.0 | 9.7 | 8.1 |
| | 10.5 | 11.2 | 9.3 | 12.2 | 9.8 | 8.7 | 7.8 | 12.1 | 10.3 | 5.7 | 7.9 | 8.4 | 7.1 |
| | 13.2 | 14.2 | 11.5 | 15.6 | 12.4 | 10.9 | 10.6 | 14.7 | 12.6 | 7.1 | 12.0 | 12.1 | 11.9 |
| | 15.7 | 17.1 | 13.3 | 18.4 | 15.5 | 13.9 | 15.1 | 17.2 | 14.3 | 9.3 | 18.2 | 18.5 | 17.8 |
| | 13.4 | 14.3 | 11.8 | 14.5 | 14.1 | 13.7 | 14.9 | 13.9 | 12.2 | 10.3 | 17.5 | 18.3 | 16.5 |
| | 9.9 | 9.7 | 10.2 | 9.3 | 10.2 | 10.6 | 11.7 | 9.1 | 10.1 | 10.4 | 11.9 | 12.2 | 11.6 |
| | 7.5 | 6.7 | 8.7 | 5.9 | 7.8 | 8.2 | 10.0 | 6.2 | 8.3 | 10.4 | 7.9 | 7.5 | 8.6 |
| | 13.5 | 10.6 | 18.2 | 7.9 | 14.0 | 17.0 | 16.3 | 9.8 | 15.6 | 28.2 | 11.1 | 9.9 | 12.6 |
| | 3.5 | 2.6 | 4.9 | 1.5 | 4.2 | 5.5 | 4.4 | 2.7 | 3.3 | 10.9 | 4.4 | 3.4 | 5.9 |
| Were you accepted by your first choice college? Yes No | 80.7 | 82.9 | 77.0 | 82.9 | 82.9 | 80.9 | 82.5 | 85.0 | 78.5 | 71.5 | 80.4 | 81.0 | 79.5 |
| | 19.3 | 17.1 | 23.0 | 17.1 | 17.1 | 19.1 | 17.5 | 15.0 | 21.5 | 28.5 | 19.6 | 19.0 | 20.5 |
| Is this college your: First choice? Second choice? Third choice? Less than third choice? | 60.2 | 60.3 | 60.1 | 58.4 | 62.8 | 64.0 | 59.0 | 63.7 | 60.3 | 59.3 | 44.9 | 41.6 | 49.7 |
| | 26.4 | 27.3 | 25.1 | 29.0 | 25.0 | 24.8 | 28.7 | 23.3 | 25.3 | 24.5 | 31.9 | 34.3 | 28.4 |
| | 8.6 | 8.3 | 9.2 | 8.5 | 7.9 | 7.5 | 8.4 | 8.1 | 8.9 | 10.2 | 14.5 | 15.1 | 13.7 |
| | 4.7 | 4.2 | 5.6 | 4.1 | 4.2 | 3.7 | 3.8 | 4.9 | 5.5 | 6.0 | 8.7 | 9.1 | 8.2 |
| Citizenship status: U.S. citizen Permanent resident (green card) Neither | 96.8 | 97.3 | 96.0 | 97.9 | 96.5 | 94.6 | 97.8 | 97.7 | 96.6 | 93.8 | 99.1 | 99.3 | 98.8 |
| | 1.9 | 1.5 | 2.5 | 1.6 | 1.3 | 1.8 | 1.5 | 0.7 | 2.5 | 2.8 | 0.4 | 0.3 | 0.6 |
| | 1.3 | 1.2 | 1.5 | 0.5 | 2.2 | 3.7 | 0.6 | 1.5 | 0.9 | 3.4 | 0.5 | 0.3 | 0.6 |
| Are you a veteran? No Yes | 99.8 0.2 | 99.7 0.3 | 99.9 0.1 | 99.7 0.3 | 99.7 0.3 | 99.8 0.2 | 99.7 0.3 | 99.7 0.3 | 99.9 0.1 | 99.9 0.1 | 99.2 0.8 | 99.3 0.7 | 99.1 0.9 |
| Are your parents: Both alive and living with each other? Both alive, divorced or living apart? One or both deceased? | 68.1 | 65.1 | 72.9 | 63.2 | 67.6 | 68.0 | 68.1 | 67.1 | 71.8 | 77.2 | 29.6 | 27.4 | 32.8 |
| | 27.9 | 30.6 | 23.7 | 32.4 | 28.2 | 28.3 | 27.6 | 28.3 | 24.7 | 19.7 | 62.0 | 63.8 | 59.4 |
| | 3.9 | 4.3 | 3.4 | 4.3 | 4.2 | 3.7 | 4.3 | 4.6 | 3.5 | 3.1 | 8.4 | 8.8 | 7.8 |
| Have you had any special tutoring or remedial work in any of the following subjects? English Reading Mathematics Social Studies Science Foreign Language Writing | 6.5 | 7.0 | 5.6 | 6.7 | 7.4 | 7.5 | 7.6 | 7.1 | 5.7 | 5.4 | 12.5 | 12.9 | 12.1 |
| | 6.0 | 6.6 | 5.0 | 6.4 | 6.8 | 6.7 | 7.1 | 6.7 | 5.3 | 4.3 | 12.4 | 13.1 | 11.3 |
| | 16.3 | 17.8 | 14.0 | 16.8 | 18.9 | 20.6 | 19.3 | 17.0 | 13.8 | 14.5 | 16.2 | 15.4 | 17.4 |
| | 4.1 | 4.5 | 3.5 | 4.4 | 4.6 | 4.3 | 4.7 | 4.9 | 3.6 | 3.0 | 10.8 | 11.8 | 9.4 |
| | 6.2 | 6.6 | 5.6 | 6.0 | 7.5 | 8.0 | 7.2 | 7.1 | 5.5 | 6.1 | 10.0 | 10.7 | 9.1 |
| | 5.6 | 6.1 | 4.8 | 5.8 | 6.6 | 6.6 | 6.7 | 6.6 | 4.8 | 4.7 | 9.5 | 9.6 | 9.2 |
| | 5.1 | 5.5 | 4.5 | 5.2 | 5.8 | 6.1 | 5.8 | 5.6 | 4.5 | 4.5 | 9.9 | 10.4 | 9.1 |

| | All Bacc | | alaureate itutions | | | 4-year Coll | eges | | Unive | ersities | | ck College Universiti | |
|---|--------------|-----------|-----------------------|--------|---------|-------------|----------|-----------|--------|----------|----------|--------------------------|---------|
| | Institutions | 4-yr Coll | Universities | Public | Private | Nonsec | Catholic | Oth Relig | Public | Private | All HBCU | Public | Private |
| Do you feel you will need any special tutoring or remedial work in any of the following subjects? | | | | | | | | | | | | | |
| English | 8.5 | 9.2 | 7.3 | 9.7 | 8.5 | 8.8 | 7.6 | 8.7 | 7.8 | 5.3 | 16.3 | 18.9 | 12.6 |
| Reading | 4.4 | 4.6 | 4.0 | 4.9 | 4.2 | 4.3 | 4.1 | 4.2 | 4.2 | 3.2 | 9.4 | 11.9 | 5.9 |
| Mathematics | 29.2 | 31.3 | 25.7 | 33.8 | 28.0 | 25.8 | 29.2 | 29.6 | 27.7 | 18.2 | 47.8 | 48.9 | 46.1 |
| Social Studies | 4.5 | 5.0 | 3.7 | 5.5 | 4.4 | 4.0 | 3.9 | 5.1 | 3.9 | 2.6 | 11.3 | 13.2 | 8.6 |
| Science | 15.1 | 15.3 | 14.9 | 15.5 | 15.0 | 12.9 | 16.9 | 16.1 | 15.7 | 11.8 | 24.3 | 25.6 | 22.6 |
| Foreign Language | 11.4 | 12.4 | 9.8 | 12.1 | 12.8 | 10.8 | 12.9 | 14.9 | 10.0 | 9.2 | 23.7 | 22.7 | 24.9 |
| Writing | 12.1 | 13.2 | 10.4 | 13.1 | 13.2 | 13.9 | 12.0 | 13.2 | 10.7 | 9.1 | 21.0 | 23.6 | 17.3 |
| How many Advanced Placement <u>courses</u> did you take in high school? | | | | | | | | | | | | | |
| Not offered at my high school | 5.3 | 5.8 | 4.6 | 4.7 | 7.2 | 7.3 | 5.3 | 8.2 | 4.4 | 5.3 | 8.2 | 7.9 | 8.7 |
| None | 25.4 | 31.7 | 15.4 | 34.2 | 28.5 | 25.0 | 33.5 | 29.4 | 17.6 | 7.3 | 41.6 | 44.4 | 37.8 |
| 1 to 4 | 51.0 | 51.4 | 50.5 | 52.2 | 50.4 | 50.5 | 51.6 | 49.6 | 52.1 | 44.6 | 43.9 | 42.3 | 46.3 |
| 5 to 9 | 16.4 | 10.2 | 26.3 | 8.3 | 12.6 | 15.7 | 9.1 | 11.4 | 23.4 | 37.0 | 4.6 | 3.5 | 6.2 |
| 10 to 14 | 1.6 | 0.8 | 3.0 | 0.6 | 1.0 | 1.3 | 0.4 | 1.1 | 2.4 | 5.2 | 1.0 | 1.2 | 0.7 |
| 15+ | 0.2 | 0.2 | 0.3 | 0.2 | 0.2 | 0.2 | 0.1 | 0.3 | 0.2 | 0.5 | 0.6 | 0.7 | 0.4 |
| How many Advanced Placement exams did you take in high school? | | | | | | | | | | | | | |
| Not offered at my high school | 5.7 | 6.3 | 4.7 | 5.3 | 7.6 | 7.3 | 5.5 | 9.0 | 4.7 | 4.8 | 9.2 | 9.0 | 9.4 |
| None | 32.9 | 40.1 | 21.5 | 43.2 | 36.1 | 31.7 | 41.7 | 37.6 | 24.3 | 11.4 | 51.5 | 55.3 | 46.3 |
| 1 to 4 | 46.6 | 45.3 | 48.7 | 45.2 | 45.4 | 46.7 | 45.7 | 43.9 | 49.1 | 47.1 | 35.3 | 32.5 | 39.2 |
| 5 to 9 | 13.6 | 7.8 | 22.7 | 5.9 | 10.1 | 13.2 | 6.7 | 8.7 | 20.1 | 32.5 | 3.3 | 2.6 | 4.3 |
| 10 to 14 | 1.1 | 0.4 | 2.2 | 0.2 | 0.6 | 0.9 | 0.3 | 0.6 | 1.7 | 4.1 | 0.4 | 0.2 | 0.5 |
| 15+ | 0.1 | 0.1 | 0.1 | 0.1 | 0.1 | 0.2 | 0.1 | 0.1 | 0.1 | 0.2 | 0.3 | 0.5 | 0.1 |
| What is the highest academic degree that you intend to obtain?—Highest Planned | | | - | | - | | | | | - | | | |
| None | 0.8 | 0.9 | 0.5 | 1.0 | 0.9 | 0.9 | 1.0 | 1.0 | 0.5 | 0.2 | 1.7 | 1.6 | 1.9 |
| Vocational certificate | 0.1 | 0.1 | 0.1 | 0.1 | 0.2 | 0.2 | 0.1 | 0.3 | 0.1 | 0.1 | 0.2 | 0.2 | 0.2 |
| Associate (A.A. or equivalent) | 0.5 | 0.6 | 0.3 | 0.6 | 0.7 | 0.6 | 0.6 | 0.8 | 0.3 | 0.2 | 0.6 | 0.7 | 0.5 |
| Bachelor's degree (B.A., B.S., etc.) | 20.5 | 22.8 | 16.9 | 24.1 | 21.1 | 21.2 | 18.2 | 22.6 | 18.5 | 11.2 | 9.9 | 12.8 | 5.9 |
| Master's degree (M.A., M.S., etc.) | 42.7 | 44.2 | 40.3 | 46.1 | 41.9 | 41.4 | 44.2 | 41.1 | 41.2 | 37.0 | 32.1 | 37.7 | 24.1 |
| Ph.D. or Ed.D. | 18.9 | 17.9 | 20.5 | 16.9 | 19.2 | 19.9 | 18.6 | 18.9 | 20.2 | 21.5 | 30.4 | 27.3 | 34.8 |
| M.D., D.O., D.D.S., or D.V.M. | 10.9 | 8.2 | 15.1 | 6.9 | 9.9 | 9.5 | 11.3 | 9.7 | 14.0 | 19.1 | 14.2 | 9.2 | 21.2 |
| J.D. (Law) | 4.1 | 3.5 | 5.1 | 2.9 | 4.3 | 4.7 | 4.4 | 3.9 | 4.0 | 9.3 | 7.2 | 6.1 | 8.8 |
| B.D. or M.DIV. (Divinity) | 0.2 | 0.2 | 0.2 | 0.2 | 0.2 | 0.1 | 0.2 | 0.4 | 0.2 | 0.1 | 0.5 | 0.4 | 0.6 |
| Other | 1.2 | 1.4 | 1.0 | 1.3 | 1.5 | 1.5 | 1.3 | 1.4 | 1.0 | 1.2 | 3.2 | 4.1 | 2.0 |

| | All Bacc | | alaureate titutions | | | 4-year Coll | eges | | Unive | ersities | | ck College Universit | |
|--|--|--|--|---|---|--|--|--|--|--|---|---|---|
| | Institutions | 4-yr Coll | Universities | Public | Private | Nonsec | Catholic | Oth Relig | Public | Private | All HBCU | Public | Private |
| What is the highest academic degree that you intend to obtain?—Highest Planned at This | | | | | | | | | | | | | |
| College None Vocational certificate Associate (A.A. or equivalent) Bachelor's degree (B.A., B.S., etc.) Master's degree (M.A., M.S., etc.) Ph.D. or Ed.D. M.D., D.O., D.D.S., or D.V.M. J.D. (Law) B.D. or M.DIV. (Divinity) | 1.0 0.2 2.1 69.7 20.1 3.4 1.9 0.6 | 1.3 0.2 2.7 71.3 19.6 2.5 0.8 0.3 | 0.6 0.1 1.1 67.1 20.8 4.8 3.6 0.9 | 1.6 0.2 3.1 67.7 22.9 2.4 0.8 0.3 0.2 | 1.0 0.2 2.3 75.7 15.8 2.6 0.8 0.4 0.1 | 0.8 0.1 1.9 77.8 15.1 2.4 0.5 0.3 | 0.8 0.2 2.3 67.3 22.4 4.0 1.4 0.4 | 1.2 0.3 2.6 77.9 13.2 2.2 0.7 0.5 | 0.7 0.0 1.2 66.0 21.8 5.1 3.5 0.7 | 0.3 0.1 0.8 70.6 17.5 4.0 4.0 1.6 | 2.1 0.3 2.7 65.7 18.0 5.7 2.1 1.0 0.3 | 2.5 0.3 2.9 61.4 23.5 4.9 1.2 1.0 0.4 | 1.6 0.3 2.4 71.2 10.9 6.7 3.2 1.1 0.3 |
| Other How would you describe the racial composition of | 1.0 | 1.0 | 0.9 | 0.9 | 1.2 | 1.1 | 1.1 | 1.3 | 0.8 | 0.9 | 2.1 | 1.9 | 2.3 |
| the high school you last attended? Completely non-White Mostly non-White Roughly half non-White Mostly White Completely White | 3.6 13.2 25.8 50.6 6.8 | 3.8 13.0 26.9 49.8 6.5 | 3.3 13.4 23.9 51.9 7.4 | 4.2 14.4 28.3 47.3 5.8 | 3.3 11.3 25.0 53.1 7.3 | 3.0 10.6 24.7 54.2 7.5 | 4.0 11.9 21.3 54.8 8.0 | 3.3 11.6 27.3 51.0 6.8 | 3.5 14.2 24.1 50.8 7.4 | 2.9 10.7 23.3 55.8 7.4 | 17.6 34.6 26.5 19.7 1.6 | 17.4 36.3 27.1 17.6 1.5 | 17.9 32.2 25.6 22.5 1.7 |
| How would you describe the racial composition of the neighborhood where you grew up? Completely non-White Mostly non-White Roughly half non-White Mostly White Completely White | 6.1 11.5 14.2 49.6 18.7 | 6.6 11.6 14.6 48.7 18.4 | 5.1 11.3 13.5 51.1 19.1 | 7.0 12.5 15.5 48.1 16.9 | 6.1 10.4 13.6 49.4 20.5 | 5.4 9.9 13.7 50.6 20.4 | 7.1 11.3 12.9 47.8 20.9 | 6.4 10.4 13.8 49.1 20.3 | 5.2 11.6 13.4 50.1 19.7 | 4.6 9.9 13.5 54.7 17.2 | 29.5 32.0 20.0 15.8 2.8 | 29.7 31.7 20.8 15.2 2.7 | 29.1 32.4 18.8 16.7 2.9 |
| HOW MUCH OF YOUR FIRST YEAR'S EDUCATIONAL EXPENSES (ROOM, BOARD, TUITION, AND FEES) DO YOU EXPECT TO COVER FROM: | | | | | | | | | | | | | |
| Family resources (parents, relatives, spouse, etc.) None Less than \$1,000 \$1,000-\$2,999 \$3,000-\$5,999 \$6,000-\$9,999 \$10,000 + | 20.6 12.3 13.5 12.4 10.8 30.4 | 23.1 13.8 14.6 12.7 10.7 25.0 | 16.5 9.7 11.7 12.0 11.0 39.1 | 26.5 15.2 15.8 13.4 10.7 18.4 | 18.7 12.0 13.0 11.8 10.8 33.6 | 17.6 9.7 11.4 10.4 10.4 40.5 | 18.9 12.4 13.8 13.0 10.9 30.9 | 19.8 14.2 14.3 12.6 11.2 28.0 | 17.9 10.7 12.6 13.1 11.7 34.1 | 11.4 6.2 8.1 8.0 8.3 58.0 | 37.8 22.4 16.5 10.5 4.5 8.3 | 43.0 24.0 16.3 9.5 2.7 4.4 | 30.3 20.2 16.8 11.9 6.9 13.8 |
| My own resources (savings from work, work- study, other income) None Less than \$1,000 \$1,000-\$2,999 \$3,000-\$5,999 \$6,000-\$9,999 \$10,000 + | 35.1 28.3 23.5 8.4 2.5 2.2 | 36.6 29.0 22.1 7.9 2.3 2.1 | 32.8 27.1 25.7 9.3 2.8 2.3 | 38.9 30.6 20.1 7.2 1.8 1.5 | 33.6 27.1 24.7 8.8 2.9 2.9 | 34.8 26.0 25.0 8.5 2.6 3.1 | 31.5 27.7 25.5 9.2 3.2 2.9 | 33.5 27.8 24.0 9.0 3.0 2.7 | 31.7 28.0 26.0 9.4 2.8 2.1 | 36.9 24.0 24.7 8.9 2.7 2.8 | 52.4 29.3 13.3 3.5 0.8 0.7 | 54.9 29.3 11.0 3.4 0.7 0.7 | 48.8 29.3 16.7 3.5 1.1 0.6 |

| | All Bacc | | alaureate itutions | | | 4-year Coll | eges | | Unive | ersities | | ck College Universit | |
|--|--------------|-----------|-----------------------|--------|---------|-------------|----------|-----------|--------|----------|----------|-------------------------|---------|
| | Institutions | 4-yr Coll | Universities | Public | Private | Nonsec | Catholic | Oth Relig | Public | Private | All HBCU | Public | Private |
| HOW MUCH OF YOUR FIRST YEAR'S EDUCATIONAL EXPENSES (ROOM, BOARD, TUITION, AND FEES) DO YOU EXPECT TO COVER FROM: | | | | | | | | | | | | | |
| Aid which need <u>not</u> be repaid (grants, scholarships, military funding, etc.) | | | | | | | | | | | | | |
| None | 27.6 | 26.8 | 28.9 | 33.1 | 18.6 | 23.4 | 17.3 | 14.4 | 29.5 | 26.8 | 21.3 | 22.1 | 20.1 |
| Less than \$1,000 | 7.0 | 6.5 | 7.9 | 8.8 | 3.5 | 3.9 | 3.4 | 3.2 | 9.0 | 3.4 | 5.9 | 5.7 | 6.2 |
| \$1,000-\$2,999 | 13.7 | 13.2 | 14.5 | 16.8 | 8.5 | 8.1 | 8.4 | 8.8 | 16.4 | 6.9 | 16.0 | 17.2 | 14.2 |
| \$3,000-\$5,999 | 14.1 | 15.0 | 12.7 | 17.7 | 11.4 | 10.2 | 11.4 | 12.7 | 14.2 | 7.2 | 20.8 | 22.8 | 18.0 |
| \$6,000–\$9,999 | 11.7 | 12.2 | 10.9 | 10.8 | 13.9 | 13.2 | 13.5 | 15.0 | 11.8 | 7.7 | 14.4 | 13.9 | 15.1 |
| \$10,000 + | 25.9 | 26.4 | 25.1 | 12.8 | 44.1 | 41.3 | 46.0 | 45.9 | 19.0 | 48.0 | 21.6 | 18.3 | 26.4 |
| Aid which must be repaid (loans, etc.) | | | | | | | | | | | | | |
| None | 44.2 | 43.1 | 46.0 | 48.8 | 35.7 | 39.9 | 32.0 | 33.5 | 45.2 | 49.1 | 35.2 | 38.3 | 30.7 |
| Less than \$1,000 | 3.9 | 4.2 | 3.5 | 4.8 | 3.4 | 2.7 | 3.5 | 4.0 | 3.8 | 2.3 | 7.2 | 7.1 | 7.5 |
| \$1,000-\$2,999 | 10.2 | 11.0 | 9.0 | 11.9 | 9.8 | 8.5 | 10.1 | 11.0 | 9.5 | 7.1 | 15.1 | 17.2 | 12.1 |
| \$3,000-\$5,999 | 18.2 | 18.5 | 17.8 | 17.6 | 19.6 | 16.5 | 21.9 | 21.6 | 18.3 | 16.1 | 18.0 | 18.7 | 17.0 |
| \$6,000-\$9,999 | 10.8 | 10.8 | 10.8 | 8.7 | 13.6 | 12.0 | 14.7 | 14.6 | 11.3 | 9.1 | 10.9 | 9.8 | 12.4 |
| \$10,000 + | 12.6 | 12.4 | 12.9 | 8.2 | 17.9 | 20.4 | 17.8 | 15.3 | 12.0 | 16.4 | 13.6 | 8.9 | 20.4 |
| Other than above | | | | | | | | | | | | | |
| None | 93.7 | 93.5 | 94.0 | 93.9 | 92.9 | 93.5 | 92.0 | 92.6 | 94.2 | 93.3 | 91.7 | 92.1 | 91.2 |
| Less than \$1,000 | 2.3 | 2.4 | 2.1 | 2.5 | 2.3 | 2.0 | 2.6 | 2.6 | 2.1 | 2.1 | 3.2 | 3.2 | 3.2 |
| \$1,000-\$2,999 | 1.4 | 1.4 | 1.3 | 1.4 | 1.5 | 1.3 | 1.7 | 1.7 | 1.3 | 1.4 | 1.9 | 1.4 | 2.5 |
| \$3,000-\$5,999 | 1.0 | 1.0 | 1.0 | 1.0 | 1.0 | 1.0 | 1.1 | 0.9 | 1.0 | 0.9 | 1.5 | 1.6 | 1.3 |
| \$6,000-\$9,999 | 0.7 | 0.7 | 0.6 | 0.5 | 0.8 | 0.8 | 0.9 | 0.8 | 0.6 | 0.6 | 0.6 | 0.7 | 0.5 |
| \$10,000 + | 1.0 | 1.0 | 1.0 | 0.6 | 1.5 | 1.5 | 1.7 | 1.3 | 0.8 | 1.7 | 1.1 | 0.9 | 1.4 |
| What is your best estimate of your parents' total | | | | | | | | | | | | | |
| income last year? | | | | | | | | | | | | | |
| Less than \$10,000 | 4.6 | 5.4 | 3.3 | 5.8 | 4.9 | 4.0 | 5.0 | 5.8 | 3.5 | 2.3 | 18.4 | 20.6 | 15.2 |
| \$10,000 to \$14,999 | 3.5 | 4.0 | 2.7 | 4.4 | 3.5 | 3.4 | 3.0 | 3.9 | 2.9 | 2.1 | 8.9 | 10.1 | 7.1 |
| \$15,000 to \$19,999 | 3.1 | 3.5 | 2.6 | 3.7 | 3.1 | 3.1 | 3.4 | 3.0 | 2.8 | 1.7 | 6.0 | 6.4 | 5.5 |
| \$20,000 to \$24,999 | 4.2 | 4.7 | 3.6 | 5.0 | 4.3 | 3.8 | 4.4 | 4.7 | 4.0 | 2.2 | 8.7 | 9.6 | 7.4 |
| \$25,000 to \$29,999 | 3.9 | 4.5 | 3.1 | 4.7 | 4.1 | 3.8 | 4.3 | 4.3 | 3.3 | 2.1 | 7.0 | 7.4 | 6.4 |
| \$30,000 to \$39,999 | 6.8 | 7.3 | 6.0 | 7.3 | 7.3 | 6.8 | 7.2 | 7.7 | 6.4 | 4.5 | 10.5 | 10.5 | 10.4 |
| \$40,000 to \$49,999 | 8.0 | 8.4 | 7.2 | 8.5 | 8.3 | 7.5 | 8.9 | 8.8 | 7.7 | 5.3 | 9.6 | 9.7 | 9.6 |
| \$50,000 to \$59,999 | 8.6 | 9.3 | 7.5 | 9.1 | 9.4 | 8.6 | 9.3 | 10.3 | 7.9 | 6.0 | 7.6 | 6.6 | 9.0 |
| \$60,000 to \$74,999 | 11.2 | 11.8 | 10.3 | 11.6 | 11.9 | 10.9 | 11.9 | 12.9 | 10.9 | 8.2 | 7.3 | 6.2 | 8.9 |
| \$75,000 to \$99,999 | 13.1 | 13.2 | 13.1 | 13.6 | 12.6 | 12.5 | 12.6 | 12.7 | 13.5 | 11.7 | 7.0 | 6.2 | 8.2 |
| \$100,000 to \$149,999 | 15.5 | 13.9 | 18.0 | 14.3 | 13.4 | 14.4 | 13.8 | 12.3 | 17.9 | 18.4 | 4.8 | 3.8 | 6.3 |
| \$150,000 to \$199,999 | 7.1 | 6.2 | 8.5 | 5.9 | 6.5 | 7.3 | 6.9 | 5.5 | 8.1 | 10.2 | 2.5 | 2.0 | 3.3 |
| \$200,000 to \$249,999 | 3.9 | 3.1 | 5.1 | 2.6 | 3.8 | 4.6 | 3.6 | 3.1 | 4.4 | 7.5 | 0.6 | 0.4 | 1.0 |
| \$250,000 or more | 6.4 | 4.8 | 9.0 | 3.3 | 6.7 | 9.3 | 5.5 | 4.8 | 6.7 | 17.9 | 1.1 | 0.5 | 1.8 |
| Do you have any concern about your ability to finance your college education? | | | | | | | | | | | | | |
| None (I am confident that I will have sufficient funds) | 27.5 | 27.5 | 27.6 | 28.1 | 26.8 | 28.3 | 25.1 | 26.0 | 26.6 | 31.6 | 24.6 | 25.7 | 23.1 |
| Some (but I probably will have enough funds) | 59.0 | 58.6 | 59.7 | 58.3 | 59.0 | 57.7 | 60.2 | 59.7 | 60.6 | 56.2 | 52.3 | 51.4 | 53.6 |
| Major (not sure I will have enough funds to complete | 33.0 | 33.0 | 55.7 | 33.3 | 33.0 |] ,,, | 33.2 | 55.7 | 55.5 | 33.2 | 52.5 | 31.7 | 33.0 |
| | | | | | | | | | | | | | |

| | All Bacc | | alaureate itutions | | | 4-year Coll | eges | | Unive | ersities | | ck College Universiti | |
|--|--------------|-----------|-----------------------|--------|---------|-------------|----------|-----------|--------|----------|----------|--------------------------|---------|
| | Institutions | 4-yr Coll | Universities | Public | Private | Nonsec | Catholic | Oth Relig | Public | Private | All HBCU | Public | Private |
| Your current religious preference: | | - | | | | | | | | | | | |
| Baptist | 11.2 | 13.9 | 6.8 | 14.9 | 12.6 | 7.8 | 7.1 | 20.2 | 6.7 | 6.8 | 53.5 | 55.7 | 50.5 |
| Buddhist | 1.1 | 0.7 | 1.8 | 0.6 | 0.8 | 1.2 | 0.6 | 0.4 | 2.0 | 1.2 | 0.3 | 0.1 | 0.6 |
| Church of Christ | 4.4 | 5.1 | 3.4 | 5.6 | 4.4 | 3.6 | 3.4 | 5.7 | 3.9 | 1.8 | 10.9 | 12.8 | 8.2 |
| Eastern Orthodox | 0.6 | 0.5 | 0.8 | 0.5 | 0.5 | 0.7 | 0.7 | 0.3 | 0.7 | 1.1 | 0.1 | 0.1 | 0.1 |
| Episcopalian | 1.4 | 1.3 | 1.5 | 1.2 | 1.5 | 2.0 | 1.0 | 1.4 | 1.4 | 2.1 | 0.8 | 0.7 | 1.0 |
| Hindu | 0.7 | 0.3 | 1.2 | 0.2 | 0.4 | 0.6 | 0.2 | 0.3 | 1.1 | 1.8 | 0.0 | 0.0 | 0.1 |
| Jewish | 2.4 | 1.7 | 3.6 | 1.5 | 2.0 | 4.0 | 0.3 | 0.9 | 3.0 | 5.8 | 0.0 | 0.0 | 0.0 |
| LDS (Mormon) | 0.3 | 0.3 | 0.3 | 0.3 | 0.2 | 0.3 | 0.0 | 0.2 | 0.3 | 0.1 | 0.1 | 0.1 | 0.0 |
| Lutheran | 3.8 | 3.3 | 4.7 | 2.8 | 4.0 | 2.3 | 2.7 | 6.4 | 5.3 | 2.3 | 0.2 | 0.1 | 0.2 |
| Methodist | 4.7 | 4.8 | 4.7 | 4.6 | 5.0 | 3.9 | 2.6 | 7.4 | 5.0 | 3.4 | 4.5 | 4.4 | 4.7 |
| Muslim | 0.9 | 0.8 | 1.2 | 0.8 | 0.8 | 0.8 | 1.3 | 0.4 | 1.0 | 1.7 | 0.6 | 0.4 | 0.8 |
| Presbyterian | 3.0 | 2.8 | 3.2 | 2.3 | 3.4 | 3.0 | 1.5 | 4.7 | 3.2 | 3.6 | 0.4 | 0.3 | 0.5 |
| Ouaker | 0.2 | 0.2 | 0.2 | 0.1 | 0.3 | 0.3 | 0.1 | 0.3 | 0.1 | 0.2 | 0.0 | 0.0 | 0.0 |
| Roman Catholic | 27.3 | 26.1 | 29.2 | 26.7 | 25.4 | 22.2 | 55.5 | 12.6 | 27.8 | 34.4 | 3.9 | 1.6 | 7.2 |
| Seventh Day Adventist | 0.3 | 0.3 | 0.3 | 0.3 | 0.4 | 0.4 | 0.4 | 0.4 | 0.3 | 0.2 | 0.6 | 0.4 | 1.0 |
| United Church of Christ/Congregational | 0.9 | 0.9 | 0.9 | 0.8 | 1.0 | 1.2 | 0.8 | 1.0 | 1.0 | 0.7 | 0.7 | 0.7 | 0.7 |
| Other Christian | 13.7 | 15.0 | 11.5 | 14.8 | 15.3 | 11.9 | 8.1 | 22.5 | 12.1 | 9.4 | 15.0 | 14.7 | 15.5 |
| Other Religion | 2.9 | 3.1 | 2.5 | 3.0 | 3.1 | 4.1 | 2.2 | 2.6 | 2.6 | 2.3 | 2.5 | 2.2 | 2.9 |
| None | 20.3 | 19.0 | 22.4 | 19.0 | 19.0 | 29.7 | 11.5 | 12.2 | 22.7 | 21.2 | 5.9 | 5.8 | 5.9 |
| Father's current religious preference: | | | | | | | | | | | | | |
| Baptist | 10.9 | 13.4 | 6.8 | 14.4 | 12.2 | 7.9 | 7.1 | 19.3 | 6.9 | 6.6 | 51.3 | 51.9 | 50.5 |
| Buddhist | 1.7 | 0.9 | 3.0 | 0.8 | 0.9 | 1.5 | 0.6 | 0.5 | 3.2 | 2.1 | 0.4 | 0.5 | 0.3 |
| Church of Christ | 4.3 | 4.8 | 3.4 | 5.3 | 4.3 | 4.2 | 3.1 | 4.9 | 3.8 | 1.9 | 8.7 | 9.8 | 7.2 |
| Eastern Orthodox | 0.8 | 0.7 | 0.9 | 0.7 | 0.7 | 0.8 | 0.9 | 0.5 | 0.8 | 1.3 | 0.1 | 0.0 | 0.1 |
| Episcopalian | 1.6 | 1.5 | 1.7 | 1.2 | 1.9 | 2.4 | 1.1 | 1.7 | 1.4 | 2.6 | 0.5 | 0.3 | 0.7 |
| Hindu | 0.8 | 0.4 | 1.5 | 0.3 | 0.5 | 0.9 | 0.3 | 0.3 | 1.3 | 2.1 | 0.1 | 0.0 | 0.2 |
| Jewish | 3.1 | 2.4 | 4.3 | 2.1 | 2.7 | 5.2 | 8.0 | 1.2 | 3.6 | 6.8 | 0.2 | 0.2 | 0.1 |
| LDS (Mormon) | 0.3 | 0.2 | 0.3 | 0.3 | 0.1 | 0.2 | 0.1 | 0.1 | 0.4 | 0.2 | 0.0 | 0.0 | 0.0 |
| Lutheran | 4.5 | 3.9 | 5.4 | 3.3 | 4.7 | 3.1 | 3.2 | 7.3 | 6.1 | 2.9 | 0.3 | 0.4 | 0.2 |
| Methodist | 5.0 | 4.9 | 5.1 | 4.9 | 5.1 | 4.4 | 2.8 | 7.0 | 5.4 | 3.8 | 3.6 | 3.1 | 4.4 |
| Muslim | 1.3 | 1.2 | 1.5 | 1.2 | 1.3 | 1.4 | 1.9 | 8.0 | 1.4 | 2.0 | 2.5 | 2.3 | 2.8 |
| Presbyterian | 3.4 | 3.2 | 3.6 | 2.7 | 3.9 | 3.6 | 2.0 | 5.1 | 3.5 | 3.9 | 0.6 | 0.6 | 0.5 |
| Quaker | 0.2 | 0.2 | 0.2 | 0.1 | 0.3 | 0.3 | 0.2 | 0.3 | 0.2 | 0.2 | 0.0 | 0.0 | 0.0 |
| Roman Catholic | 30.5 | 29.6 | 32.1 | 30.4 | 28.5 | 26.9 | 54.9 | 15.7 | 30.9 | 36.4 | 4.1 | 2.4 | 6.5 |
| Seventh Day Adventist | 0.3 | 0.4 | 0.3 | 0.4 | 0.4 | 0.4 | 0.4 | 0.3 | 0.3 | 0.3 | 0.9 | 0.8 | 0.9 |
| United Church of Christ/Congregational | 0.9 | 0.9 | 0.9 | 0.8 | 1.0 | 1.2 | 0.7 | 1.0 | 0.9 | 0.7 | 0.7 | 0.8 | 0.6 |
| Other Christian | 12.2 | 13.4 | 10.4 | 13.4 | 13.5 | 11.3 | 7.7 | 18.8 | 10.9 | 8.5 | 12.8 | 12.5 | 13.2 |
| Other Religion | 2.2 | 2.3 | 2.0 | 2.3 | 2.2 | 2.8 | 1.9 | 1.9 | 2.0 | 1.7 | 2.7 | 2.6 | 2.7 |
| None | 16.1 | 15.6 | 16.8 | 15.4 | 15.9 | 21.5 | 10.5 | 13.2 | 16.9 | 16.0 | 10.6 | 11.6 | 9.1 |

| | All Bacc | | alaureate itutions | | | 4-year Coll | eaes | | Unive | ersities | | ck College Universit | |
|---|--------------|-----------|-----------------------|--------|---------|-------------|----------|-----------|--------|----------|----------|-------------------------|---------|
| | Institutions | 4-yr Coll | Universities | Public | Private | Nonsec | Catholic | Oth Relig | Public | Private | All HBCU | Public | Private |
| Mother's current religious preference: | | , | | | | | | | | | | | |
| Baptist | 11.6 | 14.3 | 7.4 | 15.2 | 13.1 | 8.7 | 7.6 | 20.6 | 7.4 | 7.3 | 53.7 | 54.6 | 52.5 |
| Buddhist | 1.8 | 0.9 | 3.2 | 0.8 | 1.0 | 1.7 | 0.6 | 0.5 | 3.5 | 2.1 | 0.2 | 0.2 | 0.2 |
| Church of Christ | 4.8 | 5.4 | 3.8 | 6.0 | 4.8 | 4.5 | 3.7 | 5.6 | 4.2 | 2.2 | 10.3 | 12.1 | 7.9 |
| Eastern Orthodox | 0.7 | 0.6 | 0.9 | 0.6 | 0.6 | 0.8 | 0.7 | 0.4 | 0.8 | 1.3 | 0.1 | 0.1 | 0.1 |
| Episcopalian | 1.9 | 1.8 | 2.0 | 1.6 | 2.1 | 3.0 | 1.1 | 1.9 | 1.8 | 2.8 | 0.8 | 0.6 | 1.0 |
| Hindu | 0.8 | 0.4 | 1.4 | 0.3 | 0.5 | 0.8 | 0.2 | 0.3 | 1.3 | 2.0 | 0.0 | 0.0 | 0.1 |
| Jewish | 2.9 | 2.2 | 4.0 | 2.0 | 2.4 | 4.9 | 0.5 | 1.0 | 3.3 | 6.2 | 0.2 | 0.2 | 0.2 |
| LDS (Mormon) | 0.3 | 0.3 | 0.4 | 0.4 | 0.2 | 0.3 | 0.1 | 0.2 | 0.4 | 0.2 | 0.1 | 0.2 | 0.0 |
| Lutheran | 4.7 | 4.2 | 5.4 | 3.7 | 5.0 | 3.3 | 3.2 | 7.7 | 6.1 | 3.0 | 0.3 | 0.3 | 0.2 |
| Methodist | 5.7 | 5.7 | 5.8 | 5.5 | 5.8 | 5.1 | 3.1 | 8.0 | 6.2 | 4.2 | 5.0 | 5.0 | 4.9 |
| Muslim | 1.1 | 0.9 | 1.3 | 0.9 | 0.9 | 1.1 | 1.3 | 0.5 | 1.2 | 1.9 | 0.8 | 0.6 | 1.0 |
| Presbyterian | 3.7 | 3.5 | 3.9 | 2.9 | 4.3 | 4.2 | 2.1 | 5.6 | 3.8 | 4.2 | 0.5 | 0.6 | 0.5 |
| Ouaker | 0.2 | 0.2 | 0.2 | 0.1 | 0.3 | 0.3 | 0.2 | 0.3 | 0.2 | 0.2 | 0.0 | 0.0 | 0.1 |
| Roman Catholic | 32.2 | 30.9 | 34.2 | 31.7 | 29.9 | 28.1 | 58.5 | 16.1 | 32.8 | 39.3 | 5.0 | 2.2 | 8.8 |
| Seventh Day Adventist | 0.4 | 0.4 | 0.3 | 0.4 | 0.5 | 0.4 | 0.5 | 0.5 | 0.3 | 0.3 | 0.7 | 0.6 | 0.8 |
| United Church of Christ/Congregational | 1.1 | 1.1 | 1.1 | 0.9 | 1.2 | 1.5 | 0.8 | 1.1 | 1.1 | 0.8 | 0.7 | 0.7 | 0.7 |
| Other Christian | 13.5 | 14.8 | 11.3 | 14.8 | 14.8 | 12.8 | 8.1 | 20.5 | 11.9 | 9.4 | 14.7 | 14.5 | 15.0 |
| Other Religion | 2.3 | 2.4 | 2.2 | 2.2 | 2.5 | 3.2 | 1.9 | 2.2 | 2.3 | 1.9 | 2.7 | 2.6 | 2.8 |
| None | 10.5 | 10.0 | 11.3 | 9.9 | 10.0 | 15.2 | 5.7 | 7.1 | 11.4 | 10.7 | 4.3 | 4.9 | 3.5 |
| For the activities below, indicate which ones you | 10.5 | 10.0 | 11.5 | 3.3 | 10.0 | 13.2 | 3.7 | 7.1 | 11.4 | 10.7 | 7.5 | 7.5 | 3.3 |
| "frequently" or "occasionally" did during the | | | | | | | | | | | | | |
| past year: | | | | | | | | | | | | | |
| Attended a religious service | 76.6 | 77.2 | 75.7 | 75.7 | 79.0 | 68.3 | 84.6 | 86.8 | 74.9 | 79.0 | 90.4 | 88.4 | 93.1 |
| Was bored in class* | 37.6 | 36.9 | 38.9 | 38.4 | 34.8 | 36.5 | 31.7 | 34.8 | 39.6 | 36.2 | 32.7 | 36.5 | 27.2 |
| Participated in political demonstrations | 26.3 | 25.7 | 27.3 | 24.3 | 27.5 | 28.3 | 26.5 | 27.3 | 26.8 | 29.0 | 38.4 | 35.9 | 41.8 |
| Tutored another student | 56.1 | 52.5 | 62.2 | 51.0 | 54.3 | 53.2 | 54.9 | 55.2 | 59.8 | 71.1 | 59.8 | 56.1 | 65.1 |
| Studied with other students | 90.0 | 88.8 | 92.0 | 88.5 | 89.2 | 88.4 | 90.6 | 89.3 | 91.7 | 92.9 | 87.3 | 85.6 | 89.6 |
| Was a guest in a teacher's home | 20.7 | 21.1 | 20.0 | 19.0 | 23.6 | 23.5 | 17.3 | 27.2 | 19.0 | 23.8 | 21.4 | 21.5 | 21.2 |
| Smoked cigarettes* | 3.9 | 4.4 | 3.1 | 4.6 | 4.3 | 5.2 | 3.8 | 3.6 | 3.3 | 2.2 | 1.0 | 1.1 | 0.9 |
| Drank beer | 34.4 | 33.1 | 36.6 | 33.2 | 33.0 | 40.4 | 36.7 | 23.5 | 36.1 | 38.3 | 6.5 | 6.7 | 6.2 |
| Drank wine or liquor | 43.8 | 43.2 | 44.9 | 43.0 | 43.4 | 51.1 | 45.7 | 34.4 | 44.3 | 47.2 | 32.9 | 34.1 | 31.3 |
| Felt overwhelmed by all I had to do* | 36.4 | 36.7 | 35.9 | 35.5 | 38.2 | 38.6 | 37.2 | 38.3 | 35.6 | 37.1 | 30.3 | 30.8 | 29.6 |
| Felt depressed* | 7.3 | 7.9 | 6.3 | 7.7 | 8.3 | 8.5 | 6.8 | 8.8 | 6.3 | 6.2 | 10.7 | 12.3 | 8.6 |
| Performed volunteer work | 88.6 | 86.8 | 91.6 | 85.2 | 88.9 | 88.0 | 89.9 | 89.3 | 90.7 | 95.3 | 85.1 | 82.4 | 88.9 |
| Played a musical instrument | 41.0 | 39.3 | 43.9 | 36.7 | 42.7 | 42.2 | 35.4 | 47.2 | 42.6 | 48.6 | 34.9 | 34.9 | 34.7 |
| Asked a teacher for advice after class* | 29.8 | 29.5 | 30.4 | 28.2 | 31.1 | 31.8 | 30.3 | 30.9 | 29.6 | 33.5 | 34.9 | 32.9 | 37.6 |
| Voted in a student election* | 23.1 | 22.6 | 24.0 | 21.4 | 24.2 | 22.9 | 24.7 | 25.2 | 23.0 | 27.7 | 32.3 | 29.2 | 36.5 |
| Socialized with someone of another racial/ethnic | | | | | | | | | | | | | |
| group* | 69.4 | 69.0 | 70.1 | 68.9 | 69.1 | 70.7 | 65.6 | 69.3 | 68.8 | 74.8 | 71.5 | 68.2 | 76.1 |
| Came late to class | 55.9 | 55.8 | 55.9 | 57.5 | 53.7 | 55.8 | 50.3 | 53.4 | 55.9 | 56.2 | 63.6 | 64.1 | 63.0 |
| Used the Internet: | | | | | | | | | | | | | |
| For research or homework* | 81.9 | 80.0 | 85.1 | 78.4 | 82.0 | 82.8 | 84.0 | 80.2 | 84.0 | 89.3 | 80.1 | 77.5 | 83.7 |
| To read news sites* | 41.1 | 39.1 | 44.4 | 38.0 | 40.5 | 42.4 | 43.4 | 37.0 | 42.8 | 50.4 | 45.6 | 42.8 | 49.6 |
| To read blogs* | 27.0 | 26.9 | 27.2 | 26.7 | 27.1 | 27.3 | 28.0 | 26.4 | 27.2 | 27.4 | 32.3 | 31.5 | 33.5 |
| To blog* | 16.0 | 16.5 | 15.3 | 16.7 | 16.2 | 15.4 | 16.6 | 16.9 | 15.9 | 13.3 | 19.7 | 19.4 | 20.0 |
| *responses for "frequently" only | | | | | | | | | | | | | |

| | All Bacc | | alaureate itutions | | | 4-year Coll | eges | | Unive | ersities | | ck College Universit | |
|--|--|--|--|--|--|--|--|--|--|--|--|--|--|
| | Institutions | 4-yr Coll | Universities | Public | Private | Nonsec | Catholic | Oth Relig | Public | Private | All HBCU | Public | Private |
| For the activities below, indicate which ones you "frequently" or "occasionally" did during the past year: Performed community service as part of a class Discussed religion* Discussed politics* Skipped school/class* | 62.2 31.2 30.9 2.3 | 61.8 31.1 28.5 2.5 | 63.0 31.3 34.7 2.1 | 60.8 28.2 25.9 2.6 | 62.9 34.8 31.9 2.3 | 60.3 29.9 33.5 2.6 | 68.1 32.6 30.1 1.8 | 62.8 41.1 31.2 2.2 | 62.6 29.5 32.8 2.1 | 64.5 38.2 41.8 2.2 | 63.1 33.9 26.2 2.8 | 60.0 31.4 20.9 3.3 | 67.4 37.5 33.7 1.9 |
| *responses for "frequently" only | | | | | | | | | | | | | |
| Student rated self as "Highest 10%" or "Above Average" as compared with the average person their age: Academic ability Artistic ability Computer skills Cooperativeness Creativity Drive to achieve Emotional health Leadership ability Mathematical ability Physical health Popularity Public speaking ability Self-confidence (intellectual) Self-confidence (social) Self-understanding Spirituality Understanding of others Writing ability | 66.2 30.3 31.4 75.1 55.2 77.6 49.3 58.4 35.7 45.9 31.8 33.5 52.4 47.6 54.2 39.0 69.1 47.9 | 60.2 29.5 31.1 73.9 54.8 75.0 47.0 56.2 31.0 43.8 30.3 31.3 49.9 46.4 52.8 39.9 68.1 45.7 | 76.2 31.4 31.9 76.9 55.7 81.7 53.2 62.1 43.6 49.3 34.4 37.1 56.4 49.4 56.5 37.5 70.7 51.5 | 56.9 27.3 31.5 73.2 53.1 73.2 46.8 55.5 29.6 42.9 30.5 30.1 48.6 47.2 51.8 38.9 67.6 43.8 | 64.4 32.4 30.5 74.8 57.1 77.4 47.2 57.1 32.7 45.1 30.1 32.8 51.7 45.3 54.2 41.2 68.8 48.1 | 66.0 40.5 31.3 73.7 61.9 77.6 45.2 54.8 33.4 43.8 29.1 32.5 50.4 43.2 54.6 34.5 68.4 49.5 | 62.1 23.3 31.4 76.4 50.7 78.5 48.9 58.2 31.9 48.6 31.6 31.4 50.2 46.5 51.7 38.5 68.6 44.8 | 63.9 29.0 29.3 75.1 55.7 76.4 48.2 58.8 32.4 44.5 30.2 33.8 53.7 46.9 55.0 49.4 69.3 48.5 | 73.3 30.9 31.7 76.6 55.0 80.3 52.4 60.7 41.3 48.5 33.5 35.2 54.4 49.0 55.3 36.4 69.9 49.3 | 86.7 33.4 32.3 78.3 58.3 86.8 56.2 67.2 52.2 52.2 37.6 44.4 63.8 51.2 60.9 41.2 73.5 59.9 | 56.8 24.6 43.7 73.3 57.6 83.7 50.7 69.7 33.0 41.6 44.6 39.0 73.3 70.1 70.7 60.1 67.9 46.3 | 52.6 23.8 44.3 72.0 56.7 82.0 48.5 68.6 31.7 40.1 44.8 37.0 73.5 70.7 70.9 60.9 66.2 43.6 | 62.6 25.7 42.7 75.2 58.8 86.0 53.8 71.3 34.9 43.7 44.2 41.7 73.1 69.3 70.4 58.9 70.3 50.1 |
| Ability to see the world from someone else's perspective Tolerance of others with different beliefs Openness to having my own views challenged Ability to discuss and negotiate controversial issues Ability to work cooperatively with diverse people | 66.1 73.9 57.0 58.3 78.9 | 63.7 71.2 55.5 56.2 77.0 | 69.9 78.4 59.5 61.7 81.9 | 62.8 70.0 54.8 55.4 76.4 | 64.9 72.6 56.3 57.3 77.8 | 67.6 76.6 59.5 60.9 79.2 | 62.6 71.8 55.3 55.3 77.4 | 63.5 69.0 53.6 54.6 76.7 | 68.6 77.2 58.5 60.0 81.1 | 75.0 82.7 63.2 67.9 84.8 | 60.1 64.0 62.6 62.7 78.3 | 57.4 59.6 62.1 61.1 75.1 | 63.9 70.2 63.4 64.9 82.8 |
| What is the highest level of formal education obtained by your father? Grammar school or less Some high school High school graduate Postsecondary school other than college Some college College degree Some graduate school Graduate degree | 4.5 5.8 20.6 3.5 14.9 27.0 2.0 21.6 | 4.9 6.6 23.7 3.9 15.7 25.4 1.8 18.0 | 4.0 4.6 15.7 2.9 13.6 29.5 2.4 27.3 | 5.9 7.4 25.2 4.0 16.5 24.7 1.4 | 3.6 5.5 21.7 3.8 14.6 26.4 2.3 22.1 | 3.1 4.9 19.2 3.2 14.0 27.0 2.4 26.3 | 5.0 6.2 23.4 4.2 14.9 26.1 2.1 18.1 | 3.4 5.9 23.3 4.2 15.2 26.0 2.2 19.9 | 4.5 5.0 17.3 3.1 14.4 29.7 2.3 23.8 | 2.3 3.1 9.8 2.2 10.9 28.8 3.0 40.0 | 6.7 12.8 35.1 3.9 18.0 14.3 1.0 8.3 | 6.8 13.8 37.6 4.2 17.9 12.9 0.7 6.2 | 6.7 11.3 31.5 3.4 18.1 16.3 1.5 |

| | All Bacc | | laureate itutions | | 4 | 1-year Coll | eges | | Unive | ersities | | ck College Universit | |
|--|--------------|-----------|----------------------|--------|---------|-------------|----------|-----------|--------|----------|----------|-------------------------|---------|
| | Institutions | 4-yr Coll | Universities | Public | Private | Nonsec | Catholic | Oth Relig | Public | Private | All HBCU | Public | Private |
| What is the highest level of formal education | | | | | | | | | | | | | |
| obtained by your <u>mother</u> ? | | | | | | | | | | | | | |
| Grammar school or less | 4.1 | 4.3 | 3.8 | 5.3 | 3.1 | 2.5 | 4.6 | 2.9 | 4.2 | 1.9 | 5.9 | 5.9 | 5.9 |
| Some high school | 4.2 | 4.6 | 3.6 | 5.6 | 3.4 | 3.1 | 4.1 | 3.4 | 4.0 | 2.1 | 7.5 | 8.8 | 5.8 |
| High school graduate | 17.9 | 20.1 | 14.2 | 21.4 | 18.4 | 16.4 | 20.9 | 19.1 | 15.6 | 9.2 | 24.5 | 27.6 | 20.1 |
| Postsecondary school other than college | 3.7 | 4.0 | 3.1 | 4.0 | 4.1 | 3.8 | 4.7 | 4.0 | 3.3 | 2.5 | 4.3 | 4.1 | 4.5 |
| Some college | 17.6 | 18.7 | 15.7 | 20.0 | 17.1 | 15.4 | 16.6 | 19.1 | 16.5 | 12.4 | 23.6 | 24.1 | 22.8 |
| College degree | 32.0 | 29.8 | 35.6 | 28.0 | 32.2 | 33.0 | 30.7 | 32.2 | 35.0 | 37.6 | 20.5 | 18.5 | 23.4 |
| Some graduate school | 2.7 | 2.5 | 3.1 | 2.1 | 3.0 | 3.1 | 2.9 | 3.0 | 2.8 | 4.1 | 2.2 | 1.8 | 2.7 |
| Graduate degree | 17.8 | 15.8 | 21.0 | 13.6 | 18.7 | 22.8 | 15.5 | 16.4 | 18.6 | 30.2 | 11.6 | 9.3 | 14.8 |
| During the past year, did you "frequently": | | | | | | | | | | | | | |
| Ask questions in class | 57.2 | 56.1 | 59.0 | 54.8 | 57.6 | 58.5 | 57.9 | 56.5 | 57.2 | 65.8 | 64.6 | 63.2 | 66.6 |
| Support your opinions with a logical argument | 55.2 | 52.5 | 59.6 | 50.3 | 55.2 | 58.2 | 52.7 | 53.6 | 56.9 | 69.8 | 53.6 | 50.7 | 57.6 |
| Seek solutions to problems and explain them to others | 51.7 | 49.4 | 55.6 | 47.4 | 52.0 | 53.6 | 50.7 | 51.1 | 52.8 | 65.9 | 52.4 | 49.5 | 56.5 |
| Revise your papers to improve your writing | 54.9 | 53.5 | 57.4 | 50.9 | 56.8 | 56.7 | 56.3 | 57.1 | 55.9 | 63.1 | 54.7 | 51.8 | 58.8 |
| Evaluate the quality or reliability of information you | | | | | | | | | | | | | |
| received | 36.9 | 35.2 | 39.6 | 32.8 | 38.3 | 39.8 | 36.4 | 37.8 | 37.3 | 48.1 | 39.5 | 37.0 | 43.0 |
| Take a risk because you feel you have more to gain | 36.3 | 36.4 | 36.0 | 36.0 | 37.0 | 38.2 | 37.0 | 35.8 | 35.2 | 39.1 | 42.4 | 41.5 | 43.6 |
| Seek alternative solutions to a problem | 43.4 | 42.9 | 44.3 | 41.8 | 44.3 | 45.8 | 43.9 | 43.2 | 43.0 | 49.2 | 46.3 | 43.9 | 49.7 |
| Look up scientific research articles and resources | 20.5 | 19.4 | 22.5 | 18.0 | 21.1 | 22.0 | 21.9 | 19.7 | 21.0 | 27.8 | 20.8 | 18.3 | 24.4 |
| Explore topics on your own, even though it was not | | | | | | | | | | | | | |
| required for a class | 27.8 | 27.2 | 28.8 | 25.5 | 29.4 | 32.7 | 26.1 | 27.9 | 27.3 | 34.4 | 29.3 | 26.7 | 33.0 |
| Accept mistakes as part of the learning process | 53.2 | 52.8 | 53.8 | 52.7 | 53.0 | 53.7 | 52.6 | 52.7 | 53.9 | 53.5 | 64.4 | 63.8 | 65.3 |
| Seek feedback on your academic work | 53.1 | 52.1 | 54.7 | 50.3 | 54.5 | 55.8 | 54.0 | 53.5 | 53.4 | 59.5 | 63.0 | 61.9 | 64.4 |
| Take notes during class | 78.5 | 77.9 | 79.5 | 75.9 | 80.4 | 79.3 | 83.5 | 80.0 | 78.3 | 84.2 | 81.9 | 80.6 | 83.8 |
| Work with other students on class assignments | 60.0 | 58.9 | 61.8 | 59.9 | 57.6 | 56.8 | 60.9 | 56.7 | 61.8 | 62.0 | 59.3 | 58.2 | 60.9 |

| | All Bacc | | alaureate itutions | | | 4-year Coll | eges | | Unive | ersities | | ck College Universit | |
|---|--------------|------------|-----------------------|------------|------------|-------------|------------|------------|------------|------------|------------|-------------------------|------------|
| | Institutions | 4-yr Coll | Universities | Public | Private | Nonsec | Catholic | Oth Relig | Public | Private | All HBCU | Public | Private |
| Your probable career occupation: | | - | | | | | | | | | | | |
| Accountant or actuary | 1.9 | 1.8 | 1.9 | 1.8 | 1.8 | 1.5 | 2.2 | 1.9 | 2.0 | 1.7 | 2.1 | 2.4 | 1.6 |
| Actor or entertainer | 1.3 | 1.6 | 0.9 | 1.5 | 1.6 | 1.8 | 0.6 | 1.9 | 0.8 | 1.2 | 1.3 | 1.2 | 1.4 |
| Architect or urban planner | 0.6 | 0.3 | 0.9 | 0.3 | 0.4 | 0.7 | 0.3 | 0.2 | 1.0 | 0.9 | 0.2 | 0.2 | 0.3 |
| Artist | 3.2 | 4.3 | 1.6 | 2.5 | 6.5 | 13.3 | 1.4 | 2.4 | 1.7 | 1.1 | 0.8 | 1.0 | 0.5 |
| Business (clerical) | 0.5 | 0.5 | 0.5 | 0.6 | 0.5 | 0.5 | 0.5 | 0.4 | 0.5 | 0.4 | 0.4 | 0.5 | 0.3 |
| Business executive (management, administrator) | 4.6 | 3.9 | 5.7 | 3.9 | 4.0 | 4.0 | 4.9 | 3.5 | 5.3 | 7.0 | 3.7 | 4.5 | 2.6 |
| Business owner or proprietor | 1.6 | 1.6 | 1.6 | 1.6 | 1.6 | 1.8 | 1.4 | 1.6 | 1.6 | 1.6 | 2.5 | 2.3 | 2.8 |
| Business salesperson or buyer | 0.7 | 0.6 | 0.8 | 0.7 | 0.6 | 0.6 | 0.8 | 0.4 | 0.8 | 0.6 | 0.3 | 0.3 | 0.3 |
| Clergy (minister, priest) | 0.1 | 0.1 | 0.0 | 0.0 | 0.1 | 0.0 | 0.0 | 0.3 | 0.0 | 0.0 | 0.0 | 0.0 | 0.1 |
| Clergy (other religious) | 0.1 | 0.1 | 0.0 | 0.0 | 0.2 | 0.0 | 0.1 | 0.3 | 0.0 | 0.1 | 0.0 | 0.0 | 0.0 |
| Clinical psychologist | 2.1 | 2.3 | 1.8 | 2.3 | 2.2 | 2.0 | 2.4 | 2.4 | 1.8 | 1.8 | 3.5 | 3.6 | 3.3 |
| College administrator/staff | 0.0 | 0.0 | 0.0 | 0.0 | 0.0 | 0.0 | 0.1 | 0.1 | 0.0 | 0.0 | 0.1 | 0.1 | 0.1 |
| College teacher | 0.4 | 0.3 | 0.4 | 0.3 | 0.4 | 0.4 | 0.3 | 0.5 | 0.3 | 0.5 | 0.2 | 0.2 | 0.2 |
| Computer programmer or analyst | 0.4 | 0.4 | 0.4 | 0.4 | 0.4 | 0.4 | 0.3 | 0.5 | 0.4 | 0.3 | 1.3 | 1.6 | 8.0 |
| Conservationist or forester | 0.3 | 0.3 | 0.3 | 0.2 | 0.3 | 0.5 | 0.1 | 0.3 | 0.4 | 0.2 | 0.1 | 0.2 | 0.0 |
| Dentist (including orthodontist) | 1.2 | 1.0 | 1.6 | 1.0 | 1.0 | 0.7 | 1.2 | 1.1 | 1.6 | 1.4 | 2.0 | 1.4 | 2.8 |
| Dietitian or nutritionist | 0.8 | 0.6 | 1.1 | 0.7 | 0.4 | 0.2 | 0.7 | 0.5 | 1.3 | 0.4 | 0.1 | 0.1 | 0.1 |
| Engineer | 2.8 | 1.4 | 5.0 | 1.6 | 1.0 | 1.4 | 1.0 | 0.7 | 5.1 | 4.9 | 2.5 | 3.0 | 1.9 |
| Farmer or rancher | 0.2 | 0.2 | 0.2 | 0.2 | 0.2 | 0.2 | 0.1 | 0.2 | 0.2 | 0.1 | 0.0 | 0.0 | 0.0 |
| Foreign service worker (including diplomat) | 1.0 | 0.9 | 1.3 | 0.5 | 1.3 | 1.7 | 0.6 | 1.3 | 0.9 | 3.0 | 0.1 | 0.0 | 0.3 |
| Homemaker (full-time) | 0.1 | 0.1 | 0.1 | 0.1 | 0.1 | 0.1 | 0.1 | 0.2 | 0.1 | 0.1 | 0.0 | 0.0 | 0.0 |
| Interior decorator (including designer) | 0.5 | 0.5 | 0.5 | 0.3 | 0.7 | 1.2 | 0.4 | 0.4 | 0.6 | 0.3 | 0.1 | 0.1 | 0.1 |
| Lab technician or hygienist | 0.2 | 0.2 | 0.2 | 0.2 | 0.2 | 0.2 | 0.2 | 0.3 | 0.3 | 0.1 | 0.3 | 0.2 | 0.4 |
| Law enforcement officer | 0.6 | 0.7 | 0.3 | 0.9 | 0.6 | 0.4 | 0.5 | 8.0 | 0.3 | 0.2 | 1.5 | 1.6 | 1.2 |
| Lawyer (attorney) or judge | 3.6 | 3.0 | 4.5 | 2.5 | 3.7 | 3.7 | 3.8 | 3.7 | 3.8 | 7.1 | 7.7 | 6.6 | 9.2 |
| Military service (career) | 0.5 | 0.7 | 0.2 | 1.2 | 0.2 | 0.2 | 0.1 | 0.2 | 0.2 | 0.2 | 0.3 | 0.3 | 0.2 |
| Musician (performer, composer) | 1.1 | 1.2 | 0.8 | 1.2 | 1.3 | 0.7 | 0.4 | 2.3 | 0.8 | 0.8 | 1.1 | 1.0 | 1.3 |
| Nurse | 7.9 | 9.3 | 5.6 | 10.5 | 7.8 | 4.3 | 15.4 | 7.1 | 6.1 | 3.7 | 11.1 | 13.7 | 7.3 |
| Optometrist | 0.4 | 0.3 | 0.5 | 0.3 | 0.3 | 0.2 | 0.4 | 0.3 | 0.5 | 0.3 | 0.5 | 0.4 | 0.5 |
| Pharmacist | 2.1 | 2.0 | 2.3 | 1.6 | 2.4 | 2.1 | 3.3 | 2.3 | 2.3 | 2.4 | 4.7 | 1.8 | 8.8 |
| Physician | 7.1 | 5.0 | 10.7 | 3.9 | 6.3 | 5.1 | 8.4 | 6.3 | 9.5 | 15.1 | 9.1 | 5.1 | 14.9 |
| Policymaker/Government | 0.8 0.5 | 0.6 | 1.0 | 0.5 0.7 | 0.8 0.6 | 0.9 | 0.6 | 0.8 | 0.8 0.4 | 1.9 | 0.5 | 0.3 0.4 | 0.9 0.7 |
| School counselor | 0.5 | 0.6 0.1 | 0.4 0.0 | 0.7 | 0.6 | 0.4 | 0.7 0.0 | 0.7 0.1 | 0.4 | 0.2 0.0 | 0.5 0.0 | 0.4 | 0.7 |
| School principal or superintendent Scientific researcher | 1.9 | 1.6 | 2.5 | 1.4 | 1.9 | 2.5 | 1.2 | 1.7 | 2.3 | 3.0 | 1.5 | 1.4 | 1.6 |
| Social, welfare, or recreation worker | 1.7 | 2.0 | 1.3 | 2.1 | 1.8 | 1.3 | 1.2 | 2.3 | 1.4 | 0.8 | 3.9 | 4.4 | 3.2 |
| Therapist (physical, occupational, speech) | 4.4 | 4.5 | 4.2 | 4.9 | 4.1 | 2.8 | 5.3 | 4.6 | 4.8 | 2.2 | 3.6 | 4.4 | 2.3 |
| Teacher or administrator (elementary) | 6.9 | 9.1 | 3.2 | 10.7 | 7.1 | 4.2 | 7.6 | 9.8 | 3.5 | 2.2 | 6.0 | 8.0 | 3.1 |
| Teacher or administrator (secondary) | 4.5 | 5.5 | 3.0 | 6.2 | 4.5 | 3.2 | 4.3 | 5.9 | 3.3 | 1.9 | 2.9 | 3.9 | 1.4 |
| Veterinarian | 1.7 | 1.5 | 2.1 | 1.4 | 1.7 | 2.0 | 0.9 | 1.9 | 2.4 | 1.0 | 0.8 | 0.8 | 0.9 |
| Writer or journalist | 3.4 | 3.2 | 3.8 | 3.0 | 3.5 | 3.6 | 2.9 | 3.7 | 3.6 | 4.4 | 2.5 | 2.5 | 2.5 |
| Skilled trades | 0.1 | 0.1 | 0.1 | 0.1 | 0.1 | 0.2 | 0.1 | 0.1 | 0.1 | 0.1 | 0.1 | 0.1 | 0.2 |
| Laborer (unskilled) | 0.1 | 0.1 | 0.1 | 0.1 | 0.1 | 0.2 | 0.1 | 0.1 | 0.1 | 0.0 | 0.0 | 0.0 | 0.2 |
| Semi-skilled worker | 0.1 | 0.1 | 0.1 | 0.1 | 0.1 | 0.1 | 0.1 | 0.1 | 0.2 | 0.0 | 0.0 | 0.1 | 0.1 |
| Unemployed | 1.4 | 1.6 | 1.1 | 1.6 | 1.5 | 1.5 | 1.5 | 1.5 | 1.2 | 1.0 | 3.2 | 3.2 | 3.3 |
| Other | 9.7 | 10.2 | 9.0 | 10.0 | 10.3 | 11.3 | 8.8 | 10.2 | 9.6 | 7.0 | 11.5 | 11.9 | 11.0 |
| Undecided | 14.8 | 13.9 | 16.2 | 14.1 | 13.6 | 15.8 | 12.5 | 12.0 | 16.1 | 16.9 | 5.3 | 5.1 | 5.5 |

| | All Bacc | | alaureate titutions | | | 4-year Coll | eges | | Unive | ersities | | ck College Universiti | |
|--|--------------|-----------|------------------------|--------|---------|-------------|----------|-----------|--------|----------|----------|--------------------------|---------|
| | Institutions | 4-yr Coll | Universities | Public | Private | Nonsec | Catholic | Oth Relig | Public | Private | All HBCU | Public | Private |
| Your <u>father's</u> occupation: | | | | | | | | | | | | | |
| Accountant or actuary | 2.5 | 2.3 | 3.0 | 2.1 | 2.4 | 2.2 | 3.2 | 2.2 | 2.8 | 3.7 | 1.3 | 0.9 | 1.8 |
| Actor or entertainer | 0.1 | 0.1 | 0.1 | 0.1 | 0.1 | 0.2 | 0.1 | 0.1 | 0.1 | 0.1 | 0.2 | 0.4 | 0.1 |
| Architect or urban planner | 1.0 | 1.0 | 1.1 | 1.0 | 1.1 | 1.4 | 0.8 | 1.0 | 1.0 | 1.1 | 0.7 | 0.7 | 0.7 |
| Artist | 0.4 | 0.4 | 0.3 | 0.3 | 0.5 | 0.9 | 0.2 | 0.3 | 0.3 | 0.4 | 0.2 | 0.1 | 0.3 |
| Business (clerical) | 1.3 | 1.3 | 1.3 | 1.3 | 1.3 | 1.5 | 1.2 | 1.1 | 1.3 | 1.2 | 1.0 | 0.8 | 1.4 |
| Business executive (management, administrator) | 9.9 | 9.1 | 11.2 | 8.7 | 9.7 | 10.0 | 10.4 | 9.0 | 10.3 | 14.6 | 3.7 | 3.0 | 4.7 |
| Business owner or proprietor | 8.7 | 8.5 | 9.2 | 8.0 | 9.0 | 10.2 | 8.5 | 8.0 | 8.9 | 10.4 | 4.3 | 3.5 | 5.4 |
| Business salesperson or buyer | 4.4 | 4.2 | 4.8 | 4.4 | 3.9 | 4.0 | 4.5 | 3.6 | 4.9 | 4.3 | 2.1 | 2.0 | 2.3 |
| Clergy (minister, priest) | 0.6 | 0.7 | 0.5 | 0.4 | 1.1 | 0.5 | 0.3 | 2.1 | 0.4 | 0.6 | 1.0 | 0.4 | 1.9 |
| Clergy (other religious) | 0.1 | 0.1 | 0.1 | 0.1 | 0.2 | 0.1 | 0.1 | 0.3 | 0.1 | 0.1 | 0.1 | 0.1 | 0.2 |
| Clinical psychologist | 0.1 | 0.1 | 0.1 | 0.1 | 0.2 | 0.2 | 0.1 | 0.1 | 0.1 | 0.2 | 0.1 | 0.0 | 0.1 |
| College administrator/staff | 0.3 | 0.3 | 0.3 | 0.2 | 0.4 | 0.4 | 0.4 | 0.5 | 0.3 | 0.4 | 0.4 | 0.4 | 0.3 |
| College teacher | 0.6 | 0.5 | 0.7 | 0.3 | 0.8 | 0.9 | 0.4 | 0.8 | 0.6 | 1.1 | 0.4 | 0.4 | 0.4 |
| Computer programmer or analyst | 3.8 | 3.7 | 3.9 | 3.7 | 3.6 | 3.8 | 3.3 | 3.6 | 3.9 | 3.7 | 2.1 | 2.0 | 2.2 |
| Conservationist or forester | 0.1 | 0.1 | 0.1 | 0.1 | 0.2 | 0.2 | 0.1 | 0.1 | 0.1 | 0.1 | 0.0 | 0.0 | 0.1 |
| Dentist (including orthodontist) | 0.4 | 0.3 | 0.6 | 0.2 | 0.4 | 0.5 | 0.4 | 0.3 | 0.5 | 1.0 | 0.2 | 0.0 | 0.6 |
| Dietitian or nutritionist | 0.1 | 0.1 | 0.1 | 0.1 | 0.1 | 0.2 | 0.1 | 0.1 | 0.1 | 0.1 | 0.2 | 0.2 | 0.3 |
| Engineer | 8.5 | 7.5 | 10.1 | 7.8 | 7.1 | 7.4 | 6.7 | 6.9 | 10.5 | 8.7 | 4.2 | 4.1 | 4.5 |
| Farmer or rancher | 1.1 | 0.9 | 1.5 | 0.9 | 0.9 | 0.6 | 0.5 | 1.4 | 1.7 | 0.6 | 0.4 | 0.5 | 0.2 |
| Foreign service worker (including diplomat) | 0.1 | 0.1 | 0.1 | 0.0 | 0.1 | 0.2 | 0.0 | 0.1 | 0.1 | 0.2 | 0.2 | 0.1 | 0.2 |
| Homemaker (full-time) | 0.3 | 0.2 | 0.3 | 0.2 | 0.3 | 0.3 | 0.2 | 0.2 | 0.3 | 0.2 | 0.2 | 0.1 | 0.3 |
| Interior decorator (including designer) | 0.0 | 0.0 | 0.0 | 0.0 | 0.0 | 0.0 | 0.1 | 0.0 | 0.0 | 0.0 | 0.0 | 0.0 | 0.0 |
| Lab technician or hygienist | 0.3 | 0.3 | 0.3 | 0.3 | 0.2 | 0.2 | 0.3 | 0.3 | 0.3 | 0.2 | 0.2 | 0.2 | 0.2 |
| Law enforcement officer | 1.8 | 2.1 | 1.3 | 2.4 | 1.8 | 1.5 | 2.2 | 1.9 | 1.4 | 1.0 | 3.1 | 3.1 | 3.2 |
| Lawyer (attorney) or judge | 2.2 | 1.8 | 3.0 | 1.2 | 2.5 | 3.4 | 2.1 | 1.9 | 2.3 | 5.4 | 0.7 | 0.4 | 1.2 |
| Military service (career) | 1.7 | 2.0 | 1.3 | 2.2 | 1.7 | 1.3 | 1.1 | 2.5 | 1.4 | 0.9 | 3.8 | 4.1 | 3.3 |
| Musician (performer, composer) | 0.3 | 0.3 | 0.2 | 0.3 | 0.3 | 0.3 | 0.1 | 0.4 | 0.2 | 0.3 | 0.5 | 0.4 | 0.5 |
| Nurse | 0.5 | 0.5 | 0.5 | 0.5 | 0.6 | 0.5 | 0.8 | 0.5 | 0.5 | 0.3 | 0.4 | 0.4 | 0.4 |
| Optometrist | 0.1 | 0.1 | 0.1 | 0.1 | 0.1 | 0.1 | 0.0 | 0.1 | 0.1 | 0.1 | 0.0 | 0.0 | 0.0 |
| Pharmacist | 0.3 | 0.3 | 0.4 | 0.2 | 0.3 | 0.3 | 0.4 | 0.3 | 0.4 | 0.4 | 0.2 | 0.1 | 0.4 |
| Physician | 2.0 | 1.4 | 3.1 | 0.8 | 2.2 | 2.6 | 1.7 | 2.0 | 2.2 | 6.0 | 0.7 | 0.4 | 1.0 |
| Policymaker/Government | 0.7 | 0.8 | 0.7 | 0.7 | 0.8 | 0.8 | 0.7 | 0.8 | 0.7 | 0.8 | 0.7 | 0.6 | 0.9 |
| School counselor | 0.1 | 0.1 | 0.1 | 0.0 | 0.1 | 0.1 | 0.1 | 0.1 | 0.1 | 0.0 | 0.1 | 0.1 | 0.2 |
| School principal or superintendent | 0.2 | 0.2 | 0.2 | 0.2 | 0.2 | 0.2 | 0.2 | 0.3 | 0.2 | 0.2 | 0.1 | 0.2 | 0.1 |
| Scientific researcher | 0.7 | 0.5 | 1.0 | 0.4 | 0.6 | 1.0 | 0.3 | 0.5 | 0.9 | 1.6 | 0.2 | 0.0 | 0.4 |
| Social, welfare, or recreation worker | 0.5 | 0.5 | 0.5 | 0.4 | 0.6 | 0.5 | 0.6 | 0.6 | 0.5 | 0.4 | 1.0 | 1.0 | 0.9 |
| Therapist (physical, occupational, speech) | 0.3 | 0.3 | 0.3 | 0.3 | 0.3 | 0.4 | 0.3 | 0.3 | 0.3 | 0.3 | 0.3 | 0.1 | 0.5 |
| Teacher or administrator (elementary) | 0.6 | 0.7 | 0.6 | 0.7 | 0.7 | 0.7 | 0.6 | 0.7 | 0.6 | 0.5 | 0.6 | 0.7 | 0.4 |
| Teacher or administrator (secondary) | 1.6 | 1.6 | 1.6 | 1.5 | 1.8 | 1.7 | 1.5 | 2.1 | 1.6 | 1.5 | 1.5 | 1.5 | 1.6 |
| Veterinarian | 0.2 | 0.1 | 0.2 | 0.1 | 0.1 | 0.2 | 0.1 | 0.1 | 0.2 | 0.1 | 0.4 | 0.7 | 0.1 |
| Writer or journalist | 0.4 | 0.3 | 0.4 | 0.2 | 0.4 | 0.5 | 0.5 | 0.4 | 0.4 | 0.5 | 0.2 | 0.7 | 0.3 |
| Skilled trades | 6.2 | 6.9 | 5.0 | 7.2 | 6.5 | 6.2 | 7.4 | 6.4 | 5.2 | 4.4 | 6.5 | 6.2 | 7.0 |
| Laborer (unskilled) | 3.2 | 3.2 | 3.0 | 3.6 | 2.9 | 2.3 | 3.5 | 3.0 | 3.4 | 1.8 | 3.8 | 3.4 | 4.4 |
| Semi-skilled worker | 2.6 | 2.7 | 2.6 | 2.8 | 2.4 | 2.2 | 2.7 | 2.5 | 2.8 | 1.7 | 3.9 | 4.3 | 3.3 |
| Unemployed | 5.2 | 5.6 | 4.4 | 5.8 | 5.4 | 5.0 | 6.0 | 5.5 | 4.7 | 3.3 | 13.5 | 15.4 | 10.8 |
| Other | 23.8 | 26.1 | 20.0 | 27.8 | 23.9 | 22.2 | 25.2 | 24.9 | 21.3 | 15.2 | 34.4 | 37.0 | 30.8 |
| Outer | 23.0 | 20.1 | 20.0 | 27.0 | 23.3 | 22.2 | 23.2 | 27.3 | 21.5 | 13.2 | J | 37.0 | 50.0 |

| | All Bacc | | alaureate itutions | | 4 | 4-year Coll | eges | | Unive | ersities | | ck College Universiti | |
|--|--------------|------------|-----------------------|------------|---------|-------------|----------|-----------|------------|----------|----------|--------------------------|------------|
| | Institutions | 4-yr Coll | Universities | Public | Private | Nonsec | Catholic | Oth Relig | Public | Private | All HBCU | Public | Private |
| Your mother's occupation: | | _ | | | | | | | | | | | |
| Accountant or actuary | 4.9 | 4.8 | 5.2 | 5.1 | 4.3 | 4.5 | 4.4 | 4.2 | 5.3 | 4.7 | 4.1 | 4.0 | 4.3 |
| Actor or entertainer | 0.0 | 0.0 | 0.0 | 0.0 | 0.0 | 0.1 | 0.0 | 0.0 | 0.0 | 0.1 | 0.1 | 0.1 | 0.1 |
| Architect or urban planner | 0.2 | 0.2 | 0.3 | 0.1 | 0.2 | 0.4 | 0.1 | 0.1 | 0.3 | 0.3 | 0.0 | 0.0 | 0.1 |
| Artist | 0.7 | 0.7 | 0.6 | 0.5 | 0.9 | 1.5 | 0.3 | 0.6 | 0.6 | 0.7 | 0.4 | 0.5 | 0.4 |
| Business (clerical) | 3.9 | 4.0 | 3.6 | 4.1 | 3.9 | 3.5 | 4.1 | 4.2 | 3.6 | 3.5 | 3.7 | 3.3 | 4.2 |
| Business executive (management, administrator) | 6.0 | 6.0 | 6.0 | 6.1 | 5.9 | 6.2 | 5.9 | 5.5 | 5.9 | 6.4 | 5.6 | 4.4 | 7.4 |
| Business owner or proprietor | 3.2 | 3.0 | 3.4 | 2.8 | 3.3 | 3.5 | 2.7 | 3.4 | 3.4 | 3.7 | 2.1 | 1.9 | 2.5 |
| Business salesperson or buyer | 2.2 | 2.1 | 2.4 | 2.3 | 1.9 | 2.1 | 1.9 | 1.6 | 2.5 | 1.9 | 1.4 | 1.5 | 1.3 |
| Clergy (minister, priest) | 0.1 | 0.1 | 0.1 | 0.1 | 0.2 | 0.2 | 0.1 | 0.4 | 0.1 | 0.1 | 0.2 | 0.0 | 0.6 |
| Clergy (other religious) | 0.1 | 0.1 | 0.1 | 0.1 | 0.2 | 0.2 | 0.1 | 0.2 | 0.1 | 0.1 | 0.2 | 0.0 | 0.0 |
| Clinical psychologist | 0.1 | 0.1 | 0.1 | 0.1 | 0.2 | 0.1 | 0.1 | 0.2 | 0.1 | 0.1 | 0.1 | 0.1 | 0.0 |
| College administrator/staff | 0.2 | 0.2 | 0.2 | 0.1 | 0.3 | 0.4 | 0.1 | 0.2 | 0.2 | 0.3 | 0.3 | 0.2 | 0.5 |
| College teacher | 0.6 | 0.6 | 0.5 | 0.4 | 0.6 | 0.8 | 0.8 | 0.8 | 0.6 | 0.7 | 0.7 | 0.7 | 0.8 |
| | 1.4 | 1.2 | 1.7 | 1.2 | 1.3 | 1.4 | 1.2 | 1.2 | 1.6 | 2.0 | 0.2 | 0.5 | 0.2 |
| Computer programmer or analyst | | | | l | 0.1 | | 0.0 | | | | | | |
| Conservationist or forester | 0.1 0.5 | 0.0 0.5 | 0.1 | 0.0 0.5 | | 0.1 | 0.0 | 0.1 | 0.1 0.5 | 0.0 | 0.1 | 0.1 0.4 | 0.0 0.4 |
| Dentist (including orthodontist) | | | 0.5 | | 0.4 | 0.4 | | 0.4 | | 0.5 | 0.4 | | |
| Dietitian or nutritionist | 0.4 | 0.4 | 0.4 | 0.3 | 0.4 | 0.4 | 0.4 | 0.5 | 0.5 | 0.4 | 0.5 | 0.6 | 0.4 |
| Engineer | 0.9 | 0.6 | 1.3 | 0.6 | 0.6 | 0.8 | 0.4 | 0.5 | 1.2 | 1.4 | 0.7 | 0.9 | 0.5 |
| Farmer or rancher | 0.1 | 0.1 | 0.1 | 0.1 | 0.2 | 0.2 | 0.1 | 0.2 | 0.1 | 0.1 | 0.0 | 0.0 | 0.0 |
| Foreign service worker (including diplomat) | 0.1 | 0.1 | 0.1 | 0.1 | 0.1 | 0.2 | 0.1 | 0.1 | 0.1 | 0.1 | 0.0 | 0.0 | 0.1 |
| Homemaker (full-time) | 8.8 | 7.8 | 10.5 | 6.7 | 9.3 | 8.5 | 9.0 | 10.3 | 9.3 | 14.7 | 2.1 | 1.6 | 2.7 |
| Interior decorator (including designer) | 0.4 | 0.4 | 0.4 | 0.4 | 0.5 | 0.6 | 0.4 | 0.4 | 0.4 | 0.4 | 0.1 | 0.0 | 0.3 |
| Lab technician or hygienist | 0.7 | 0.7 | 0.8 | 0.7 | 0.7 | 0.7 | 0.7 | 0.7 | 0.9 | 0.7 | 0.5 | 0.5 | 0.5 |
| Law enforcement officer | 0.3 | 0.4 | 0.3 | 0.4 | 0.3 | 0.3 | 0.3 | 0.4 | 0.3 | 0.2 | 1.4 | 1.6 | 1.1 |
| Lawyer (attorney) or judge | 1.0 | 8.0 | 1.3 | 0.6 | 1.1 | 1.6 | 0.7 | 8.0 | 0.9 | 2.6 | 0.8 | 0.4 | 1.4 |
| Military service (career) | 0.2 | 0.2 | 0.2 | 0.2 | 0.2 | 0.2 | 0.2 | 0.3 | 0.2 | 0.1 | 0.8 | 0.8 | 0.9 |
| Musician (performer, composer) | 0.2 | 0.2 | 0.2 | 0.1 | 0.3 | 0.3 | 0.1 | 0.3 | 0.1 | 0.2 | 0.0 | 0.0 | 0.1 |
| Nurse | 8.1 | 8.2 | 7.8 | 8.4 | 8.1 | 7.1 | 9.7 | 8.3 | 8.1 | 7.0 | 9.8 | 10.3 | 9.0 |
| Optometrist | 0.1 | 0.2 | 0.1 | 0.1 | 0.2 | 0.2 | 0.2 | 0.2 | 0.1 | 0.1 | 0.1 | 0.0 | 0.4 |
| Pharmacist | 0.4 | 0.3 | 0.6 | 0.3 | 0.4 | 0.4 | 0.4 | 0.3 | 0.6 | 0.6 | 0.4 | 0.3 | 0.4 |
| Physician | 0.8 | 0.6 | 1.3 | 0.4 | 0.9 | 1.2 | 0.5 | 0.7 | 0.9 | 2.5 | 0.4 | 0.3 | 0.6 |
| Policymaker/Government | 0.5 | 0.6 | 0.5 | 0.5 | 0.6 | 0.7 | 0.5 | 0.7 | 0.5 | 0.5 | 1.1 | 0.8 | 1.6 |
| School counselor | 0.3 | 0.3 | 0.3 | 0.3 | 0.3 | 0.3 | 0.3 | 0.3 | 0.2 | 0.4 | 0.4 | 0.5 | 0.3 |
| School principal or superintendent | 0.2 | 0.2 | 0.2 | 0.2 | 0.2 | 0.2 | 0.2 | 0.2 | 0.2 | 0.2 | 0.3 | 0.3 | 0.2 |
| Scientific researcher | 0.4 | 0.3 | 0.5 | 0.2 | 0.3 | 0.5 | 0.2 | 0.2 | 0.4 | 0.9 | 0.0 | 0.0 | 0.1 |
| Social, welfare, or recreation worker | 1.8 | 1.8 | 1.6 | 1.8 | 1.9 | 1.8 | 2.0 | 2.0 | 1.6 | 1.8 | 4.3 | 4.1 | 4.5 |
| Therapist (physical, occupational, speech) | 1.5 | 1.5 | 1.6 | 1.5 | 1.6 | 1.7 | 1.5 | 1.4 | 1.6 | 1.7 | 0.9 | 0.8 | 1.0 |
| Teacher or administrator (elementary) | 7.4 | 7.5 | 7.3 | 7.4 | 7.7 | 7.1 | 7.3 | 8.5 | 7.5 | 6.6 | 5.2 | 4.8 | 5.8 |
| Teacher or administrator (secondary) | 3.6 | 3.5 | 3.8 | 3.4 | 3.7 | 3.9 | 3.2 | 3.9 | 3.7 | 4.0 | 3.0 | 3.2 | 2.8 |
| Veterinarian | 0.1 | 0.1 | 0.1 | 0.1 | 0.1 | 0.2 | 0.1 | 0.1 | 0.1 | 0.1 | 0.1 | 0.0 | 0.1 |
| Writer or journalist | 0.4 | 0.4 | 0.4 | 0.3 | 0.5 | 0.6 | 0.3 | 0.4 | 0.4 | 0.8 | 0.2 | 0.1 | 0.3 |
| Skilled trades | 1.3 | 1.3 | 1.2 | 1.4 | 1.1 | 1.1 | 1.2 | 1.1 | 1.3 | 0.9 | 1.2 | 1.4 | 1.0 |
| Laborer (unskilled) | 1.6 | 1.6 | 1.6 | 1.8 | 1.4 | 1.2 | 1.7 | 1.4 | 1.8 | 1.0 | 1.8 | 1.9 | 1.7 |
| Semi-skilled worker | 1.6 | 1.5 | 1.8 | 1.7 | 1.3 | 1.0 | 1.6 | 1.4 | 2.0 | 1.1 | 2.0 | 2.1 | 1.8 |
| Unemployed | 7.9 | 8.3 | 7.3 | 8.9 | 7.7 | 7.8 | 8.1 | 7.3 | 7.4 | 6.9 | 12.2 | 13.0 | 11.0 |
| Other | 24.1 | 26.0 | 21.1 | 27.5 | 24.1 | 23.4 | 25.9 | 23.7 | 22.6 | 15.8 | 29.4 | 31.5 | 26.3 |

| All Bacc Institutions A-year Colleges Catholic Oth Relig Public Private Nonsec Catholic Oth Relig Public Private All HBCU Public Private Private Nonsec Catholic Oth Relig Public Private All HBCU Public Private Private All HBCU Public Private All HBCU Private All |
|--|
| (total may add to more than 100%) 2.6 3.1 1.7 3.3 2.7 2.7 1.8 3.2 1.8 1.6 3.9 3.3 4 Asian American/Alaska Native 8.6 4.9 14.5 4.2 5.9 8.6 4.7 3.8 14.0 16.4 0.9 0.5 1 Native Hawaiian/Pacific Islander 1.0 1.0 1.1 1.0 0.8 0.8 1.2 0.7 1.1 0.9 0.3 0.1 0 African American/Black 11.8 14.5 7.3 14.3 14.8 12.1 13.8 18.2 7.2 8.0 97.1 96.8 97 Mexican American/Chicano 5.9 5.6 6.6 7.6 2.9 2.3 4.8 2.6 7.1 4.4 0.9 1.0 0 Puerto Rican 1.6 1.9 1.1 1.7 2.1 2.1 2.7 1.7 1.0 1.7 1.3 1.3 1.1 0.9 1.1 |
| Asian American/Asian Asian American/Asian Asian American/Asian Asian American/Asian Asian American/Pacific Islander 1.0 1.0 1.1 1.0 0.8 0.8 1.2 0.7 1.1 0.9 0.3 0.1 0.9 0.5 1 African American/Black African American/Chicano 5.9 5.6 6.6 7.6 2.9 2.3 4.8 12.1 13.8 18.2 7.2 8.0 97.1 96.8 97 Mexican American/Chicano Puerto Rican Other Latino White/Caucasian Other Latino White/Caucasian Other Student "agree strongly" or "agree somewhat": There is too much concern in the courts for the rights of criminals Abortion should be legal Marijuana should be legal Racial discrimination is no longer a major problem in America Realistically, an individual can do little to bring about |
| Native Hawaiian/Pacific Islander 1.0 1.0 1.1 1.1 1.0 0.8 0.8 1.2 0.7 1.1 0.9 0.3 0.1 0.9 African American/Black 11.8 14.5 7.3 14.3 14.8 12.1 13.8 18.2 7.2 8.0 97.1 96.8 97 Mexican American/Chicano 5.9 5.6 6.6 7.6 2.9 2.3 4.8 2.6 7.1 4.4 0.9 1.0 1.0 1.0 1.1 1.7 2.1 2.1 2.7 1.7 1.0 1.7 1.0 1.7 1.3 1.3 1.3 1 0ther Latino 4.5 4.8 4.1 5.4 4.0 4.4 5.1 3.0 3.7 5.3 1.1 0.9 1 White/Caucasian 72.1 72.9 70.7 71.3 75.0 76.2 72.7 75.1 71.0 69.5 4.6 5.4 3.7 0ther Student "agree strongly" or "agree somewhat": There is too much concern in the courts for the rights of criminals Abortion should be legal Abortion should be legal Racial discrimination is no longer a major problem in America Realistically, an individual can do little to bring about |
| African American/Black Mexican American/Chicano Solution Mexican American/Chicano Puerto Rican Other Latino White/Caucasian Other Student "agree strongly" or "agree somewhat": There is too much concern in the courts for the rights of criminals Abortion should be legal Abortion should be legal Racial discrimination is no longer a major problem in America Realistically, an individual can do little to bring about 11.8 14.5 7.3 14.3 14.8 12.1 13.8 18.2 7.2 8.0 97.1 96.8 97 97.1 96.8 97 97.1 96.8 97 97.1 96.8 97 97.1 96.8 97 1.0 0 97.1 96.8 97 1.0 0 97.1 96.8 97 1.0 0 97.1 96.8 97 1.0 0 1.0 0 0 1.0 0 0 0 1.0 0 0 0 0 0 0 |
| Mexican American/Chicano 5.9 5.6 6.6 7.6 2.9 2.3 4.8 2.6 7.1 4.4 0.9 1.0 0 Puerto Rican 1.6 1.9 1.1 1.7 2.1 2.1 2.7 1.7 1.0 1.7 1.3 1.3 1 Other Latino 4.5 4.8 4.1 5.4 4.0 4.4 5.1 3.0 3.7 5.3 1.1 0.9 1 White/Caucasian 72.1 72.9 70.7 71.3 75.0 76.2 72.7 75.1 71.0 69.5 4.6 5.4 3 Other 3.7 3.9 3.2 4.1 3.7 4.4 3.5 3.2 3.0 3.9 4.0 3.8 4 Student "agree strongly" or "agree somewhat": There is too much concern in the courts for the rights of criminals 52.5 53.9 50.3 55.7 51.6 47.9 53.8 54.2 51.3 46.5 |
| Mexican American/Chicano 5.9 5.6 6.6 7.6 2.9 2.3 4.8 2.6 7.1 4.4 0.9 1.0 0 Puerto Rican 1.6 1.9 1.1 1.7 2.1 2.1 2.7 1.7 1.0 1.7 1.3 1.3 1 Other Latino 4.5 4.8 4.1 5.4 4.0 4.4 5.1 3.0 3.7 5.3 1.1 0.9 1 White/Caucasian 72.1 72.9 70.7 71.3 75.0 76.2 72.7 75.1 71.0 69.5 4.6 5.4 3 Other 3.7 3.9 3.2 4.1 3.7 4.4 3.5 3.2 3.0 3.9 4.0 3.8 4 Student "agree strongly" or "agree somewhat": There is too much concern in the courts for the rights of criminals 52.5 53.9 50.3 55.7 51.6 47.9 53.8 54.2 51.3 46.5 |
| Puerto Rican 1.6 1.9 1.1 1.7 2.1 2.1 2.7 1.7 1.0 1.7 1.3 1.3 1 Other Latino 4.5 4.8 4.1 5.4 4.0 4.4 5.1 3.0 3.7 5.3 1.1 0.9 1 White/Caucasian Other 72.1 72.9 70.7 71.3 75.0 76.2 72.7 75.1 71.0 69.5 4.6 5.4 3 Other 3.7 3.9 3.2 4.1 3.7 4.4 3.5 3.2 3.0 3.9 4.0 3.8 4 Student "agree strongly" or "agree somewhat": There is too much concern in the courts for the rights 52.5 53.9 50.3 55.7 51.6 47.9 53.8 54.2 51.3 46.5 43.4 44.3 42 Abortion should be legal 57.1 54.2 61.8 54.9 53.4 67.1 49.2 42.0 61.2 63.9 |
| Other Latino 4.5 4.8 4.1 5.4 4.0 4.4 5.1 3.0 3.7 5.3 1.1 0.9 1 White/Caucasian 72.1 72.9 70.7 71.3 75.0 76.2 72.7 75.1 71.0 69.5 4.6 5.4 3 Other 3.7 3.9 3.2 4.1 3.7 4.4 3.5 3.2 3.0 3.9 4.0 3.8 4 Student "agree strongly" or "agree somewhat": There is too much concern in the courts for the rights of criminals 52.5 53.9 50.3 55.7 51.6 47.9 53.8 54.2 51.3 46.5 43.4 44.3 42 Abortion should be legal 57.1 54.2 61.8 54.9 53.4 67.1 49.2 42.0 61.2 63.9 49.0 48.1 50 Marijuana should be legalized in America 40.5 39.6 41.9 40.4 38.6 47.4 35.1 31.6 </td |
| White/Caucasian Other 72.1 3.7 72.9 70.7 71.3 75.0 75.0 76.2 72.7 75.1 71.0 69.5 4.6 5.4 3 70.0 3.9 4.0 3.8 4 Student "agree strongly" or "agree somewhat": There is too much concern in the courts for the rights of criminals Abortion should be legal Amarijuana should be legal Racial discrimination is no longer a major problem in America 52.5 53.9 50.3 55.7 51.6 47.9 53.8 54.2 51.3 46.5 43.4 44.3 42.0 61.2 63.9 49.0 48.1 50.0 36.2 36.0 36.0 36.0 36.0 36.0 36.0 36.0 36.0 |
| Other 3.7 3.9 3.2 4.1 3.7 4.4 3.5 3.2 3.0 3.9 4.0 3.8 4 Student "agree strongly" or "agree somewhat": |
| Student "agree strongly" or "agree somewhat": There is too much concern in the courts for the rights of criminals 52.5 53.9 50.3 55.7 51.6 47.9 53.8 54.2 51.3 46.5 43.4 44.3 42 Abortion should be legal 57.1 54.2 61.8 54.9 53.4 67.1 49.2 42.0 61.2 63.9 49.0 48.1 50 Marijuana should be legalized 40.5 39.6 41.9 40.4 38.6 47.4 35.1 31.6 41.9 42.0 36.2 36.0 36 Racial discrimination is no longer a major problem in America 19.2 19.7 18.4 21.4 17.6 16.6 18.5 18.0 18.8 16.8 11.8 13.6 9 |
| There is too much concern in the courts for the rights of criminals Abortion should be legal Abortion should be legal Marijuana should be legalized Racial discrimination is no longer a major problem in America Realistically, an individual can do little to bring about There is too much concern in the courts for the rights 52.5 53.9 50.3 55.7 51.6 47.9 53.8 54.2 51.3 46.5 43.4 44.3 42.0 61.2 63.9 49.0 48.1 50 Adv.4 35.1 31.6 41.9 42.0 36.2 36.0 3 |
| Abortion should be legal 57.1 54.2 61.8 54.9 53.4 67.1 49.2 42.0 61.2 63.9 49.0 48.1 50 Marijuana should be legalized 40.5 39.6 41.9 40.4 38.6 47.4 35.1 31.6 41.9 42.0 36.2 36.0 36 Racial discrimination is no longer a major problem in America 19.2 19.7 18.4 21.4 17.6 16.6 18.5 18.0 18.8 16.8 11.8 13.6 9 Realistically, an individual can do little to bring about |
| Marijuana should be legalized 40.5 39.6 41.9 40.4 38.6 47.4 35.1 31.6 41.9 42.0 36.2 36.0 36 Racial discrimination is no longer a major problem in America 19.2 19.7 18.4 21.4 17.6 16.6 18.5 18.0 18.8 16.8 11.8 13.6 9 Realistically, an individual can do little to bring about 19.2 19.7 18.4 21.4 17.6 16.6 18.5 18.0 18.8 16.8 11.8 13.6 9 |
| Raciál discrimination is no longer a major problem in America 19.2 19.7 18.4 21.4 17.6 16.6 18.5 18.0 18.8 16.8 11.8 13.6 9 Realistically, an individual can do little to bring about |
| in America 19.2 19.7 18.4 21.4 17.6 16.6 18.5 18.0 18.8 16.8 11.8 13.6 9 Realistically, an individual can do little to bring about |
| Realistically, an individual can do little to bring about |
| Realistically, an individual can do little to bring about |
| |
| changes in our society 24.6 26.4 21.6 28.0 24.2 24.5 25.3 23.5 22.4 18.6 35.9 40.3 29 |
| Same-sex couples should have the right to legal |
| marital status 71.8 69.7 75.3 70.7 68.5 80.4 71.5 54.9 75.3 75.2 58.5 59.2 57 |
| Only volunteers should serve in the armed forces 63.7 62.5 65.6 62.0 63.2 68.7 61.0 58.8 64.6 69.0 57.3 56.2 58 |
| Dissent is a critical component of the political process 58.2 55.1 63.1 53.0 57.8 61.3 55.0 55.8 60.5 72.7 49.9 48.3 52 |
| Colleges have the right to ban extreme speakers from |
| Campus 38.6 39.1 37.7 38.3 40.0 36.1 39.9 44.1 37.6 38.2 41.7 42.4 40 |
| Students from disadvantaged social backgrounds |
| should be given preferential treatment in college |
| admissions 36.1 38.0 32.9 38.3 37.7 37.8 36.3 38.2 33.3 31.4 52.1 52.9 51 |
| Colleges should prohibit racist/sexist speech |
| on campus 70.3 70.0 70.8 68.9 71.3 71.9 70.5 71.2 70.2 73.1 58.7 58.2 59 |
| How would you characterize your political views? |
| Far left 2.6 2.8 2.4 2.5 3.1 4.4 2.0 2.6 2.3 3.0 3.8 3.6 4 |
| Liberal 32.5 30.1 36.4 28.9 31.5 39.9 28.8 24.6 35.6 39.2 34.3 30.7 39 |
| |
| |
| Conservative 19.8 20.8 18.2 20.5 21.3 13.5 20.2 29.8 17.8 19.5 16.8 19.9 12 |
| Far right 1.3 1.5 1.0 1.5 1.5 0.9 1.5 2.0 1.0 1.0 2.6 2.6 2 |
| The following reasons were "very important" in |
| deciding to go to college: |
| My parents wanted me to go 44.6 45.8 42.6 48.6 42.2 38.3 47.6 43.4 43.3 40.1 57.2 59.8 53 |
| To be able to get a better job 85.1 85.1 84.9 86.7 83.1 81.4 88.2 82.2 85.3 83.5 93.2 93.9 92 |
| To gain a general education and appreciation of ideas 75.9 75.3 76.7 73.8 77.3 78.3 78.2 75.8 75.4 81.6 86.8 85.7 88 |
| To make me a more cultured person 58.0 56.4 60.6 53.7 59.9 62.6 58.6 57.9 58.3 69.2 68.1 64.1 73 |
| To be able to make more money 70.6 71.3 69.6 75.1 66.4 64.2 74.3 64.4 71.0 64.6 88.2 90.5 84 |
| To learn more about things that interest me 85.9 85.4 86.7 84.3 86.8 89.0 84.6 85.8 86.2 88.7 88.4 87.5 89 |

| | All Bacc | | alaureate itutions | | | 4-year Coll | eges | | Unive | ersities | | ck College Universit | |
|---|--------------|-----------|-----------------------|--------|---------|-------------|----------|-----------|--------|----------|----------|-------------------------|---------|
| | Institutions | 4-yr Coll | Universities | Public | Private | Nonsec | Catholic | Oth Relig | Public | Private | All HBCU | Public | Private |
| DURING YOUR LAST YEAR IN HIGH SCHOOL, HOW MUCH TIME DID YOU SPEND DURING A TYPICAL WEEK DOING THE FOLLOWING ACTIVITIES? | | , | | | | | | | | | | | |
| Studying/homework None | 1.1 | 1.2 | 0.7 | 1.4 | 1.0 | 1.1 | 0.8 | 1.2 | 0.8 | 0.6 | 1.8 | 2.2 | 1.4 |
| Less than one hour | 9.3 | 10.6 | 7.2 | 12.5 | 8.2 | 8.1 | 7.4 | 8.7 | 7.9 | 4.3 | 15.1 | 17.1 | 12.3 |
| 1 to 2 hours | 20.9 | 23.1 | 17.4 | 25.7 | 19.7 | 17.5 | 21.1 | 21.1 | 19.1 | 10.9 | 31.3 | 34.2 | 27.3 |
| 3 to 5 hours | 29.0 | 29.5 | 28.1 | 30.9 | 27.7 | 26.9 | 28.4 | 28.1 | 29.9 | 21.4 | 28.0 | 27.4 | 29.0 |
| 6 to 10 hours | 20.7 | 19.3 | 23.0 | 17.5 | 21.7 | 21.5 | 22.0 | 21.8 | 22.5 | 24.5 | 12.6 | 11.2 | 14.5 |
| 11 to 15 hours | 10.0 | 8.9 | 12.0 | 7.1 | 11.2 | 12.2 | 11.0 | 10.2 | 10.5 | 17.2 | 5.5 | 4.5 | 7.0 |
| 16 to 20 hours | 5.2 | 4.3 | 6.7 | 3.0 | 6.1 | 7.4 | 5.4 | 5.2 | 5.3 | 11.5 | 2.8 | 1.7 | 4.3 |
| Over 20 hours | 3.8 | 3.1 | 5.0 | 2.0 | 4.4 | 5.3 | 3.9 | 3.8 | 3.8 | 9.6 | 2.8 | 1.7 | 4.3 |
| Socializing with friends | | | | | | | | | | | | | |
| None | 0.3 | 0.3 | 0.2 | 0.3 | 0.4 | 0.4 | 0.3 | 0.3 | 0.2 | 0.2 | 0.5 | 0.6 | 0.4 |
| Less than one hour | 1.7 | 1.9 | 1.3 | 2.1 | 1.6 | 1.3 | 1.7 | 1.9 | 1.4 | 1.1 | 3.4 | 3.9 | 2.7 |
| 1 to 2 hours | 7.3 | 7.5 | 7.1 | 7.6 | 7.3 | 6.6 | 7.4 | 8.0 | 7.3 | 6.1 | 11.1 | 10.6 | 11.8 |
| 3 to 5 hours | 21.2 | 21.1 | 21.3 | 21.1 | 21.1 | 20.5 | 20.2 | 22.2 | 21.5 | 20.8 | 22.5 | 21.5 | 23.9 |
| 6 to 10 hours | 27.2 | 26.2 | 29.0 | 25.5 | 27.1 | 27.2 | 28.1 | 26.5 | 28.5 | 30.8 | 22.4 | 22.5 | 22.3 |
| 11 to 15 hours | 18.3 | 17.9 | 18.9 | 17.5 | 18.4 | 18.9 | 18.1 | 18.0 | 18.7 | 19.9 | 13.4 | 13.5 | 13.3 |
| 16 to 20 hours | 10.7 | 10.9 | 10.5 | 11.0 | 10.7 | 11.4 | 11.1 | 9.8 | 10.5 | 10.7 | 7.7 | 7.6 | 7.7 |
| Over 20 hours | 13.3 | 14.3 | 11.6 | 15.0 | 13.4 | 13.6 | 13.2 | 13.3 | 11.9 | 10.5 | 19.1 | 19.8 | 18.0 |
| Talking with teachers outside of class | | | | | | | | | | | | | |
| None | 8.0 | 8.4 | 7.3 | 9.0 | 7.5 | 7.1 | 7.9 | 7.8 | 7.9 | 5.4 | 8.1 | 8.3 | 7.8 |
| Less than one hour | 41.1 | 40.6 | 42.0 | 42.1 | 38.6 | 36.9 | 39.7 | 39.8 | 43.4 | 36.8 | 35.1 | 37.4 | 31.9 |
| 1 to 2 hours | 32.6 | 32.0 | 33.4 | 31.1 | 33.3 | 34.4 | 32.6 | 32.5 | 32.5 | 36.7 | 29.4 | 28.4 | 30.7 |
| 3 to 5 hours | 12.9 | 13.1 | 12.5 | 12.2 | 14.1 | 15.2 | 13.7 | 13.4 | 11.9 | 15.0 | 15.8 | 15.1 | 16.7 |
| 6 to 10 hours | 3.5 | 3.7 | 3.1 | 3.6 | 4.0 | 4.0 | 3.8 | 4.0 | 2.8 | 4.1 | 7.1 | 6.9 | 7.4 |
| 11 to 15 hours | 1.2 | 1.3 | 1.0 | 1.2 | 1.4 | 1.5 | 1.2 | 1.5 | 0.9 | 1.3 | 2.2 | 1.7 | 2.9 |
| 16 to 20 hours | 0.5 | 0.5 | 0.4 | 0.5 | 0.5 | 0.5 | 0.5 | 0.5 | 0.4 | 0.4 | 1.1 | 1.1 | 1.0 |
| Over 20 hours | 0.3 | 0.4 | 0.3 | 0.3 | 0.5 | 0.4 | 0.5 | 0.6 | 0.3 | 0.3 | 1.2 | 0.9 | 1.7 |
| Exercise or sports | | | | | | | | | | | | | |
| None | 6.6 | 7.5 | 5.2 | 7.7 | 7.1 | 6.9 | 6.2 | 7.8 | 5.5 | 4.2 | 15.7 | 16.7 | 14.4 |
| Less than one hour | 10.9 | 11.4 | 10.1 | 11.5 | 11.3 | 11.2 | 9.8 | 12.1 | 10.4 | 9.1 | 14.1 | 13.5 | 14.8 |
| 1 to 2 hours | 17.0 | 17.1 | 16.8 | 17.7 | 16.4 | 16.6 | 15.8 | 16.6 | 17.1 | 15.6 | 18.8 | 18.3 | 19.4 |
| 3 to 5 hours | 19.3 | 18.8 | 20.2 | 19.1 | 18.5 | 19.0 | 18.1 | 18.2 | 19.9 | 21.3 | 17.2 | 17.2 | 17.2 |
| 6 to 10 hours | 18.1 | 17.2 | 19.7 | 17.3 | 17.1 | 17.2 | 18.1 | 16.4 | 19.4 | 20.6 | 13.0 | 13.5 | 12.3 |
| 11 to 15 hours | 13.0 | 12.5 | 13.8 | 11.7 | 13.5 | 13.8 | 14.3 | 12.8 | 13.6 | 14.5 | 7.2 | 6.3 | 8.6 |
| 16 to 20 hours | 7.4 | 7.4 | 7.5 | 7.0 | 7.9 | 7.6 | 8.6 | 7.7 | 7.4 | 7.9 | 4.5 | 4.8 | 4.2 |
| Over 20 hours | 7.6 | 8.1 | 6.8 | 8.0 | 8.3 | 7.7 | 9.1 | 8.4 | 6.8 | 6.8 | 9.5 | 9.8 | 9.0 |
| Partying | | | | | | | | | | | | | |
| None | 33.7 | 34.3 | 32.7 | 32.1 | 37.2 | 33.4 | 29.4 | 45.1 | 33.0 | 31.6 | 22.1 | 21.5 | 23.0 |
| Less than one hour | 15.7 | 15.4 | 16.3 | 15.0 | 15.9 | 16.4 | 14.8 | 15.9 | 16.4 | 16.2 | 12.4 | 11.4 | 14.0 |
| 1 to 2 hours | 17.1 | 16.6 | 17.8 | 17.2 | 15.9 | 15.8 | 18.6 | 14.4 | 17.7 | 18.2 | 18.7 | 18.1 | 19.6 |
| 3 to 5 hours | 17.8 | 17.5 | 18.4 | 18.1 | 16.7 | 18.2 | 20.0 | 13.4 | 18.1 | 19.4 | 24.3 | 24.7 | 23.8 |
| 6 to 10 hours | 9.5 | 9.5 | 9.5 | 10.3 | 8.6 | 9.8 | 10.4 | 6.5 | 9.4 | 9.8 | 10.4 | 10.8 | 9.7 |
| 11 to 15 hours | 3.5 | 3.6 | 3.2 | 4.0 | 3.2 | 3.6 | 4.0 | 2.5 | 3.3 | 3.1 | 4.8 | 5.4 | 4.0 |
| 16 to 20 hours | 1.5 | 1.6 | 1.2 | 1.8 | 1.4 | 1.6 | 1.7 | 1.2 | 1.3 | 0.9 | 3.6 | 4.2 | 2.8 |
| Over 20 hours | 1.2 | 1.4 | 0.9 | 1.6 | 1.2 | 1.3 | 1.1 | 1.1 | 0.9 | 0.9 | 3.5 | 3.8 | 3.1 |
| | | | | | | | ••• | | | 2.0 | | | |

| | All Bacc | All Bacc Institutions All Factors All Market Institutions | | | | 4-year Coll | eges | | Unive | ersities | | ck Colleg Universit | |
|---|--------------|--|--------------|--------|---------|-------------|----------|-----------|--------|----------|----------|------------------------|---------|
| | Institutions | 4-yr Coll | Universities | Public | Private | Nonsec | Catholic | Oth Relig | Public | Private | All HBCU | Public | Private |
| DURING YOUR LAST YEAR IN HIGH SCHOOL, HOW MUCH TIME DID YOU SPEND DURING A TYPICAL WEEK DOING THE FOLLOWING ACTIVITIES? | | | | | | | | | | | | | |
| Working (for pay) | | | | | | | | | | | | | |
| None | 35.4 | 33.5 | 38.5 | 31.2 | 36.5 | 39.1 | 31.8 | 36.4 | 36.6 | 45.5 | 38.9 | 36.1 | 42.8 |
| Less than one hour | 2.7 | 2.6 | 2.9 | 2.5 | 2.7 | 2.7 | 2.4 | 2.9 | 2.8 | 3.4 | 1.9 | 1.8 | 2.0 |
| 1 to 2 hours | 4.3 | 4.1 | 4.6 | 3.8 | 4.6 | 4.9 | 4.1 | 4.6 | 4.2 | 6.0 | 3.1 | 3.4 | 2.6 |
| 3 to 5 hours | 8.1 | 7.8 | 8.7 | 7.3 | 8.4 | 8.0 | 8.5 | 8.9 | 8.5 | 9.7 | 6.4 | 6.0 | 6.8 |
| 6 to 10 hours | 13.4 | 13.3 | 13.6 | 13.5 | 13.2 | 12.1 | 14.9 | 13.3 | 13.9 | 12.5 | 11.7 | 11.9 | 11.4 |
| 11 to 15 hours | 13.2 | 13.4 | 13.0 | 14.2 | 12.4 | 11.7 | 13.9 | 12.3 | 13.7 | 10.2 | 8.1 | 8.9 | 6.9 |
| 16 to 20 hours | 12.2 | 13.2 | 10.7 | 14.4 | 11.6 | 11.2 | 13.1 | 11.3 | 11.6 | 7.3 | 11.3 | 11.6 | 10.8 |
| Over 20 hours | 10.6 | 12.1 | 8.0 | 13.3 | 10.6 | 10.4 | 11.4 | 10.5 | 8.7 | 5.4 | 18.7 | 20.1 | 16.7 |
| Volunteer work | | | | | | | | | | | | | |
| None | 21.5 | 23.7 | 17.8 | 25.6 | 21.4 | 23.7 | 19.0 | 20.4 | 19.0 | 13.3 | 22.6 | 26.1 | 17.7 |
| Less than one hour | 20.9 | 20.8 | 21.2 | 21.5 | 19.8 | 20.0 | 20.2 | 19.3 | 21.8 | 18.8 | 13.9 | 14.4 | 13.2 |
| 1 to 2 hours | 26.9 | 25.6 | 29.2 | 24.4 | 27.1 | 26.1 | 27.3 | 28.0 | 28.6 | 31.2 | 23.4 | 22.7 | 24.3 |
| 3 to 5 hours | 17.3 | 16.3 | 18.9 | 15.7 | 17.1 | 16.0 | 18.5 | 17.3 | 18.0 | 22.3 | 17.8 | 16.9 | 19.0 |
| 6 to 10 hours | 7.0 | 6.9 | 7.3 | 6.5 | 7.5 | 7.4 | 7.5 | 7.5 | 7.0 | 8.4 | 9.8 | 9.0 | 10.9 |
| 11 to 15 hours | 2.7 | 2.7 | 2.6 | 2.5 | 3.0 | 2.7 | 3.1 | 3.1 | 2.5 | 3.0 | 4.5 | 3.9 | 5.2 |
| 16 to 20 hours | 1.4 | 1.5 | 1.2 | 1.4 | 1.5 | 1.6 | 1.6 | 1.4 | 1.2 | 1.2 | 2.8 | 2.3 | 3.5 |
| Over 20 hours | 2.3 | 2.5 | 1.9 | 2.4 | 2.7 | 2.5 | 2.9 | 2.9 | 1.9 | 1.8 | 5.2 | 4.5 | 6.2 |
| Student clubs/groups | | | | | | | | | | | | | |
| None | 21.5 | 24.6 | 16.4 | 27.4 | 21.1 | 22.1 | 19.8 | 20.8 | 18.1 | 9.9 | 22.7 | 25.3 | 19.0 |
| Less than one hour | 13.9 | 13.8 | 14.2 | 14.3 | 13.0 | 12.4 | 13.6 | 13.4 | 15.2 | 10.7 | 9.9 | 10.0 | 9.8 |
| 1 to 2 hours | 26.8 | 25.7 | 28.5 | 24.7 | 27.0 | 26.7 | 27.8 | 26.8 | 28.6 | 28.1 | 23.2 | 23.6 | 22.7 |
| 3 to 5 hours | 20.0 | 18.8 | 22.0 | 17.3 | 20.6 | 20.8 | 21.3 | 20.1 | 20.7 | 26.9 | 21.0 | 20.1 | 22.3 |
| 6 to 10 hours | 9.3 | 8.7 | 10.1 | 8.2 | 9.5 | 9.3 | 9.5 | 9.6 | 9.3 | 13.1 | 11.1 | 9.9 | 12.7 |
| 11 to 15 hours | 4.0 | 3.9 | 4.3 | 3.5 | 4.3 | 4.1 | 4.0 | 4.8 | 3.9 | 5.8 | 4.8 | 4.2 | 5.6 |
| 16 to 20 hours | 2.0 | 1.9 | 2.0 | 1.9 | 2.0 | 2.1 | 1.8 | 1.9 | 1.9 | 2.7 | 2.6 | 2.4 | 2.9 |
| Over 20 hours | 2.5 | 2.6 | 2.4 | 2.7 | 2.5 | 2.4 | 2.3 | 2.6 | 2.3 | 2.9 | 4.7 | 4.6 | 5.0 |
| Watching TV | | | | | | | | | | | | | |
| None | 7.1 | 6.9 | 7.4 | 6.1 | 8.0 | 9.1 | 6.1 | 7.8 | 7.1 | 8.4 | 5.9 | 5.4 | 6.7 |
| Less than one hour | 16.8 | 16.9 | 16.7 | 17.3 | 16.3 | 16.1 | 16.7 | 16.3 | 17.0 | 15.8 | 16.0 | 15.7 | 16.4 |
| 1 to 2 hours | 26.2 | 26.0 | 26.6 | 26.4 | 25.5 | 25.8 | 25.9 | 25.0 | 27.2 | 24.7 | 20.6 | 20.7 | 20.4 |
| 3 to 5 hours | 27.4 | 26.9 | 28.1 | 26.9 | 26.8 | 26.6 | 27.3 | 26.8 | 27.9 | 29.2 | 21.9 | 21.6 | 22.4 |
| 6 to 10 hours | 13.8 | 13.9 | 13.6 | 13.7 | 14.1 | 13.6 | 14.8 | 14.3 | 13.3 | 14.4 | 15.0 | 15.2 | 14.6 |
| 11 to 15 hours | 4.7 | 4.9 | 4.2 | 5.0 | 4.9 | 4.7 | 4.9 | 5.1 | 4.2 | 4.3 | 8.0 | 8.0 | 7.9 |
| 16 to 20 hours | 1.9 | 2.1 | 1.5 | 2.1 | 2.1 | 2.1 | 1.9 | 2.2 | 1.5 | 1.5 | 4.4 | 4.8 | 3.9 |
| Over 20 hours | 2.2 | 2.5 | 1.8 | 2.6 | 2.4 | 2.1 | 2.4 | 2.5 | 1.9 | 1.7 | 8.2 | 8.6 | 7.7 |

| | All Bacc | | alaureate itutions | | | 4-year Coll | eges | | Unive | ersities | | ck College Universit | |
|---|--------------|-----------|-----------------------|--------|---------|-------------|----------|-------------|--------|----------|----------|-------------------------|---------|
| | Institutions | 4-yr Coll | Universities | Public | Private | Nonsec | Catholic | Oth Relig | Public | Private | All HBCU | Public | Private |
| DURING YOUR LAST YEAR IN HIGH SCHOOL, HOW MUCH TIME DID YOU SPEND DURING A TYPICAL WEEK DOING THE FOLLOWING ACTIVITIES? | | | | | | | | | | | | | |
| Household/childcare duties | | | | | | | | | | | | | |
| None | 14.0 | 13.8 | 14.2 | 13.1 | 14.6 | 17.3 | 12.8 | 12.9 | 13.7 | 16.2 | 15.0 | 15.5 | 14.4 |
| Less than one hour | 20.2 | 18.6 | 22.7 | 18.3 | 19.1 | 20.1 | 18.2 | 18.6 | 22.6 | 23.2 | 14.0 | 13.2 | 15.1 |
| 1 to 2 hours | 31.8 | 31.1 | 33.0 | 31.2 | 30.9 | 30.5 | 31.4 | 31.0 | 33.1 | 32.5 | 25.9 | 26.3 | 25.5 |
| 3 to 5 hours | 20.6 | 21.3 | 19.5 | 21.5 | 21.1 | 19.6 | 22.1 | 22.0 | 19.6 | 18.9 | 19.7 | 18.9 | 20.8 |
| 6 to 10 hours | 7.6 | 8.3 | 6.3 | 8.7 | 7.8 | 6.8 | 8.4 | 8.5 | 6.5 | 5.7 | 10.5 | 10.9 | 9.9 |
| 11 to 15 hours | 2.8 | 3.2 | 2.2 | 3.3 | 2.9 | 2.8 | 3.2 | 3.0 | 2.2 | 1.9 | 4.8 | 4.7 | 5.0 |
| 16 to 20 hours | 1.2 | 1.5 | 0.8 | 1.4 | 1.5 | 1.3 | 1.5 | 1.7 | 0.9 | 0.7 | 2.6 | 2.5 | 2.7 |
| Over 20 hours | 1.8 | 2.2 | 1.2 | 2.4 | 2.0 | 1.6 | 2.3 | 2.2 | 1.3 | 8.0 | 7.4 | 8.0 | 6.5 |
| Reading for pleasure | | | | | | | | | | | | | |
| None | 18.2 | 19.1 | 16.7 | 20.5 | 17.4 | 16.6 | 19.4 | 17.2 | 17.3 | 14.3 | 20.4 | 22.8 | 17.0 |
| Less than one hour | 22.5 | 21.5 | 24.2 | 21.6 | 21.3 | 21.0 | 23.1 | 20.6 | 24.5 | 23.1 | 20.2 | 20.4 | 19.9 |
| 1 to 2 hours | 25.4 | 24.6 | 26.7 | 24.1 | 25.2 | 25.5 | 25.4 | 24.7 | 26.3 | 28.2 | 24.9 | 23.4 | 27.1 |
| 3 to 5 hours | 18.7 | 18.5 | 19.0 | 17.9 | 19.2 | 19.8 | 17.5 | 19.5 | 18.6 | 20.6 | 16.2 | 15.5 | 17.1 |
| 6 to 10 hours | 8.6 | 8.9 | 8.2 | 8.6 | 9.3 | 9.6 | 8.1 | 9.7 | 8.0 | 8.7 | 8.1 | 7.7 | 8.6 |
| 11 to 15 hours | 3.5 | 3.9 | 2.8 | 4.0 | 3.9 | 3.8 | 3.4 | 4.2 | 2.8 | 2.9 | 4.5 | 4.5 | 4.7 |
| 16 to 20 hours | 1.5 | 1.7 | 1.1 | 1.6 | 1.8 | 1.8 | 1.5 | 1.9 | 1.1 | 1.0 | 1.8 | 1.6 | 2.1 |
| Over 20 hours | 1.7 | 1.9 | 1.3 | 1.8 | 2.0 | 2.0 | 1.6 | 2.2 | 1.3 | 1.3 | 3.9 | 4.1 | 3.6 |
| Playing video/computer games | | | | | | | | | | | | | |
| None | 60.4 | 58.8 | 62.9 | 59.0 | 58.5 | 58.3 | 60.3 | 57.8 | 62.3 | 65.3 | 54.6 | 53.3 | 56.4 |
| Less than one hour | 20.6 | 20.9 | 20.1 | 21.1 | 20.7 | 19.6 | 21.0 | 21.6 | 20.4 | 18.9 | 19.1 | 18.4 | 20.1 |
| 1 to 2 hours | 10.2 | 10.6 | 9.3 | 10.8 | 10.5 | 10.3 | 9.9 | 11.0 | 9.5 | 8.7 | 12.9 | 14.1 | 11.3 |
| 3 to 5 hours | 5.2 | 5.5 | 4.6 | 5.2 | 5.8 | 6.8 | 5.1 | 5.3 | 4.7 | 4.3 | 6.7 | 6.9 | 6.4 |
| 6 to 10 hours | 2.0 | 2.3 | 1.6 | 2.2 | 2.4 | 2.6 | 2.1 | 2.2 | 1.6 | 1.6 | 3.5 | 4.2 | 2.5 |
| 11 to 15 hours | 0.8 | 0.9 | 0.7 | 0.8 | 1.0 | 1.2 | 0.8 | 1.0 | 0.7 | 0.6 | 1.4 | 1.2 | 1.7 |
| 16 to 20 hours | 0.4 | 0.5 | 0.4 | 0.4 | 0.5 | 0.6 | 0.3 | 0.6 | 0.4 | 0.2 | 0.7 | 0.8 | 0.5 |
| Over 20 hours | 0.4 | 0.5 | 0.4 | 0.5 | 0.5 | 0.6 | 0.4 | 0.5 | 0.4 | 0.3 | 1.1 | 1.1 | 1.1 |
| Online social networks (MySpace, Facebook, etc.) | | 0.0 | | 0.5 | | 0.0 | | | | | | | |
| None | 6.4 | 6.7 | 5.9 | 7.3 | 6.0 | 5.3 | 6.5 | 6.3 | 6.2 | 4.7 | 7.9 | 8.7 | 6.8 |
| Less than one hour | 16.5 | 16.1 | 17.1 | 17.5 | 14.4 | 14.5 | 15.2 | 13.8 | 17.8 | 14.5 | 15.0 | 15.6 | 14.0 |
| 1 to 2 hours | 27.1 | 26.2 | 28.7 | 26.5 | 25.9 | 26.2 | 26.1 | 25.4 | 28.9 | 27.9 | 22.1 | 21.7 | 22.5 |
| 3 to 5 hours | 26.6 | 25.9 | 27.6 | 25.0 | 27.1 | 27.3 | 26.8 | 27.0 | 27.0 | 29.7 | 20.4 | 20.1 | 20.9 |
| 6 to 10 hours | 12.8 | 13.1 | 12.2 | 12.4 | 14.0 | 14.1 | 13.0 | 14.5 | 11.8 | 13.7 | 13.5 | 12.5 | 14.8 |
| 11 to 15 hours | 5.1 | 5.5 | 4.5 | 5.0 | 6.0 | 5.8 | 5.9 | 6.2 | 4.3 | 4.9 | 7.0 | 6.8 | 7.3 |
| 16 to 20 hours | 2.4 | 2.7 | 1.9 | 2.6 | 2.8 | 2.9 | 2.5 | 2.9 | 1.9 | 2.2 | 3.7 | 3.9 | 3.5 |
| Over 20 hours | 3.1 | 3.7 | 2.2 | 3.6 | 3.9 | 3.8 | 3.9 | 3.9 | 2.1 | 2.4 | 10.5 | 10.7 | 10.2 |
| The following reasons were "very important" in | 311 | | | 5.0 | | | | | | | | | |
| deciding to go to this particular college: | | | | | | | | | | | | | |
| My parents wanted me to come here | 20.0 | 21.0 | 18.4 | 21.9 | 19.8 | 16.6 | 23.0 | 21.3 | 18.4 | 18.1 | 27.8 | 28.8 | 26.2 |
| My relatives wanted me to come here | 7.0 | 7.7 | 5.9 | 8.2 | 7.2 | 5.6 | 8.3 | 8.1 | 5.9 | 5.7 | 17.2 | 19.5 | 13.9 |
| My teacher advised me | 7.9 | 8.8 | 6.3 | 9.1 | 8.4 | 9.2 | 8.7 | 7.5 | 6.4 | 6.2 | 12.2 | 13.0 | 10.9 |
| This college has a very good academic reputation | 67.1 | 64.4 | 71.6 | 59.5 | 70.7 | 71.4 | 74.9 | 7.3 67.7 | 68.9 | 81.7 | 62.8 | 52.6 | 77.2 |
| This college has a good reputation for its social | 07.1 | 04.4 | 71.0 | 33.3 | 70.7 | /1.~ | 74.3 | 07.7 | 00.9 | 01.7 | 02.0 | 32.0 | 11.2 |
| activities | 40.8 | 38.7 | 44.3 | 37.7 | 40.0 | 37.1 | 42.1 | 41.9 | 45.3 | 40.5 | 46.2 | 44.3 | 48.8 |
| I was offered financial assistance | 48.5 | 52.5 | 41.8 | 42.8 | 64.8 | 58.5 | 68.6 | 69.0 | 39.2 | 51.5 | 56.2 | 58.8 | 52.6 |
| 1 Tras officied infancial assistance | 70.5 | 32.3 | 71.0 | 72.0 | U-T.U | , ,,,, | 00.0 | 03.0 | 33.2 | 21.2 | 30.2 | | 32.0 |

| | All Bacc | | alaureate iitutions | | | 4-year Coll | eges | | Unive | ersities | | ck College Universiti | |
|--|--------------|--------------|------------------------|--------------|--------------|-------------|--------------|--------------|--------------|--------------|--------------|--------------------------|--------------|
| | Institutions | 4-yr Coll | Universities | Public | Private | Nonsec | Catholic | Oth Relig | Public | Private | All HBCU | Public | Private |
| The following reasons were "very important" in deciding to go to this particular college: | | | | | | | | | | | | | |
| The cost of attending this college | 45.1 | 47.2 | 41.5 | 56.1 | 35.7 | 33.4 | 41.0 | 35.2 | 44.7 | 29.7 | 50.1 | 59.3 | 36.8 |
| High school counselor advised me | 10.7 | 11.8 | 9.0 | 12.7 | 10.6 | 10.5 | 13.5 | 9.2 | 8.8 | 9.9 | 16.5 | 17.5 | 15.1 |
| Private college counselor advised me | 3.6 | 4.1 | 2.7 | 3.0 | 5.5 | 5.1 | 5.8 | 5.8 | 2.3 | 4.2 | 6.6 | 6.0 | 7.5 |
| I wanted to live near home | 23.3 | 26.9 | 17.3 | 30.4 | 22.5 | 18.6 | 29.6 | 22.6 | 18.6 | 12.5 | 23.0 | 26.0 | 18.8 |
| Not offered aid by first choice | 9.8 | 9.9 | 9.7 | 10.1 | 9.6 | 8.6 | 12.1 | 9.3 | 10.1 | 8.1 | 15.2 | 16.3 | 13.6 |
| Could not afford first choice | 13.8 | 14.1 | 13.3 | 16.9 | 10.6 | 9.8 | 12.8 | 10.1 | 14.7 | 8.3 | 18.6 | 21.9 | 13.8 |
| This college's graduates gain admission to top | 20.1 | 24.1 | 11.0 | 20.2 | 40.4 | 41.2 | 45.4 | 20.0 | 41.0 | F4.C | 45.0 | 242 | 62.0 |
| graduate/professional schools | 38.1 59.1 | 34.1 56.7 | 44.6 63.2 | 29.2 51.9 | 40.4 62.8 | 63.6 | 45.4 69.9 | 36.9 58.1 | 41.9 60.9 | 54.6 71.2 | 45.8 62.9 | 34.3 55.7 | 62.0 73.1 |
| This college's graduates get good jobs I was attracted by the religious affiliation/orientation | 59.1 | 56.7 | 03.2 | 51.9 | 02.8 | 05.0 | 69.9 | 58.1 | 60.9 | /1.2 | 62.9 | 55./ | /3.1 |
| | 0.0 | 110 | г.с | 4.0 | 10.0 | гэ | 10.0 | 22.1 | 2.0 | 15.2 | 171 | 12.0 | 21.6 |
| of the college | 9.0 | 11.0 | 5.6 | 4.8 | 19.0 | 5.3 | 19.9 | 32.1 | 3.0 | 15.2 | 17.1 | 13.9 | 21.6 |
| I wanted to go to a school about the size of this college | 45.8 | 50.6 | 38.0 | 43.8 | 59.1 | 56.2 | 58.3 | 62.5 | 34.9 | 49.0 | 44.2 | 41.9 | 47.4 |
| College | 18.3 | 13.8 | 38.0 25.6 | 10.7 | 17.8 | 20.9 | 58.5 18.1 | 62.5 14.5 | 23.4 | 49.0 33.5 | 22.4 | 13.5 | 35.0 |
| Rankings in national magazines Information from a website | 22.3 | 22.3 | 22.4 | 20.5 | 24.5 | 28.5 | 22.3 | 21.8 | 20.9 | 33.5 27.6 | 32.3 | 29.2 | 36.7 |
| I was admitted through an Early Action or Early | 22.5 | 22.3 | 22.4 | 20.5 | 24.5 | 20.5 | 22.3 | 21.0 | 20.9 | 27.0 | 32.3 | 29.2 | 30.7 |
| Decision program | 14.3 | 13.8 | 15.1 | 11.1 | 17.3 | 19.3 | 17.7 | 15.2 | 12.3 | 25.1 | 13.3 | 10.6 | 17.2 |
| The athletic department recruited me | 6.2 | 7.8 | 3.6 | 5.6 | 10.6 | 9.4 | 10.5 | 11.9 | 3.2 | 4.9 | 7.6 | 9.2 | 5.3 |
| A visit to the campus | 46.6 | 47.7 | 44.8 | 42.2 | 54.6 | 56.6 | 51.0 | 54.6 | 42.5 | 53.3 | 44.2 | 44.0 | 44.4 |
| A visit to the campus Ability to take online courses | 2.6 | 3.0 | 2.0 | 3.6 | 2.2 | 1.6 | 2.5 | 2.6 | 2.3 | 1.3 | 6.4 | 7.6 | 44.4 |
| , | 2.0 | 3.0 | 2.0 | 3.0 | ۷.۷ | 1.0 | 2.3 | 2.0 | 2.3 | 1.3 | 0.4 | 7.0 | 4.0 |
| Your probable field of study: | | | | | | | | | | | | | |
| Arts and Humanities | | | | | | | | | | | | | |
| Art, fine and applied | 4.1 | 5.1 | 2.3 | 3.2 | 7.7 | 15.6 | 2.0 | 2.8 | 2.5 | 1.6 | 0.7 | 0.8 | 0.5 |
| English (language and literature) | 2.5 | 2.5 | 2.4 | 2.2 | 2.8 | 3.1 | 2.3 | 2.8 | 2.3 | 2.9 | 1.5 | 0.9 | 2.5 |
| History | 1.1 | 1.2 | 1.0 | 1.0 | 1.3 | 1.4 | 1.0 | 1.5 | 0.8 | 1.5 | 0.3 | 0.2 | 0.5 |
| Journalism | 1.9 | 1.7 | 2.3 | 1.9 | 1.5 | 1.5 | 1.6 | 1.6 | 2.2 | 2.5 | 2.3 | 2.5 | 1.9 |
| Language and Literature (except English) | 0.9 | 0.8 | 1.1 | 0.7 | 0.9 | 1.0 | 0.5 | 1.1 | 1.0 | 1.3 | 0.2 | 0.2 | 0.2 |
| Music | 1.2 | 1.3 | 1.0 | 1.2 | 1.4 | 0.8 | 0.5 | 2.6 | 0.9 | 1.0 | 0.9 | 0.8 | 1.1 |
| Philosophy | 0.2 | 0.1 | 0.2 | 0.1 | 0.2 | 0.3 | 0.2 | 0.2 | 0.2 | 0.2 | 0.2 | 0.1 | 0.2 |
| Speech | 0.1 | 0.1 | 0.1 | 0.2 | 0.1 | 0.0 | 0.2 | 0.1 | 0.2 | 0.1 | 0.2 | 0.3 | 0.1 |
| Theater or Drama | 1.3 | 1.5 | 0.9 | 1.6 | 1.5 | 1.9 | 0.4 | 1.8 | 0.8 | 1.2 | 0.8 | 0.5 | 1.2 |
| Theology or Religion | 0.2 1.6 | 0.2 | 0.1 | 0.0 | 0.4 1.9 | 0.1 3.2 | 0.3 0.8 | 0.9 1.2 | 0.0 | 0.2 | 0.0 0.8 | 0.0 | 0.0 |
| Other Arts and Humanities | 1.0 | 1.7 | 1.4 | 1.5 | 1.9 | 3.2 | 0.8 | 1.2 | 1.4 | 1.4 | 0.8 | 0.8 | 0.7 |
| Biological Science | | | | | | | | | | | | | |
| Biology (general) | 6.3 | 5.3 | 7.8 | 4.8 | 6.0 | 5.1 | 8.0 | 5.8 | 7.6 | 8.5 | 12.6 | 9.7 | 16.9 |
| Biochemistry or Biophysics | 1.3 | 0.8 | 2.2 | 0.6 | 1.1 | 1.2 | 1.0 | 1.0 | 2.3 | 2.1 | 1.1 | 0.5 | 1.9 |
| Botany | 0.0 | 0.0 | 0.1 | 0.0 | 0.0 | 0.0 | 0.0 | 0.0 | 0.1 | 0.0 | 0.0 | 0.0 | 0.1 |
| Environmental Science | 0.8 | 0.7 | 0.9 | 0.5 | 1.0 | 1.5 | 0.3 | 0.9 | 0.9 | 0.8 | 0.3 | 0.4 | 0.2 |
| Marine (Life) Science | 0.5 | 0.6 | 0.4 | 0.7 | 0.5 | 0.5 | 0.2 | 0.6 | 0.4 | 0.3 | 0.1 | 0.0 | 0.1 |
| Microbiology or Bacteriology | 0.3 | 0.2 | 0.5 | 0.2 | 0.1 | 0.2 | 0.1 | 0.1 | 0.5 | 0.2 | 0.1 | 0.1 | 0.2 |
| Zoology | 0.5 | 0.5 | 0.6 | 0.4 | 0.5 | 0.7 | 0.2 | 0.4 | 0.8 | 0.2 | 0.0 | 0.0 | 0.1 |
| Other Biological Science | 0.9 | 0.6 | 1.4 | 0.5 | 0.7 | 1.0 | 0.8 | 0.4 | 1.4 | 1.3 | 0.4 | 0.3 | 0.5 |

| | All Bacc | | alaureate titutions | | | 4-year Coll | eges | | Unive | ersities | | ck College Universit | |
|--|--------------|------------|------------------------|------------|------------|-------------|------------|------------|------------|------------|------------|-------------------------|------------|
| | Institutions | 4-yr Coll | Universities | Public | Private | Nonsec | Catholic | Oth Relig | Public | Private | All HBCU | Public | Private |
| Your probable field of study (continued): | | | | | | | | | | | | | |
| Business | | | | | | | | | | | | | |
| Accounting | 1.8 | 1.8 | 1.8 | 1.9 | 1.7 | 1.2 | 2.2 | 2.0 | 1.9 | 1.4 | 2.5 | 3.0 | 1.7 |
| Business Administration (general) | 2.0 | 1.9 | 2.1 | 2.0 | 1.8 | 1.8 | 1.5 | 1.9 | 2.1 | 1.8 | 2.5 | 3.2 | 1.5 |
| Finance | 0.6 | 0.5 | 1.0 | 0.5 | 0.5 | 0.5 | 0.6 | 0.4 | 0.8 | 1.7 | 0.4 | 0.3 | 0.5 |
| International Business | 1.1 | 1.0 | 1.4 | 0.8 | 1.2 | 1.4 | 1.4 | 0.9 | 1.1 | 2.3 | 0.4 | 0.2 | 0.6 |
| Marketing | 2.2 2.0 | 2.0 | 2.5 1.9 | 2.1 2.2 | 1.9 1.9 | 1.8 1.9 | 3.2 2.0 | 1.3 | 2.5 2.0 | 2.5 | 1.4 | 1.5 2.9 | 1.3 |
| Management Secretarial Studies | 0.0 | 2.1 0.0 | 0.0 | 0.0 | 0.0 | 0.0 | 0.0 | 1.9 0.0 | 0.0 | 1.6 0.0 | 2.7 0.0 | 0.0 | 2.4 0.0 |
| Other Business | 0.6 | 0.0 | 0.0 | 0.0 | 0.0 | 0.0 | 0.0 | 0.6 | 0.0 | 0.0 | 0.0 | 0.0 | 0.0 |
| | 0.6 | 0.5 | 0.6 | 0.4 | 0.7 | 0.9 | 0.4 | 0.6 | 0.7 | 0.9 | 0.4 | 0.4 | 0.4 |
| Education | 0.1 | 0.1 | 0.1 | 0.1 | 0.0 | 0.0 | 0.0 | 0.1 | 0.1 | 0.1 | 0.3 | 0.1 | 0.2 |
| Business Education Elementary Education | 0.1 6.1 | 0.1 8.2 | 0.1 2.8 | 0.1 9.5 | 0.0 6.5 | 0.0 3.8 | 0.0 6.5 | 0.1 9.1 | 0.1 3.0 | 0.1 1.8 | 0.2 6.3 | 0.1 8.3 | 0.3 3.4 |
| Music or Art Education | 0.8 | 1.0 | 0.4 | 1.0 | 0.9 | 0.7 | 0.3 | 1.6 | 0.4 | 0.2 | 0.4 | 0.5 | 0.3 |
| Physical Education or Recreation | 0.8 | 0.6 | 0.4 | 0.7 | 0.4 | 0.7 | 0.3 | 0.6 | 0.4 | 0.2 | 0.4 | 0.5 | 0.3 |
| Secondary Education | 2.3 | 2.9 | 1.4 | 3.2 | 2.5 | 1.5 | 2.8 | 3.3 | 1.5 | 1.0 | 2.3 | 3.4 | 0.4 |
| Special Education | 0.8 | 1.1 | 0.5 | 1.3 | 0.8 | 0.4 | 1.3 | 0.9 | 0.5 | 0.4 | 0.6 | 0.7 | 0.3 |
| Other Education | 0.4 | 0.5 | 0.3 | 0.7 | 0.3 | 0.3 | 0.3 | 0.4 | 0.3 | 0.2 | 0.5 | 0.5 | 0.3 |
| Engineering | | | | | | | | | | | | | |
| Aeronautical or Astronautical Engineering | 0.2 | 0.2 | 0.3 | 0.3 | 0.0 | 0.0 | 0.1 | 0.0 | 0.3 | 0.2 | 0.1 | 0.1 | 0.2 |
| Civil Engineering | 0.5 | 0.2 | 0.9 | 0.3 | 0.2 | 0.2 | 0.3 | 0.2 | 0.9 | 0.8 | 0.1 | 0.2 | 0.3 |
| Chemical Engineering | 0.6 | 0.2 | 1.2 | 0.2 | 0.2 | 0.2 | 0.2 | 0.1 | 1.2 | 1.3 | 0.2 | 0.2 | 0.3 |
| Computer Engineering | 0.2 | 0.2 | 0.3 | 0.2 | 0.1 | 0.1 | 0.1 | 0.1 | 0.4 | 0.3 | 0.6 | 0.8 | 0.4 |
| Electrical or Electronic Engineering | 0.2 | 0.1 | 0.4 | 0.1 | 0.1 | 0.1 | 0.1 | 0.1 | 0.4 | 0.3 | 0.3 | 0.5 | 0.1 |
| Industrial Engineering | 0.1 | 0.0 | 0.2 | 0.0 | 0.0 | 0.1 | 0.0 | 0.0 | 0.3 | 0.1 | 0.1 | 0.1 | 0.0 |
| Mechanical Engineering | 0.5 | 0.3 | 0.8 | 0.4 | 0.2 | 0.3 | 0.2 | 0.1 | 0.8 | 0.9 | 0.5 | 0.6 | 0.4 |
| Other Engineering | 1.0 | 0.4 | 2.1 | 0.5 | 0.3 | 0.4 | 0.3 | 0.2 | 1.9 | 2.7 | 0.4 | 0.3 | 0.6 |
| Physical Science | | | | | | | | | | | | | |
| Åstronomy | 0.1 | 0.0 | 0.1 | 0.1 | 0.0 | 0.0 | 0.0 | 0.0 | 0.1 | 0.1 | 0.0 | 0.0 | 0.0 |
| Atmospheric Science (incl. Meteorology) | 0.1 | 0.1 | 0.1 | 0.1 | 0.0 | 0.0 | 0.0 | 0.1 | 0.2 | 0.0 | 0.0 | 0.0 | 0.0 |
| Chemistry | 1.2 | 1.2 | 1.3 | 1.2 | 1.2 | 1.1 | 1.4 | 1.2 | 1.2 | 1.6 | 2.6 | 1.4 | 4.3 |
| Earth Science | 0.1 | 0.1 | 0.1 | 0.1 | 0.1 | 0.2 | 0.0 | 0.1 | 0.1 | 0.1 | 0.0 | 0.1 | 0.0 |
| Marine Science (incl. Oceanography) | 0.2 | 0.2 | 0.1 | 0.3 | 0.2 | 0.3 | 0.0 | 0.1 | 0.1 | 0.1 | 0.0 | 0.0 | 0.0 |
| Mathematics | 0.8 | 0.7 | 0.9 | 0.7 | 0.7 | 0.7 | 0.6 | 0.7 | 0.8 | 1.1 | 0.3 | 0.1 | 0.5 |
| Physics | 0.2 | 0.2 | 0.3 | 0.1 | 0.2 | 0.3 | 0.1 | 0.3 | 0.2 | 0.5 | 0.2 | 0.2 | 0.2 |
| Other Physical Science | 0.2 | 0.2 | 0.3 | 0.2 | 0.2 | 0.2 | 0.2 | 0.2 | 0.3 | 0.2 | 0.1 | 0.1 | 0.1 |
| Professional | 0.5 | 0.3 | 0.0 | 0.2 | 0.3 | 0.6 | 0.2 | 0.4 | 0.0 | 0.7 | 0.3 | 0.3 | 0.2 |
| Architecture or Urban Planning | 0.5 | 0.3 | 0.9 | 0.2 | 0.3 | 0.6 | 0.2 | 0.1 | 0.9 | 0.7 | 0.2 | 0.3 | 0.2 |
| Family & Consumer Sciences | 0.3 | 0.2 | 0.4 | 0.3 | 0.1 | 0.0 | 0.1 | 0.2 | 0.4 | 0.4 | 0.2 | 0.4 | 0.0 |
| Health Technology (medical, dental, laboratory) Library or Archival Science | 0.6 0.1 | 0.6 0.1 | 0.6 0.1 | 0.7 0.1 | 0.5 0.1 | 0.4 | 0.8 0.2 | 0.5 0.1 | 0.7 0.1 | 0.5 0.0 | 0.3 0.2 | 0.2 | 0.5 0.2 |
| Medicine, Dentistry, Veterinary Medicine | 4.6 | 3.7 | 6.0 | 3.0 | 4.6 | 3.9 | 5.2 | 5.1 | 5.7 | 7.3 | 3.8 | 1.8 | 6.6 |
| Nursing | 7.8 | 9.2 | 5.6 | 10.3 | 7.7 | 4.5 | 15.3 | 6.8 | 6.1 | 7.5 3.7 | 10.2 | 13.2 | 5.9 |
| Pharmacy | 1.4 | 1.4 | 1.5 | 1.0 | 1.9 | 1.7 | 2.4 | 1.9 | 1.3 | 2.0 | 2.8 | 0.8 | 5.8 |
| Therapy (occupational, physical, speech) | 2.8 | 2.7 | 2.8 | 2.7 | 2.7 | 1.7 | 4.0 | 3.1 | 3.3 | 1.2 | 2.2 | 3.1 | 0.8 |
| Other Professional | 0.9 | 0.9 | 0.9 | 1.0 | 0.8 | 0.6 | 1.4 | 0.8 | 0.8 | 1.1 | 0.7 | 0.7 | 0.7 |
| Other (Totessional | 0.5 | 0.9 | 0.3 | 1.0 | 0.0 | 0.0 | 1.7 | 0.0 | 0.0 | 1.1 | 0.7 | 0.7 | 0.7 |

| | All Bacc | | alaureate titutions | | | 4-year Coll | leges | | Unive | ersities | | ck College Universit | |
|---|--------------|-----------|------------------------|--------|---------|-------------|----------|-----------|--------|----------|----------|-------------------------|--------------|
| | Institutions | 4-yr Coll | Universities | Public | Private | Nonsec | Catholic | Oth Relig | Public | Private | All HBCU | Public | Private |
| Your probable field of study (continued): | | | | | | | | | | | | | |
| Social Science | | | | | | | | | | | | | |
| Anthropology | 0.6 | 0.5 | 0.8 | 0.4 | 0.6 | 0.9 | 0.1 | 0.6 | 0.8 | 1.0 | 0.0 | 0.0 | 0.1 |
| Economics | 0.4 | 0.3 | 0.8 | 0.4 | 0.4 | 0.5 | 0.1 | 0.0 | 0.8 | 1.5 | 0.0 | 0.0 | 0.1 |
| | | | 0.7 | 0.1 | | 0.7 | 0.2 | 0.2 | 0.4 | 0.1 | 0.2 | 1 | |
| Ethnic Studies | 0.1 | 0.1 | | | 0.1 | | | | | | | 0.0 | 0.0 |
| Geography | 0.0 | 0.0 | 0.1 | 0.0 | 0.0 | 0.1 | 0.0 | 0.0 | 0.1 | 0.1 | 0.1 | 0.1 | 0.0 |
| Political Science (gov't., international relations) | 3.0 | 2.4 | 4.0 | 1.8 | 3.2 | 3.7 | 2.5 | 3.2 | 3.1 | 7.5 | 3.0 | 2.1 | 4.3 |
| Psychology | 7.3 | 7.7 | 6.6 | 8.0 | 7.3 | 6.8 | 7.6 | 7.6 | 6.8 | 6.0 | 10.0 | 9.7 | 10.5 |
| Public Policy | 0.1 | 0.1 | 0.2 | 0.1 | 0.1 | 0.1 | 0.0 | 0.1 | 0.1 | 0.6 | 0.0 | 0.0 | 0.1 |
| Social Work | 1.1 | 1.3 | 0.6 | 1.4 | 1.2 | 0.8 | 0.9 | 1.7 | 0.7 | 0.4 | 3.7 | 4.4 | 2.8 |
| Sociology | 0.9 | 0.9 | 0.9 | 1.1 | 0.7 | 0.8 | 8.0 | 0.6 | 0.9 | 0.6 | 1.2 | 1.0 | 1.4 |
| Women's Studies | 0.0 | 0.0 | 0.1 | 0.0 | 0.0 | 0.1 | 0.0 | 0.0 | 0.1 | 0.1 | 0.1 | 0.1 | 0.0 |
| Other Social Science | 0.4 | 0.4 | 0.5 | 0.4 | 0.4 | 0.3 | 0.3 | 0.5 | 0.5 | 0.4 | 0.4 | 0.4 | 0.2 |
| Technical | | | | | | | | | | | | | |
| Building Trades | 0.0 | 0.0 | 0.0 | 0.0 | 0.0 | 0.0 | 0.0 | 0.0 | 0.0 | 0.0 | 0.0 | 0.0 | 0.0 |
| Data Processing or Computer Programming | 0.1 | 0.2 | 0.1 | 0.1 | 0.2 | 0.1 | 0.0 | 0.2 | 0.1 | 0.1 | 0.3 | 0.3 | 0.2 |
| Drafting or Design | 0.2 | 0.3 | 0.2 | 0.2 | 0.4 | 0.8 | 0.1 | 0.2 | 0.2 | 0.1 | 0.1 | 0.2 | 0.0 |
| Electronics | 0.0 | 0.0 | 0.0 | 0.0 | 0.0 | 0.0 | 0.0 | 0.0 | 0.0 | 0.0 | 0.0 | 0.0 | 0.0 |
| Mechanics | 0.0 | 0.0 | 0.0 | 0.0 | 0.0 | 0.0 | 0.0 | 0.0 | 0.0 | 0.0 | 0.0 | 0.0 | 0.0 |
| Other Technical | 0.0 | 0.0 | 0.0 | 0.0 | 0.0 | 0.0 | 0.0 | 0.0 | 0.0 | 0.0 | 0.0 | 0.0 | 0.0 |
| | 0.0 | 0.1 | 0.0 | 0.0 | 0.1 | 0.1 | 0.1 | 0.0 | 0.0 | 0.0 | 0.1 | 0.1 | 0.0 |
| Other Fields | | | | | | | | | | | | | |
| Agriculture | 0.4 | 0.4 | 0.5 | 0.6 | 0.2 | 0.2 | 0.0 | 0.1 | 0.6 | 0.2 | 0.7 | 1.1 | 0.0 |
| Communications | 2.3 | 2.0 | 2.9 | 2.1 | 1.9 | 1.7 | 2.3 | 1.9 | 2.9 | 2.6 | 1.8 | 2.2 | 1.3 |
| Computer Science | 0.3 | 0.3 | 0.3 | 0.3 | 0.2 | 0.2 | 0.3 | 0.2 | 0.3 | 0.3 | 1.1 | 1.4 | 0.5 |
| Forestry | 0.0 | 0.0 | 0.0 | 0.0 | 0.0 | 0.0 | 0.0 | 0.0 | 0.0 | 0.0 | 0.1 | 0.1 | 0.0 |
| Kinesiology | 0.8 | 0.7 | 0.8 | 1.0 | 0.4 | 0.2 | 0.2 | 0.7 | 1.0 | 0.1 | 0.0 | 0.0 | 0.1 |
| Law Enforcement | 0.8 | 1.1 | 0.3 | 1.2 | 1.0 | 0.8 | 0.8 | 1.4 | 0.3 | 0.3 | 3.0 | 3.2 | 2.8 |
| Military Science | 0.0 | 0.0 | 0.0 | 0.0 | 0.0 | 0.0 | 0.0 | 0.0 | 0.0 | 0.0 | 0.0 | 0.0 | 0.1 |
| Other Field | 1.4 | 1.6 | 1.2 | 1.4 | 1.8 | 2.2 | 1.1 | 1.9 | 1.3 | 1.0 | 1.9 | 2.4 | 1.0 |
| Undecided | 7.2 | 7.1 | 7.5 | 7.9 | 6.0 | 6.0 | 6.2 | 5.8 | 7.7 | 6.6 | 2.5 | 2.4 | 2.8 |
| Objectives considered to be "Essential" or | 1 | | | | | | | | | | | | |
| "Very Important": | | | | | | | | | | | | | |
| Becoming accomplished in one of the performing arts | | | | | | | | | | | | | |
| | 16.7 | 17.9 | 14.8 | 17.0 | 19.0 | 20.2 | 14.0 | 20.5 | 14.0 | 17.4 | 25.6 | 27.2 | 23.3 |
| (acting, dancing, etc.) | 56.5 | 55.6 | 58.1 | 55.0 | 56.3 | 56.7 | 57.4 | 55.3 | 56.7 | | | 75.5 | 23.3 76.9 |
| Becoming an authority in my field | 50.5 | 55.6 | 30.1 | 33.0 | 30.3 | 56.7 | 57.4 | 55.5 | 50.7 | 63.1 | 76.1 | /5.5 | 70.9 |
| Obtaining recognition from my colleagues for | FF 0 | F47 | F7 7 | F40 | F 4 7 | F7.1 | F7 0 | F0 F | F73 | FO 0 | 60.1 | 60.7 | C0.2 |
| contributions to my special field | 55.9 | 54.7 | 57.7 | 54.8 | 54.7 | 57.1 | 57.8 | 50.5 | 57.2 | 59.8 | 69.1 | 69.7 | 68.2 |
| Influencing the political structure | 18.4 | 18.1 | 18.8 | 17.4 | 19.0 | 18.6 | 19.3 | 19.3 | 17.9 | 22.4 | 37.1 | 36.3 | 38.2 |
| Influencing social values | 44.4 | 45.0 | 43.4 | 43.5 | 47.0 | 44.5 | 47.3 | 49.3 | 42.2 | 47.8 | 61.3 | 59.1 | 64.4 |
| Raising a family | 74.6 | 74.9 | 74.0 | 75.8 | 73.7 | 68.1 | 79.9 | 75.9 | 74.0 | 73.9 | 75.0 | 75.1 | 74.8 |
| Being very well off financially | 77.3 | 77.2 | 77.4 | 80.5 | 73.0 | 71.7 | 81.9 | 69.6 | 78.7 | 72.9 | 91.8 | 92.2 | 91.3 |
| Helping others who are in difficulty | 75.5 | 75.1 | 76.2 | 74.3 | 76.2 | 72.5 | 79.9 | 77.9 | 75.4 | 79.2 | 83.0 | 81.8 | 84.7 |
| Making a theoretical contribution to science | 19.3 | 17.6 | 22.3 | 16.9 | 18.4 | 17.7 | 22.0 | 17.2 | 22.0 | 23.4 | 32.0 | 28.9 | 36.3 |
| Writing original works (poems, novels, short stories, | | | | | | | | | | | | | |
| etc.) | 16.1 | 16.8 | 14.9 | 15.6 | 18.5 | 20.2 | 15.2 | 18.5 | 14.3 | 17.0 | 26.4 | 26.9 | 25.8 |
| Creating artistic work (painting, sculpture, | | | | | | | | | | | | | |
| decorating, etc.) | 17.8 | 19.1 | 15.6 | 16.9 | 22.0 | 30.2 | 14.4 | 17.7 | 15.8 | 14.8 | 19.9 | 21.2 | 18.0 |
| Becoming successful in a business of my own | 38.3 | 38.6 | 37.9 | 38.2 | 39.1 | 41.8 | 39.2 | 36.4 | 37.9 | 37.8 | 66.3 | 64.8 | 68.3 |
| Becoming involved in programs to clean up the | | | | | | | | | | | | | |
| environment | 29.2 | 28.1 | 31.1 | 26.6 | 30.0 | 33.2 | 28.5 | 27.6 | 30.8 | 32.4 | 40.6 | 38.4 | 43.9 |


| | All Bacc | | alaureate itutions | | | 4-year Coll | leges | | Unive | ersities | | ck Colleg Universit | |
|--|--------------|-----------|-----------------------|--------|---------|-------------|----------|-----------|--------|--------------|----------|------------------------|---------|
| | Institutions | 4-yr Coll | Universities | Public | Private | Nonsec | Catholic | Oth Relig | Public | Private | All HBCU | Public | Private |
| Objectives considered to be "Essential" or "Very Important": | | | | | | | | | | | | | |
| Developing a meaningful philosophy of life | 47.4 | 46.1 | 49.6 | 44.1 | 48.6 | 50.5 | 46.5 | 47.9 | 48.0 | 55.4 | 60.3 | 58.4 | 63.0 |
| Participating in a community action program | 34.3 | 32.9 | 36.7 | 30.3 | 36.3 | 34.7 | 38.2 | 36.9 | 34.2 | 45.7 | 53.6 | 48.9 | 60.2 |
| Helping to promote racial understanding | 35.7 | 35.0 | 37.0 | 33.2 | 37.3 | 38.0 | 37.3 | 36.6 | 35.7 | 41.7 | 58.4 | 54.5 | 64.1 |
| Keeping up to date with political affairs | 33.4 | 30.3 | 38.6 | 28.0 | 33.2 | 35.3 | 32.2 | 31.6 | 36.4 | 46.9 | 43.3 | 40.5 | 47.3 |
| Becoming a community leader | 36.1 | 34.7 | 38.4 | 33.3 | 36.5 | 35.1 | 37.8 | 37.1 | 36.6 | 45.1 | 57.2 | 54.3 | 61.3 |
| Improving my understanding of other | | | | | | | | | | | | | |
| countries/cultures | 53.5 | 50.7 | 58.3 | 46.7 | 55.8 | 59.6 | 51.7 | 54.3 | 55.8 | 67.5 | 59.0 | 53.5 | 66.8 |
| Adopting "green" practices to protect the | | | | | | | | | | | | | |
| environment | 46.2 | 43.8 | 50.2 | 41.9 | 46.3 | 52.7 | 44.6 | 40.7 | 49.7 | 52.4 | 43.4 | 40.9 | 46.9 |
| Student estimates "Very Good Chance" that | | | | | | | | | | | | | |
| they will: | | | | | | | | | | | | | |
| Change major field | 14.4 | 13.0 | 16.8 | 13.9 | 11.8 | 13.0 | 11.4 | 10.9 | 16.7 | 17.3 | 8.9 | 9.4 | 8.2 |
| Change career choice | 14.1 | 12.6 | 16.6 | 12.4 | 12.7 | 14.6 | 11.1 | 11.6 | 16.0 | 18.8 | 7.4 | 7.7 | 6.9 |
| Participate in student government | 7.9 | 7.6 | 8.4 | 7.4 | 8.0 | 7.7 | 8.2 | 8.2 | 8.0 | 10.0 | 18.6 | 17.3 | 20.4 |
| Get a job to help pay for college expenses | 55.8 | 55.9 | 55.5 | 56.3 | 55.4 | 55.2 | 56.1 | 55.2 | 56.9 | 50.4 | 48.6 | 49.6 | 47.3 |
| Work full-time while attending college | 7.7 | 9.1 | 5.5 | 11.1 | 6.5 | 6.0 | 7.6 | 6.2 | 5.8 | 4.3 | 10.8 | 12.1 | 9.0 |
| Join a social fraternity or sorority | 13.1 | 12.0 | 15.0 | 13.9 | 9.6 | 7.7 | 8.0 | 12.3 | 14.8 | 15.9 | 42.9 | 42.2 | 43.9 |
| Play club, intramural, or recreational sports | 26.6 | 25.1 | 29.2 | 23.7 | 26.8 | 26.1 | 28.5 | 26.6 | 28.7 | 30.8 | 22.2 | 21.4 | 23.5 |
| Play intercollegiate athletics (eg NCAA or | 20.0 | 23.1 | 23.2 | 25.7 | 20.0 | 20.1 | 20.5 | 20.0 | 20.7 | 30.0 | 22.2 | 21.4 | 23.3 |
| NAIA-sponsored) | 10.1 | 12.6 | 5.9 | 9.7 | 16.4 | 15.3 | 15.9 | 17.8 | 5.3 | 7.7 | 12.7 | 13.1 | 12.1 |
| Make at least a "B" average | 67.6 | 67.1 | 68.5 | 65.0 | 69.8 | 70.6 | 70.4 | 68.7 | 67.1 | 73.6 | 72.9 | 72.7 | 73.1 |
| Need extra time to complete your degree | 07.0 | 07.1 | 00.5 | 05.0 | 03.0 | 70.0 | 70.4 | 00.7 | 07.1 | 75.0 | 72.3 | , , , , , | 75.1 |
| requirements | 6.8 | 7.3 | 5.9 | 8.2 | 6.1 | 5.1 | 6.2 | 7.1 | 6.4 | 3.8 | 11.5 | 13.1 | 9.2 |
| Participate in student protests or demonstrations | 6.6 | 6.4 | 7.0 | 5.8 | 7.2 | 8.7 | 6.4 | 6.1 | 6.5 | 8.8 | 11.6 | 10.1 | 13.7 |
| Transfer to another college before graduating | 7.0 | 8.4 | 4.7 | 10.4 | 5.7 | 4.8 | 5.0 | 7.0 | 5.3 | 2.6 | 11.7 | 14.4 | 7.6 |
| Be satisfied with your college | 60.0 | 57.7 | 63.8 | 53.1 | 63.5 | 64.5 | 61.7 | 63.4 | 62.1 | 69.8 | 52.1 | 44.8 | 62.5 |
| Participate in volunteer or community service work | 39.6 | 36.6 | 44.7 | 31.2 | 43.4 | 40.5 | 43.7 | 46.1 | 40.7 | 59.1 | 47.4 | 39.0 | 59.3 |
| Seek personal counseling | 10.0 | 9.9 | 10.1 | 10.2 | 9.5 | 9.8 | 9.7 | 9.1 | 10.4 | 9.0 | 16.6 | 16.2 | 17.1 |
| Communicate regularly with your professors | 41.1 | 41.0 | 41.2 | 36.5 | 46.8 | 49.3 | 44.7 | 45.4 | 38.4 | 51.4 | 53.2 | 48.3 | 60.0 |
| Socialize with someone of another racial/ethnic group | 69.3 | 67.0 | 73.3 | 64.4 | 70.3 | 73.1 | 66.5 | 69.4 | 71.4 | 79.8 | 62.6 | 58.6 | 68.3 |
| Participate in student clubs/groups | 53.1 | 49.4 | 59.4 | 45.3 | 54.5 | 55.5 | 54.2 | 53.6 | 56.0 | 73.6 | 54.2 | 48.8 | 61.9 |
| Participate in a study abroad program | 37.7 | 34.4 | 43.3 | 28.7 | 41.6 | 45.8 | 37.7 | 39.6 | 39.5 | 56.9 | 32.5 | 26.9 | 40.6 |
| Have a roommate of different race/ethnicity | 31.4 | 29.9 | 43.3 33.8 | 28.4 | 31.8 | 35.3 | 27.2 | 30.8 | 31.2 | 43.3 | 20.9 | 22.0 | 19.3 |
| Discuss course content with students outside of class | 51.7 | 48.1 | 57.8 | 43.4 | 54.0 | 57.8 | 50.2 | 52.3 | 55.2 | 43.3 67.2 | 44.1 | 37.0 | 54.1 |
| Work on a professor's research project | 32.7 | 34.0 | 30.6 | 33.9 | 34.0 | 34.3 | 34.0 | 33.8 | 29.6 | 34.1 | 51.2 | 48.9 | 54.5 |
| | 32.7 | 34.0 | 30.0 | 33.9 | 34.0 | 34.3 | 34.0 | 33.0 | 29.0 | 34.1 | 31.2 | 40.9 | 34.3 |
| Do you give the Higher Education Research | | | | | | | | | | | | | |
| Institute (HERI) permission to include your ID | | | | | | | | | | | | | |
| number should your college request the data for | | | | | | | | | | | | | |
| additional research analyses? | 66 - | 7.5 | 65.0 | | | | | 66.5 | | FC 2 | 76.5 | 66.5 | 70. |
| Yes | 68.5 | 70.5 | 65.0 | 73.3 | 66.9 | 65.4 | 66.0 | 68.8 | 66.5 | 59.8 | 70.2 | 68.9 | 72.1 |
| No | 31.5 | 29.5 | 35.0 | 26.7 | 33.1 | 34.6 | 34.0 | 31.2 | 33.5 | 40.2 | 29.8 | 31.1 | 27.9 |

| | All Bacc | | llaureate itutions | | 4 | 1-year Coll | eges | | Unive | ersities | | ck College Universiti | |
|---|--------------|-----------|-----------------------|--------|---------|-------------|----------|-----------|--------|----------|----------|--------------------------|---------|
| | Institutions | 4-yr Coll | Universities | Public | Private | Nonsec | Catholic | Oth Relig | Public | Private | All HBCU | Public | Private |
| CIRP Construct: Habits of Mind | | | | | | | | | | | | | |
| High Construct Score Group | 27.8 | 26.3 | 30.2 | 24.2 | 28.9 | 31.1 | 27.9 | 27.4 | 27.8 | 39.5 | 32.2 | 29.0 | 36.8 |
| Average Construct Score Group | 39.9 | 39.2 | 41.1 | 38.9 | 39.5 | 39.3 | 39.1 | 39.9 | 41.5 | 39.4 | 38.5 | 38.5 | 38.5 |
| Low Construct Score Group | 32.4 | 34.6 | 28.7 | 36.9 | 31.5 | 29.6 | 33.1 | 32.7 | 30.8 | 21.1 | 29.3 | 32.5 | 24.8 |
| Mean Score | 50.4 | 50.0 | 51.1 | 49.5 | 50.6 | 51.0 | 50.4 | 50.2 | 50.5 | 53.0 | 51.1 | 50.4 | 52.0 |
| CIRP Construct: Academic Self-Concept | | | | | | | | | | | | | |
| High Construct Score Group | 19.8 | 16.2 | 25.7 | 14.2 | 18.8 | 19.4 | 16.8 | 19.2 | 22.8 | 36.5 | 26.3 | 24.4 | 29.0 |
| Average Construct Score Group | 40.4 | 37.9 | 44.5 | 36.7 | 39.4 | 39.7 | 40.0 | 38.8 | 44.4 | 44.9 | 33.1 | 31.1 | 36.0 |
| Low Construct Score Group | 39.8 | 45.9 | 29.8 | 49.1 | 41.8 | 40.9 | 43.1 | 42.0 | 32.8 | 18.6 | 40.5 | 44.4 | 35.0 |
| Mean Score | 48.0 | 46.9 | 49.8 | 46.3 | 47.6 | 47.7 | 47.3 | 47.6 | 49.1 | 52.2 | 49.0 | 48.5 | 49.8 |
| CIRP Construct: Social Self-Concept | | | | | | | | | | | | | |
| High Construct Score Group | 24.3 | 22.8 | 26.8 | 22.4 | 23.2 | 21.6 | 24.2 | 24.4 | 25.7 | 31.2 | 41.4 | 40.1 | 43.1 |
| Average Construct Score Group | 38.5 | 37.7 | 39.8 | 37.7 | 37.7 | 37.7 | 38.0 | 37.5 | 39.7 | 40.0 | 35.9 | 36.7 | 34.7 |
| Low Construct Score Group | 37.2 | 39.5 | 33.4 | 39.9 | 39.1 | 40.7 | 37.8 | 38.2 | 34.6 | 28.9 | 22.8 | 23.2 | 22.2 |
| Mean Score | 48.3 | 47.8 | 49.0 | 47.7 | 47.9 | 47.4 | 48.3 | 48.2 | 48.7 | 50.1 | 52.2 | 52.0 | 52.5 |
| CIRP Construct: Pluralistic Orientation | | | | | | | | | | | | | |
| High Construct Score Group | 26.2 | 24.6 | 28.7 | 23.8 | 25.7 | 28.7 | 24.3 | 23.4 | 27.5 | 33.5 | 30.2 | 27.7 | 33.6 |
| Average Construct Score Group | 36.6 | 35.7 | 38.1 | 35.6 | 35.9 | 36.4 | 36.1 | 35.4 | 37.9 | 38.9 | 34.0 | 33.5 | 34.6 |
| Low Construct Score Group | 37.2 | 39.6 | 33.2 | 40.6 | 38.4 | 34.9 | 39.6 | 41.2 | 34.6 | 27.6 | 35.9 | 38.8 | 31.8 |
| Mean Score | 49.6 | 49.2 | 50.4 | 48.9 | 49.4 | 50.2 | 49.2 | 48.8 | 50.1 | 51.6 | 50.1 | 49.4 | 51.1 |
| CIRP Construct: Social Agency | | | | | | | | | | | | | |
| High Construct Score Group | 30.7 | 29.4 | 32.8 | 26.9 | 32.6 | 31.2 | 33.4 | 33.4 | 30.5 | 41.2 | 53.1 | 48.3 | 59.9 |
| Average Construct Score Group | 40.9 | 40.7 | 41.3 | 41.3 | 39.9 | 39.2 | 41.6 | 39.7 | 42.0 | 38.9 | 34.1 | 37.2 | 29.7 |
| Low Construct Score Group | 28.4 | 29.9 | 25.8 | 31.8 | 27.6 | 29.6 | 25.0 | 26.9 | 27.5 | 19.9 | 12.8 | 14.5 | 10.4 |
| Mean Score | 49.1 | 48.8 | 49.6 | 48.3 | 49.4 | 49.1 | 49.8 | 49.6 | 49.1 | 51.4 | 54.3 | 53.4 | 55.5 |
| CIRP Construct: College Reputation Orientation | | | | | | | | | | | | | |
| High Construct Score Group | 35.4 | 31.7 | 41.6 | 27.0 | 37.7 | 38.5 | 43.4 | 34.0 | 38.9 | 51.8 | 42.2 | 31.6 | 57.0 |
| Average Construct Score Group | 25.6 | 26.8 | 23.8 | 26.7 | 26.9 | 27.1 | 28.0 | 26.1 | 24.4 | 21.5 | 22.8 | 25.7 | 18.8 |
| Low Construct Score Group | 38.9 | 41.6 | 34.6 | 46.4 | 35.4 | 34.4 | 28.7 | 40.0 | 36.7 | 26.6 | 35.0 | 42.6 | 24.2 |
| Mean Score | 49.3 | 48.7 | 50.3 | 47.8 | 49.8 | 50.0 | 51.0 | 49.0 | 49.9 | 52.0 | 49.8 | 48.1 | 52.1 |
| CIRP Construct: Likelihood of College Involvement | | | | | | | | | | | | | |
| High Construct Score Group | 36.1 | 32.2 | 42.7 | 26.9 | 39.0 | 40.4 | 36.9 | 38.8 | 38.4 | 58.1 | 40.5 | 33.4 | 50.6 |
| Average Construct Score Group | 37.7 | 38.3 | 36.7 | 39.4 | 37.0 | 37.1 | 37.6 | 36.5 | 38.4 | 30.5 | 32.8 | 34.5 | 30.5 |
| Low Construct Score Group | 26.2 | 29.4 | 20.6 | 33.7 | 24.0 | 22.5 | 25.5 | 24.6 | 23.2 | 11.4 | 26.6 | 32.1 | 18.9 |
| Mean Score | 47.4 | 46.8 | 48.6 | 45.9 | 47.9 | 48.2 | 47.5 | 47.8 | 47.9 | 50.8 | 47.9 | 46.6 | 49.7 |

Note: CIRP Constructs are scored on a normal curve, a "Low" score represents students who are one-half standard deviation or more below the mean, a "High" score represents students who are one-half standard deviation or more above the mean, and an "Average" score represents students whose scores are within one-half standard deviation of the mean.

2009 National Norms

First-Time Full-Time Freshmen
Public Universities
Private Universities
Private Nonsectarian Four-Year Colleges
By Selectivity Levels



2009 CIRP Freshman Survey
Weighted National Norms—Public/Private Universities and Nonsectarian 4-year Colleges by Selectivity

| _ | Pi | ublic Universiti | es | Pr | ivate Universi | ties | Pri | vate/Nonsectar | ian 4-year C | olleges |
|---|---|--|--|---|--|---|---|--|--|--|
| | Low | Medium | High | Medium | High | Very High | Low | Medium | High | Very High |
| First-time, Full-time Freshmen | 10,237 | 15,037 | 36,942 | 10,311 | 10,856 | 15,581 | 3,117 | 4,956 | 8,982 | 13,401 |
| How old will you be on December 31 of this year? 17 or younger 18 19 20 or older | 1.9 | 1.1 | 2.1 | 2.0 | 1.7 | 2.2 | 1.6 | 1.4 | 1.6 | 1.6 |
| | 68.0 | 62.7 | 70.2 | 72.4 | 68.7 | 67.8 | 65.2 | 70.6 | 65.6 | 66.3 |
| | 28.8 | 35.5 | 27.1 | 25.2 | 28.7 | 28.9 | 29.2 | 26.0 | 31.2 | 30.1 |
| | 1.3 | 0.7 | 0.6 | 0.4 | 0.8 | 1.2 | 3.9 | 2.0 | 1.6 | 2.1 |
| Is English your native language? Yes No | 84.3 | 96.4 | 86.5 | 88.8 | 91.7 | 85.6 | 94.6 | 92.1 | 91.6 | 89.9 |
| | 15.7 | 3.6 | 13.5 | 11.2 | 8.3 | 14.4 | 5.4 | 7.9 | 8.4 | 10.1 |
| In what year did you graduate from high school? 2009 2008 2007 or earlier Passed G.E.D./Never completed high school | 98.4 | 99.1 | 99.4 | 99.3 | 99.0 | 98.1 | 96.0 | 97.6 | 98.0 | 96.7 |
| | 0.8 | 0.7 | 0.5 | 0.5 | 0.8 | 1.6 | 2.4 | 1.6 | 1.4 | 2.8 |
| | 0.6 | 0.2 | 0.1 | 0.1 | 0.2 | 0.3 | 1.4 | 0.7 | 0.5 | 0.4 |
| | 0.1 | 0.1 | 0.0 | 0.0 | 0.0 | 0.0 | 0.2 | 0.1 | 0.1 | 0.1 |
| How many miles is this college from your permanent home? 5 or less 6 to 10 11 to 50 51 to 100 101 to 500 Over 500 | 4.5 | 2.5 | 2.0 | 5.8 | 2.6 | 1.4 | 3.6 | 7.0 | 3.5 | 1.6 |
| | 3.4 | 3.9 | 2.7 | 7.2 | 3.8 | 1.8 | 5.3 | 8.3 | 4.0 | 1.1 |
| | 30.0 | 20.7 | 19.0 | 28.4 | 12.5 | 7.6 | 22.2 | 27.2 | 19.6 | 7.1 |
| | 26.4 | 26.0 | 12.6 | 14.7 | 11.1 | 5.7 | 18.6 | 16.4 | 15.8 | 8.9 |
| | 28.3 | 43.2 | 49.2 | 30.9 | 39.6 | 34.7 | 29.0 | 17.2 | 32.2 | 38.3 |
| | 7.4 | 3.8 | 14.5 | 13.0 | 30.4 | 48.8 | 21.4 | 24.0 | 24.9 | 43.0 |
| What was your average grade in high school? A or A+ A- B+ B B- C+ C | 14.5 20.7 24.0 27.3 7.9 4.0 1.5 | 19.0 28.3 25.6 21.1 4.3 1.2 0.4 0.0 | 40.8 36.2 15.1 6.7 1.0 0.2 0.1 | 26.8 29.6 21.2 16.6 3.6 1.6 0.5 | 34.8 36.0 19.2 8.2 1.5 0.2 0.1 | 60.4 31.3 6.8 1.3 0.1 0.0 0.0 | 11.1 14.7 22.2 26.4 12.9 8.7 3.8 0.2 | 15.4 22.7 25.0 23.9 8.5 3.2 1.3 0.1 | 24.3 28.2 22.8 17.7 4.5 1.9 0.6 0.0 | 33.3 37.3 19.9 7.9 1.3 0.2 0.0 |
| From what kind of high school did you graduate? Public school (not charter or magnet) Public charter school Public magnet school Private religious/parochial school Private independent college-prep school Home school | 86.9 | 84.3 | 78.6 | 69.8 | 62.4 | 54.7 | 77.6 | 74.6 | 71.8 | 58.2 |
| | 1.7 | 0.9 | 1.3 | 1.2 | 1.3 | 0.9 | 2.3 | 1.6 | 1.3 | 1.7 |
| | 2.6 | 2.0 | 4.8 | 2.5 | 3.1 | 5.4 | 4.7 | 3.1 | 2.5 | 3.3 |
| | 6.4 | 9.7 | 9.2 | 19.4 | 20.2 | 15.8 | 8.4 | 13.2 | 11.7 | 8.3 |
| | 2.0 | 2.8 | 5.9 | 6.8 | 12.6 | 23.0 | 6.6 | 6.9 | 11.6 | 28.2 |
| | 0.3 | 0.4 | 0.2 | 0.2 | 0.4 | 0.2 | 0.5 | 0.6 | 1.1 | 0.4 |
| Prior to this term, have you ever taken courses for credit at this institution? No Yes | 96.3 | 96.8 | 96.2 | 96.4 | 95.9 | 96.1 | 93.8 | 95.0 | 96.4 | 97.0 |
| | 3.7 | 3.2 | 3.8 | 3.6 | 4.1 | 3.9 | 6.2 | 5.0 | 3.6 | 3.0 |

2009 CIRP Freshman Survey
Weighted National Norms—Public/Private Universities and Nonsectarian 4-year Colleges by Selectivity

| | Public Universities | | | Pri | ivate Univers | ities | Private/Nonsectarian 4-year Colleges | | | |
|---|---|--|--|--|---|--|---|--|---|---|
| | Low | Medium | High | Medium | High | Very High | Low | Medium | High | Very High |
| Since leaving high school, have you ever taken courses, whether for credit or not for credit, at any other institution (university, 4- or 2-year college, technical, vocational, or business school)? | | | | | | | | | | |
| No Yes | 87.5 12.5 | 89.3 10.7 | 87.2 12.8 | 89.0 11.0 | 88.0 12.0 | 90.3 9.7 | 89.7 10.3 | 89.5 10.5 | 89.1 10.9 | 90.1 9.9 |
| Where do you plan to live during the fall term? With my family or other relatives Other private home, apartment, or room College residence hall Fraternity or sorority house Other campus student housing Other | 11.8 5.1 76.4 4.2 2.2 0.3 | 6.7 2.2 87.6 1.0 2.4 0.1 | 3.7 4.7 87.3 0.1 3.7 0.5 | 16.8 0.7 81.3 0.1 1.0 | 4.9 0.4 93.6 0.1 1.0 0.1 | 0.5 0.2 97.7 0.1 1.5 0.1 | 11.7 3.3 83.2 0.0 1.4 0.3 | 21.0 3.6 72.4 0.0 2.8 0.2 | 8.7 1.7 86.7 1.6 1.0 0.3 | 0.7 0.2 97.6 0.0 1.4 0.1 |
| To how many colleges other than this one did you apply for admission this year? None One Two Three Four Five Six Seven to ten Eleven or more | 18.0 10.8 12.9 14.0 12.2 9.2 7.6 13.5 1.9 | 19.5 12.8 14.4 15.2 11.9 9.1 6.1 9.5 1.5 | 9.0 9.0 11.8 14.2 13.1 10.9 9.2 18.2 4.6 | 5.5 6.0 9.9 14.0 15.2 13.2 11.1 19.7 5.3 | 8.1 6.1 8.0 9.7 10.3 11.5 10.6 26.7 8.9 | 10.4 5.7 5.1 6.5 7.3 7.9 9.9 32.2 15.1 | 12.7 9.8 12.0 18.1 15.1 12.3 7.6 10.3 2.1 | 9.7 9.5 14.3 16.8 16.2 11.5 8.2 11.6 2.2 | 13.0 8.8 12.0 15.7 13.5 10.5 7.4 14.7 4.4 | 14.3 5.1 5.0 6.3 8.3 9.3 10.0 28.9 12.9 |
| Were you accepted by your first choice college? Yes No | 67.8 32.2 | 85.8 14.2 | 74.8 25.2 | 75.6 24.4 | 68.6 31.4 | 66.8 33.2 | 83.6 16.4 | 83.2 16.8 | 82.5 17.5 | 69.6 30.4 |
| Is this college your: First choice? Second choice? Third choice? Less than third choice? | 51.5 26.2 12.5 9.9 | 66.2 22.5 7.1 4.2 | 63.0 24.6 8.4 4.1 | 56.6 27.9 9.9 5.6 | 57.3 25.6 10.6 6.5 | 62.3 20.6 10.4 6.8 | 61.1 27.2 7.8 3.9 | 64.1 27.0 6.4 2.6 | 66.3 23.1 7.2 3.4 | 61.7 23.4 9.5 5.4 |
| Citizenship status: U.S. citizen Permanent resident (green card) Neither | 96.3 2.8 0.9 | 98.4 1.3 0.3 | 94.6 3.6 1.8 | 96.6 2.6 0.8 | 95.9 1.8 2.4 | 89.3 3.9 6.8 | 95.7 1.3 3.0 | 94.3 1.9 3.8 | 94.4 2.0 3.6 | 92.5 1.7 5.8 |
| Are you a veteran? No Yes | 99.7 0.3 | 99.8 0.2 | 99.8 0.2 | 99.8 0.2 | 99.8 0.2 | 99.8 0.2 | 99.4 0.6 | 99.8 0.2 | 99.8 0.2 | 99.8 0.2 |
| Are your parents: Both alive and living with each other? Both alive, divorced or living apart? One or both deceased? | 69.3 26.9 3.8 | 73.3 23.6 3.1 | 77.0 19.9 3.0 | 72.4 23.7 3.9 | 78.1 19.0 2.8 | 83.7 13.9 2.4 | 61.5 34.3 4.3 | 69.3 26.9 3.8 | 73.1 23.3 3.5 | 78.2 19.0 2.8 |

2009 CIRP Freshman Survey
Weighted National Norms—Public/Private Universities and Nonsectarian 4-year Colleges by Selectivity

| Weighted Hatte | | ublic Universitie | | | vate Universi | ties | Private/Nonsectarian 4-year Colleges | | | |
|--|--------------|-------------------|--------------|--------------|---------------|--------------|--------------------------------------|-------------|-------------|--------------|
| | Low | Medium | High | Medium | High | Very High | Low | Medium | High | Very High |
| Have you had any special tutoring or remedial work in any of the following subjects? | | | | | | | | | | |
| English | 8.5 | 5.3 | 5.8 | 7.0 | 5.6 | 5.8 | 10.4 | 9.5 | 8.0 | 6.5 |
| Reading | 7.7 | 5.2 | 4.6 | 6.0 | 4.5 | 4.6 | 9.6 | 8.2 | 6.9 | 5.3 |
| Mathematics | 14.1 | 11.5 | 10.8 | 14.7 | 13.3 | 10.8 | 19.5 | 20.5 | 16.8 | 16.8 |
| Social Studies | 5.8 6.5 | 3.5 | 3.3 5.0 | 4.3 | 3.1 | 3.0 | 6.3 9.0 | 5.2 7.5 | 4.4 7.1 | 3.1 7.0 |
| Science Foreign Language | 6.9 | 4.8 4.6 | 5.0 4.4 | 6.7 5.9 | 5.4 4.9 | 5.6 4.8 | 9.0 8.2 | 7.5 7.0 | 7.1 6.9 | 7.0 6.0 |
| Writing | 6.8 | 4.5 | 4.4 | 5.8 | 4.9 | 4.0 5.1 | 8.1 | 7.0 7.2 | 6.7 | 6.1 |
| Do you feel you will need any special tutoring or | 0.0 | 7.5 | 7.5 | 3.0 | 7.0 | 5.1 | 0.1 | 7.2 | 0.7 | 0.1 |
| remedial work in any of the following subjects? | | | | | | | | | | |
| English | 12.3 | 6.7 | 7.0 | 6.7 | 5.6 | 4.9 | 12.4 | 10.8 | 9.3 | 7.2 |
| Reading | 6.9 | 3.6 | 4.1 | 4.1 | 3.3 | 3.4 | 6.0 | 5.7 | 4.9 | 4.5 |
| Mathematics | 29.6 | 22.3 | 17.2 | 20.3 | 14.5 | 10.7 | 28.6 | 24.3 | 19.9 | 16.6 |
| Social Studies | 4.5 | 2.6 | 3.0 | 2.9 | 2.0 | 2.2 | 4.6 | 4.0 | 3.6 | 2.4 |
| Science | 15.3 | 11.5 | 10.5 | 13.4 | 7.8 | 7.7 | 11.1 | 12.6 | 11.1 | 9.3 |
| Foreign Language | 9.9 | 10.0 | 8.5 | 9.0 | 9.2 | 7.5 | 14.5 | 8.8 | 10.4 | 10.2 |
| Writing | 14.8 | 8.2 | 9.3 | 10.3 | 7.7 | 8.5 | 16.6 | 13.9 | 12.9 | 13.3 |
| How many Advanced Placement <u>courses</u> did you take in high school? | | | | | | | | | | |
| Not offered at my high school | 5.8 | 5.1 | 3.0 | 3.9 | 5.0 | 7.2 | 6.2 | 5.9 | 7.5 | 9.4 |
| None | 24.5 | 30.6 | 5.8 | 19.0 | 7.8 | 2.0 | 46.2 | 37.5 | 21.5 | 5.4 |
| 1 to 4 | 53.7 | 55.2 | 46.2 | 56.9 | 51.5 | 27.2 | 41.4 | 49.1 | 56.3 | 47.1 |
| 5 to 9 | 15.0 | 8.5 | 39.1 | 18.7 | 32.0 | 52.0 | 5.3 | 6.9 | 13.4 | 34.7 |
| 10 to 14 | 0.9 | 0.5 | 5.5 | 1.3 | 3.2 | 10.8 | 0.4 | 0.5 | 1.1 | 3.2 |
| 15+ | 0.1 | 0.1 | 0.4 | 0.1 | 0.5 | 0.8 | 0.5 | 0.1 | 0.2 | 0.3 |
| How many Advanced Placement <u>exams</u> did you take in high school? | | | | | | | | | | |
| Not offered at my high school | 6.7 | 5.7 | 2.9 | 4.0 | 4.8 | 5.6 | 6.8 | 6.5 | 8.0 | 7.8 |
| None | 34.3 | 40.2 | 8.8 | 26.1 | 12.6 | 3.4 | 53.4 | 46.1 | 29.8 | 8.9 |
| 1 to 4 | 46.8 | 47.6 | 48.1 | 54.1 | 53.7 | 32.1 | 34.6 | 41.8 | 51.2 | 50.3 |
| 5 to 9 | 11.6 | 6.2 | 35.6 | 14.8 | 26.7 | 48.7 | 4.5 | 5.3 | 10.1 | 30.6 |
| 10 to 14 | 0.5 | 0.3 | 4.4 | 0.9 | 2.0 | 9.7 | 0.2 | 0.2 | 8.0 | 2.3 |
| 15+ | 0.1 | 0.0 | 0.2 | 0.1 | 0.1 | 0.6 | 0.4 | 0.1 | 0.1 | 0.2 |
| What is the highest academic degree that you intend to obtain?—Highest Planned | | | | | | | | | | |
| None | 0.9 | 0.6 | 0.3 | 0.4 | 0.4 | 0.3 | 2.0 | 1.3 | 8.0 | 0.4 |
| Vocational certificate | 0.1 | 0.1 | 0.0 | 0.1 | 0.0 | 0.0 | 0.4 | 0.1 | 0.1 | 0.0 |
| Associate (A.A. or equivalent) | 0.3 | 0.5 | 0.1 | 0.3 | 0.1 | 0.2 | 1.4 | 0.5 | 0.3 | 0.1 |
| Bachelor's degree (B.A., B.S., etc.) | 24.2 | 27.3 | 13.3 | 16.0 | 13.1 | 8.0 | 31.2 | 27.9 | 20.9 | 9.3 |
| Master's degree (M.A., M.S., etc.) | 38.9 | 45.0 14.7 | 40.4 | 41.1 | 38.7 | 34.1 | 36.9 | 43.7 | 44.1 | 40.7 |
| Ph.D. or Ed.D. M.D., D.O., D.D.S., or D.V.M. | 20.3 10.7 | 14.7 7.6 | 22.5 16.7 | 20.2 12.7 | 19.5 17.0 | 23.7 21.1 | 16.4 5.2 | 14.3 6.8 | 19.0 8.8 | 26.4 12.9 |
| J.D. (Law) | 3.2 | 3.3 | 5.4 | 6.7 | 9.7 | 11.5 | 5.2 4.4 | 3.4 | 6.6 4.3 | 8.6 |
| B.D. or M.DIV. (Divinity) | 0.3 | 0.1 | 0.2 | 0.7 | 0.2 | 0.2 | 0.3 | 0.1 | 0.2 | 0.3 |
| Other | 1.1 | 0.8 | 1.0 | 2.4 | 1.0 | 0.9 | 1.8 | 1.9 | 1.5 | 1.2 |
| | | | | | | | | | | |

2009 CIRP Freshman Survey
Weighted National Norms—Public/Private Universities and Nonsectarian 4-year Colleges by Selectivity

| | Р | ublic Universitie | ?S | Pri | ivate Univers | ities | Private/Nonsectarian 4-year Colleges | | | | |
|--|---|---|---|---|---|---|--|---|---|---|--|
| | Low | Medium | High | Medium | High | Very High | Low | Medium | High | Very High | |
| What is the highest academic degree that you intend to obtain?—Highest Planned at This College None Vocational certificate Associate (A.A. or equivalent) | 1.3 0.1 1.6 | 0.7 0.1 1.6 | 0.4 0.0 0.4 | 0.8 0.1 0.7 | 0.4 0.2 0.6 | 0.3 0.1 1.0 | 1.6 0.0 4.2 | 0.9 0.2 1.6 | 0.8 0.1 1.0 | 0.4 0.1 1.0 | |
| Bachelor's degree (B.A., B.S., etc.) Master's degree (M.A., M.S., etc.) Ph.D. or Ed.D. M.D., D.O., D.D.S., or D.V.M. J.D. (Law) B.D. or M.DIV. (Divinity) Other | 65.5 21.7 5.1 2.2 0.7 0.2 1.4 | 68.1 23.5 3.0 2.0 0.3 0.1 0.6 | 62.0 24.5 6.1 4.6 1.2 0.1 0.7 | 60.0 24.5 6.2 3.1 2.1 0.2 2.2 | 68.7 19.7 3.4 4.1 2.1 0.2 0.7 | 73.5 15.2 3.5 4.1 1.8 0.1 0.4 | 73.0 16.4 1.9 0.7 0.6 0.1 | 70.8 20.0 3.5 0.4 1.0 0.1 1.6 | 72.9 19.3 3.7 0.5 0.2 0.0 | 87.1 8.9 0.9 0.4 0.4 0.1 | |
| How would you describe the racial composition of the high school you last attended? Completely non-White Mostly non-White Roughly half non-White Mostly White Completely White | 5.8 22.2 24.7 41.8 5.5 | 0.5 3.7 17.5 66.2 12.1 | 3.3 15.8 26.3 48.6 6.0 | 2.7 12.5 24.7 52.4 7.7 | 2.2 10.2 22.1 57.9 7.6 | 3.2 8.6 20.7 60.5 7.0 | 4.5 13.8 25.9 49.5 6.4 | 1.9 9.5 24.4 56.0 8.2 | 2.1 9.1 21.8 57.9 9.1 | 2.9 9.5 19.5 60.6 7.4 | |
| How would you describe the racial composition of the neighborhood where you grew up? Completely non-White Mostly non-White Roughly half non-White Mostly White Completely White | 9.2 19.4 17.0 39.4 15.0 | 1.3 4.0 7.9 55.7 31.1 | 5.1 12.1 14.8 53.0 15.0 | 4.8 12.2 15.6 50.1 17.3 | 3.6 9.6 12.4 56.4 18.1 | 5.5 8.0 12.2 57.4 16.9 | 8.6 13.0 14.5 44.6 19.3 | 4.1 9.7 14.9 49.7 21.7 | 4.1 8.3 11.6 53.6 22.4 | 5.3 8.5 10.8 54.0 21.4 | |
| HOW MUCH OF YOUR FIRST YEAR'S EDUCATIONAL EXPENSES (ROOM, BOARD, TUITION, AND FEES) DO YOU EXPECT TO COVER FROM: Family resources (parents, relatives, spouse, etc.) None Less than \$1,000 \$1,000-\$2,999 \$3,000-\$5,999 \$6,000-\$9,999 \$10,000 + | 22.3 13.1 15.3 14.6 11.4 23.3 | 17.0 10.1 12.4 13.7 13.5 33.3 | 16.3 7.9 10.4 11.4 10.8 43.2 | 16.5 7.9 10.3 11.1 11.0 43.3 | 11.9 5.7 7.4 7.6 8.4 59.1 | 8.7 4.3 5.5 6.4 6.6 68.6 | 25.7 12.1 13.1 11.8 11.0 26.3 | 19.4 9.4 11.7 12.0 10.5 37.1 | 17.7 8.8 11.4 11.8 11.7 38.5 | 9.9 5.0 6.4 7.1 7.3 64.3 | |
| My own resources (savings from work, work- study, other income) None Less than \$1,000 \$1,000-\$2,999 \$3,000-\$5,999 \$6,000-\$9,999 \$10,000 + | 30.3 27.6 27.4 10.0 2.7 1.9 | 26.7 26.1 28.6 11.8 3.9 3.0 | 38.7 25.4 23.4 8.2 2.4 1.9 | 33.9 23.1 24.5 10.9 3.6 3.9 | 39.9 22.7 23.1 8.4 2.6 3.2 | 38.9 22.3 25.4 8.6 2.2 2.6 | 39.6 25.2 21.7 7.4 2.4 3.6 | 37.7 24.6 22.0 9.2 3.1 3.4 | 33.6 24.0 25.1 10.2 3.5 3.5 | 36.4 23.4 27.6 7.8 2.1 2.6 | |

2009 CIRP Freshman Survey
Weighted National Norms—Public/Private Universities and Nonsectarian 4-year Colleges by Selectivity

| | Р | ublic Universitie | es | Pr | ivate Universi | ities | Private/Nonsectarian 4-year Colleges | | | |
|--|--------------|-------------------|-----------------|--------------|----------------|--------------|--------------------------------------|--------------|--------------|--------------|
| | Low | Medium | High | Medium | High | Very High | Low | Medium | High | Very High |
| HOW MUCH OF YOUR FIRST YEAR'S EDUCATIONAL EXPENSES (ROOM, BOARD, TUITION, AND FEES) DO YOU EXPECT TO COVER FROM: Aid which need not be repaid (grants, | | | | | | | | | | , , |
| scholarships, military funding, etc.) None | 31.5 | 29.3 | 34.5 | 15.7 | 23.0 | 41.7 | 25.2 | 24.3 | 18.2 | 37.7 |
| Less than \$1,000 | 8.7 | 10.8 | 7.1 | 2.6 | 2.6 | 4.0 | 4.3 | 4.4 | 2.7 | 2.9 |
| \$1,000–\$2,999 | 13.6 | 19.0 | 14.6 | 5.8 | 5.9 | 7.6 | 9.0 | 10.3 | 5.7 | 5.6 |
| \$3,000–\$5,999 | 13.3 | 14.4 | 13.2 | 8.0 | 7.5 | 5.0 | 11.5 | 10.9 | 9.4 | 4.8 |
| \$6,000-\$9,999 | 12.4 | 11.5 | 10.5 | 11.7 | 8.6 | 3.4 | 12.8 | 16.2 | 13.3 | 6.0 |
| \$10,000 + | 20.4 | 15.0 | 20.1 | 56.1 | 52.4 | 38.2 | 37.2 | 33.9 | 50.7 | 43.0 |
| Aid which <u>must</u> be repaid (loans, etc.) None | 41.4 | 39.7 | 55.6 | 34.9 | 47.5 | 63.8 | 32.7 | 39.7 | 38.5 | 58.7 |
| Less than \$1,000 | 4.2 | 3.7 | 3.3 | 2.3 | 2.0 | 2.1 | 3.6 | 2.6 | 2.2 | 2.1 |
| \$1,000-\$2,999 | 10.5 | 9.5 | 7.5 | 6.8 | 6.8 | 6.6 | 8.4 | 8.6 | 8.8 | 8.2 |
| \$3,000–\$5,999 | 19.4 | 19.9 | 14.7 | 17.5 | 16.9 | 12.6 | 15.2 | 16.6 | 17.2 | 13.8 |
| \$6,000–\$9,999 | 12.9 | 12.8 | 8.5 | 13.3 | 9.9 | 5.2 | 13.5 | 11.8 | 13.2 | 7.1 |
| \$10,000 + | 11.5 | 14.5 | 10.4 | 25.1 | 16.9 | 9.8 | 26.5 | 20.7 | 20.1 | 10.1 |
| Other than above | | 0.1.4 | 0.4.4 | 00.4 | 00.6 | 04.3 | 04.7 | 00.4 | 02.4 | 05.0 |
| None | 93.0 | 94.1 | 94.4 | 92.1 | 92.6 | 94.3 | 91.7 | 92.4 | 93.4 | 95.0 |
| Less than \$1,000 \$1,000–\$2,999 | 2.7 1.7 | 2.3 1.2 | 2.0 1.3 | 2.3 1.4 | 2.2 1.6 | 1.9 1.1 | 2.5 1.3 | 2.5 1.7 | 2.1 1.5 | 1.5 1.0 |
| \$3,000-\$5,999 | 1.1 | 1.0 | 0.9 | 1.4 | 0.9 | 0.8 | 1.7 | 1.0 | 0.9 | 0.6 |
| \$6,000–\$9,999 | 0.7 | 0.5 | 0.4 | 0.7 | 0.7 | 0.3 | 0.9 | 0.8 | 0.6 | 0.4 |
| \$10,000 + | 0.7 | 0.8 | 0.9 | 2.1 | 2.0 | 1.4 | 1.8 | 1.6 | 1.4 | 1.4 |
| What is your <u>best estimate</u> of your parents' total | | | | | | | | | | |
| income last year? | | | | | | | | | | |
| Less than \$10,000 | 5.2 | 2.0 | 2.4 | 2.9 | 2.0 | 1.7 | 5.8 | 3.0 | 3.2 | 2.7 |
| \$10,000 to \$14,999 \$15,000 to \$19,999 | 3.5 3.7 | 1.5 1.7 | 2.4 2.2 | 2.5 2.3 | 1.7 1.3 | 1.2 1.1 | 3.9 3.4 | 2.8 2.8 | 2.5 2.0 | 1.8 1.4 |
| \$13,000 to \$19,999 \$20,000 to \$24,999 | 4.9 | 2.6 | 3.0 | 3.2 | 2.0 | 1.3 | 4.1 | 3.5 | 2.0 | 2.1 |
| \$25,000 to \$22,999 | 4.4 | 2.8 | 2.5 | 2.9 | 1.9 | 1.2 | 4.2 | 3.7 | 3.2 | 2.0 |
| \$30,000 to \$39,999 | 7.6 | 5.2 | 4.7 | 5.7 | 3.7 | 2.9 | 7.8 | 5.9 | 6.0 | 3.4 |
| \$40,000 to \$49,999 | 8.9 | 7.0 | 5.5 | 6.8 | 4.0 | 3.6 | 8.4 | 7.1 | 7.1 | 4.5 |
| \$50,000 to \$59,999 | 8.5 | 8.9 | 5.9 | 7.5 | 5.3 | 4.9 | 8.8 | 9.4 | 8.7 | 5.9 |
| \$60,000 to \$74,999 | 11.7 | 12.4 | 8.5 | 10.1 | 7.7 | 6.5 | 12.6 | 11.4 | 11.9 | 7.6 |
| \$75,000 to \$99,999 \$100,000 to \$149,999 | 13.6 15.4 | 16.3 21.4 | 13.2 21.5 | 13.9 18.7 | 12.2 20.3 | 10.8 19.2 | 12.9 13.7 | 15.1 16.4 | 13.8 17.3 | 11.5 17.9 |
| \$150,000 to \$149,999 \$150,000 to \$199,999 | 5.9 | 8.9 | 10.6 | 9.1 | 11.5 | 11.0 | 6.2 | 7.9 | 7.8 | 10.4 |
| \$200,000 to \$249,999 | 3.1 | 4.0 | 6.3 | 5.4 | 8.1 | 9.0 | 3.3 | 4.0 | 4.6 | 8.2 |
| \$250,000 or more | 3.6 | 5.1 | 11.1 | 8.7 | 18.2 | 25.4 | 4.9 | 6.9 | 9.0 | 20.5 |
| Do you have any concern about your ability to | | | | | | | | | | |
| finance your college education? | | | | | | | | | | |
| None (I am confident that I will have sufficient funds) | 24.5 | 32.7 | 35.2 | 26.9 | 36.5 | 40.9 | 30.8 | 31.6 | 31.8 | 41.2 |
| Some (but I probably will have enough funds) | 59.5 | 58.9 | 55.4 | 58.6 | 52.6 | 51.6 | 53.9 | 56.9 | 56.8 | 51.5 |
| Major (not sure I will have enough funds to complete college) | 16.0 | 8.5 | 9.4 | 14.5 | 11.0 | 7.4 | 15.3 | 11.5 | 11.5 | 7.2 |
| concyc/ | 10.0 | 0.5 | J. 4 | 17.5 | 11.0 | 7.7 | 13.3 | 11.7 | 11.5 | 1.4 |

2009 CIRP Freshman Survey
Weighted National Norms—Public/Private Universities and Nonsectarian 4-year Colleges by Selectivity

| | P | ublic Universitie | es | Pri | vate Univers | ities | Private/Nonsectarian 4-year Colleges | | | |
|--|------|-------------------|------|--------|--------------|-----------|--------------------------------------|-------------|-------------|-----------|
| | Low | Medium | High | Medium | High | Very High | Low | Medium | High | Very High |
| Your current religious preference: | | | | | | | | | | |
| Baptist | 6.8 | 5.6 | 6.6 | 3.6 | 11.4 | 3.4 | 16.8 | 4.6 | 7.4 | 1.8 |
| Buddhist | 2.8 | 0.8 | 2.2 | 1.3 | 1.0 | 1.2 | 0.9 | 1.3 | 1.0 | 1.6 |
| Church of Christ | 5.9 | 4.7 | 2.7 | 2.6 | 1.5 | 1.6 | 7.2 | 5.2 | 3.8 | 1.6 |
| Eastern Orthodox | 0.5 | 0.6 | 0.8 | 1.3 | 0.9 | 1.0 | 0.4 | 0.8 | 0.8 | 0.6 |
| Episcopalian | 0.4 | 1.1 | 1.8 | 1.1 | 2.0 | 2.4 | 1.1 | 1.0 | 1.7 | 3.6 |
| Hindu ' | 1.0 | 0.4 | 2.0 | 2.2 | 1.0 | 2.7 | 0.3 | 0.4 | 1.0 | 0.9 |
| Jewish | 0.5 | 2.6 | 4.9 | 2.4 | 5.2 | 9.2 | 1.6 | 3.0 | 2.8 | 9.0 |
| LDS (Mormon) | 0.7 | 0.1 | 0.2 | 0.2 | 0.1 | 0.2 | 0.4 | 0.3 | 0.2 | 0.2 |
| Lutheran | 8.8 | 6.4 | 2.6 | 3.1 | 2.3 | 1.6 | 1.6 | 2.8 | 3.0 | 2.1 |
| Methodist | 2.3 | 5.6 | 5.5 | 2.7 | 3.7 | 2.9 | 3.7 | 3.7 | 5.0 | 2.3 |
| Muslim | 1.1 | 0.4 | 1.7 | 2.5 | 1.1 | 1.6 | 0.7 | 0.8 | 1.2 | 1.0 |
| Presbyterian | 2.4 | 1.7 | 4.5 | 2.9 | 3.0 | 4.3 | 1.3 | 2.9 | 3.2 | 3.7 |
| Ouaker | 0.1 | 0.2 | 0.2 | 0.2 | 0.2 | 0.2 | 0.2 | 0.3 | 0.2 | 0.6 |
| Roman Catholic | 27.5 | 29.6 | 24.9 | 39.1 | 35.0 | 31.5 | 19.1 | 32.9 | 23.5 | 16.5 |
| Seventh Day Adventist | 0.4 | 0.2 | 0.2 | 0.3 | 0.1 | 0.2 | 0.5 | 0.3 | 0.3 | 0.2 |
| United Church of Christ/Congregational | 0.5 | 1.4 | 0.5 | 0.4 | 0.6 | 0.7 | 0.9 | 1.0 | 0.9 | 1.5 |
| Other Christian | 13.6 | 10.9 | 10.1 | 10.3 | 9.2 | 6.9 | 13.2 | 10.7 | 14.1 | 6.8 |
| Other Religion | 2.6 | 2.5 | 2.4 | 2.6 | 2.0 | 2.2 | 3.7 | 2.8 | 3.5 | 4.4 |
| None | 22.0 | 25.0 | 26.3 | 20.9 | 19.8 | 26.2 | 26.5 | 25.3 | 26.5 | 41.6 |
| Father's current religious preference: | 22.0 | 23.0 | 20.3 | 20.3 | 13.0 | 20.2 | 20.3 | 23.3 | 20.5 | 11.0 |
| Baptist | 6.3 | 6.6 | 6.9 | 3.8 | 10.7 | 3.6 | 17.2 | 4.7 | 8.6 | 2.2 |
| Buddhist | 4.6 | 1.0 | 3.8 | 2.3 | 1.6 | 2.3 | 1.2 | 1.0 | 1.4 | 2.2 |
| Church of Christ | 5.9 | 5.1 | 2.9 | 2.6 | 1.8 | 1.7 | 7.9 | 5.9 | 4.2 | 2.0 |
| Eastern Orthodox | 0.6 | 0.9 | 1.0 | 1.6 | 1.1 | 1.2 | 0.7 | 0.9 | 0.9 | 0.9 |
| Episcopalian | 0.4 | 1.3 | 2.2 | 1.3 | 2.5 | 2.9 | 1.5 | 1.7 | 2.1 | 4.7 |
| Hindu | 1.2 | 0.5 | 2.4 | 2.7 | 1.2 | 3.4 | 0.5 | 0.5 | 1.3 | 1.2 |
| Jewish | 0.7 | 3.2 | 5.9 | 3.4 | 6.3 | 10.9 | 2.1 | 4.5 | 3.5 | 10.8 |
| LDS (Mormon) | 1.0 | 0.2 | 0.2 | 0.2 | 0.2 | 0.2 | 0.3 | 0.3 | 0.2 | 0.2 |
| Lutheran | 10.1 | 7.6 | 3.3 | 3.8 | 3.1 | 2.3 | 2.1 | 3.9 | 3.6 | 3.2 |
| Methodist | 2.8 | 6.6 | 6.0 | 3.3 | 4.2 | 3.3 | 3.7 | 4.0 | 6.0 | 3.1 |
| Muslim | 1.5 | 0.6 | 2.2 | 2.9 | 1.4 | 2.0 | 1.2 | 1.2 | 1.6 | 1.5 |
| Presbyterian | 2.5 | 2.2 | 4.9 | 3.3 | 3.7 | 4.8 | 1.6 | 3.6 | 4.1 | 4.9 |
| Quaker | 0.1 | 0.2 | 0.2 | 0.3 | 0.2 | 0.2 | 0.1 | 0.2 | 0.2 | 0.5 |
| Roman Catholic | 30.7 | 33.6 | 28.3 | 42.0 | 37.5 | 33.0 | 23.5 | 36.5 | 28.0 | 21.1 |
| Seventh Day Adventist | 0.4 | 0.2 | 0.3 | 0.4 | 0.2 | 0.3 | 0.4 | 0.4 | 0.3 | 0.2 |
| United Church of Christ/Congregational | 0.4 | 1.4 | 0.5 | 0.4 | 0.2 | 0.5 | 1.0 | 0.4 | 1.0 | 1.8 |
| Other Christian | 12.5 | 11.2 | 9.5 | 10.3 | 8.2 | 6.8 | 13.4 | 10.5 | 13.4 | 7.4 |
| Other Religion | 2.3 | 1.8 | 1.9 | 1.8 | 1.7 | 1.5 | 2.5 | 2.0 | 2.3 | 3.2 |
| | 16.1 | 15.8 | 17.5 | 13.6 | 13.8 | 18.9 | 19.0 | 2.0 17.4 | 2.5 17.0 | 28.7 |
| None | 10.1 | 13.0 | 17.5 | 15.0 | 13.0 | 10.9 | 19.0 | 17.4 | 17.0 | 20.7 |

2009 CIRP Freshman Survey
Weighted National Norms—Public/Private Universities and Nonsectarian 4-year Colleges by Selectivity

| | Р | ublic Universition | es | Pri | vate Univers | ities | Private/Nonsectarian 4-year Colleges | | | |
|---|------|--------------------|------|--------|--------------|-----------|--------------------------------------|--------|------|-----------|
| | Low | Medium | High | Medium | High | Very High | Low | Medium | High | Very High |
| Mother's current religious preference: | | | | | | | | | | |
| Baptist | 7.1 | 6.9 | 7.4 | 4.2 | 11.3 | 4.0 | 18.3 | 5.7 | 8.9 | 2.5 |
| Buddhist | 4.8 | 1.1 | 4.2 | 2.4 | 1.5 | 2.4 | 1.1 | 1.5 | 1.6 | 2.1 |
| Church of Christ | 6.3 | 5.6 | 3.3 | 3.0 | 2.0 | 2.0 | 8.6 | 6.4 | 4.8 | 2.3 |
| Eastern Orthodox | 0.5 | 0.7 | 1.0 | 1.6 | 1.1 | 1.3 | 0.6 | 0.8 | 1.0 | 0.9 |
| Episcopalian | 0.6 | 1.7 | 2.5 | 1.6 | 2.7 | 3.0 | 1.6 | 1.8 | 2.7 | 5.4 |
| Hindu | 1.2 | 0.4 | 2.4 | 2.6 | 1.2 | 3.2 | 0.4 | 0.6 | 1.4 | 1.2 |
| Jewish | 0.7 | 3.2 | 5.5 | 2.9 | 5.9 | 9.9 | 2.2 | 4.0 | 3.2 | 10.6 |
| LDS (Mormon) | 1.0 | 0.2 | 0.2 | 0.3 | 0.2 | 0.2 | 0.4 | 0.2 | 0.3 | 0.3 |
| Lutheran | 10.1 | 7.7 | 3.3 | 4.2 | 2.9 | 2.3 | 1.8 | 3.6 | 4.0 | 3.4 |
| Methodist | 3.3 | 7.0 | 6.6 | 3.8 | 4.5 | 3.8 | 4.2 | 4.8 | 6.8 | 3.7 |
| Muslim | 1.2 | 0.5 | 1.9 | 2.7 | 1.2 | 1.8 | 0.9 | 0.9 | 1.2 | 1.3 |
| Presbyterian | 2.7 | 2.3 | 5.3 | 3.5 | 3.9 | 5.5 | 1.9 | 3.7 | 4.7 | 5.6 |
| Quaker | 0.1 | 0.3 | 0.2 | 0.3 | 0.3 | 0.2 | 0.4 | 0.3 | 0.2 | 0.6 |
| Roman Catholic | 32.4 | 35.3 | 30.4 | 44.7 | 40.6 | 36.1 | 24.7 | 38.7 | 29.2 | 22.4 |
| Seventh Day Adventist | 0.5 | 0.2 | 0.3 | 0.5 | 0.1 | 0.2 | 0.4 | 0.5 | 0.4 | 0.3 |
| United Church of Christ/Congregational | 0.5 | 1.8 | 0.7 | 0.5 | 0.7 | 0.9 | 1.3 | 1.1 | 1.1 | 2.3 |
| Other Christian | 13.4 | 12.1 | 10.4 | 11.1 | 8.9 | 7.4 | 14.6 | 11.8 | 14.3 | 8.9 |
| Other Religion | 2.4 | 2.1 | 2.1 | 1.8 | 1.8 | 1.8 | 2.9 | 2.1 | 2.3 | 3.7 |
| None | 11.0 | 11.0 | 12.3 | 8.3 | 9.2 | 13.9 | 13.7 | 11.6 | 12.0 | 22.5 |
| For the activities below, indicate which ones you | | | | | | | | | | |
| "frequently" or "occasionally" did during the | | | | | | | | | | |
| past year: | | | | | | | | | | |
| Attended a religious service | 73.0 | 72.3 | 72.9 | 77.0 | 80.3 | 75.1 | 66.5 | 67.1 | 72.1 | 62.8 |
| Was bored in class* | 34.0 | 45.0 | 40.2 | 44.1 | 35.1 | 36.9 | 37.4 | 38.7 | 38.4 | 34.3 |
| Participated in political demonstrations | 26.2 | 25.0 | 27.1 | 27.8 | 29.8 | 27.7 | 27.9 | 23.0 | 26.1 | 34.4 |
| Tutored another student | 54.1 | 46.3 | 69.4 | 60.9 | 65.9 | 78.0 | 42.3 | 44.1 | 53.9 | 63.5 |
| Studied with other students | 88.0 | 88.0 | 90.5 | 87.3 | 91.2 | 92.1 | 82.5 | 83.3 | 86.8 | 92.0 |
| Was a guest in a teacher's home | 17.5 | 19.0 | 20.0 | 17.8 | 23.5 | 27.4 | 20.6 | 18.0 | 25.0 | 31.5 |
| Smoked cigarettes* | 3.8 | 5.2 | 2.2 | 4.3 | 2.8 | 1.4 | 6.2 | 6.4 | 4.8 | 2.9 |
| Drank beer | 30.0 | 49.0 | 38.4 | 43.6 | 42.6 | 45.0 | 40.7 | 49.0 | 42.4 | 56.0 |
| Drank wine or liquor | 34.2 | 51.8 | 42.8 | 50.2 | 46.1 | 49.0 | 48.3 | 53.5 | 47.7 | 60.8 |
| Felt overwhelmed by all I had to do* | 24.7 | 26.7 | 25.3 | 30.0 | 27.1 | 26.0 | 27.8 | 28.1 | 30.1 | 30.3 |
| Felt depressed* | 5.8 | 5.5 | 4.7 | 6.9 | 5.1 | 4.7 | 6.8 | 7.1 | 7.9 | 6.7 |
| Performed volunteer work | 82.7 | 83.2 | 92.2 | 88.7 | 93.1 | 94.7 | 80.0 | 80.8 | 86.7 | 91.9 |
| Played a musical instrument | 44.2 | 42.4 | 50.0 | 45.9 | 50.2 | 55.2 | 37.7 | 39.4 | 45.6 | 52.3 |
| Asked a teacher for advice after class* | 26.5 | 23.4 | 28.7 | 27.4 | 32.2 | 32.1 | 27.3 | 25.4 | 29.8 | 35.4 |
| Voted in a student election* | 21.6 | 17.6 | 23.7 | 22.2 | 27.7 | 27.7 | 20.3 | 20.1 | 21.5 | 25.6 |
| Socialized with someone of another racial/ethnic | | | 25.7 | | | | | | 25 | 25.0 |
| group* | 68.3 | 59.4 | 73.9 | 72.4 | 74.1 | 75.0 | 69.1 | 68.3 | 67.8 | 72.0 |
| Came late to class | 56.6 | 56.5 | 58.5 | 58.5 | 56.3 | 59.5 | 58.0 | 56.8 | 54.5 | 61.6 |
| Used the Internet: | 50.0 | 50.5 | 30.3 | 30.5 | 30.3 | 33.3 | 50.0 | 30.0 | 55 | 0110 |
| For research or homework* | 77.4 | 75.7 | 82.9 | 80.7 | 85.5 | 88.4 | 72.5 | 74.9 | 78.3 | 86.3 |
| To read news sites* | 44.7 | 40.9 | 49.1 | 48.1 | 53.3 | 59.0 | 41.9 | 43.4 | 42.7 | 51.9 |
| To read blogs* | 26.8 | 22.5 | 27.2 | 28.5 | 26.4 | 26.9 | 26.8 | 27.6 | 25.1 | 24.5 |
| To blog* | 15.5 | 12.0 | 13.6 | 15.5 | 12.4 | 10.2 | 15.1 | 15.9 | 13.9 | 9.4 |
| *responses for "frequently" only | .5.5 | 12.0 | 15.0 | 13.3 | | 1012 | | 13.3 | 13.3 | 3 |
| responses for frequently only | | | | | | | | | | |

2009 CIRP Freshman Survey
Weighted National Norms—Public/Private Universities and Nonsectarian 4-year Colleges by Selectivity

| | Public Universities | | | Pri | ivate Universi | ities | Pri | vate/Nonsectar | ian 4-year C | olleges |
|---|---------------------|--------------|--------------|--------------|----------------|--------------|--------------|----------------|--------------|--------------|
| | Low | Medium | High | Medium | High | Very High | Low | Medium | High | Very High |
| For the activities below, indicate which ones you "frequently" or "occasionally" did during the past year: | | | | | | | | | | |
| Performed community service as part of a class Discussed religion* | 57.4 26.3 | 56.9 26.4 | 60.7 32.1 | 63.4 32.7 | 64.8 41.8 | 60.7 37.4 | 55.8 24.4 | 58.8 23.8 | 61.8 32.6 | 60.0 35.4 |
| Discussed politics* Skipped school/class* | 29.8 2.1 | 33.3 1.9 | 39.5 2.6 | 37.1 3.2 | 45.9 2.3 | 47.4 2.1 | 26.7 3.2 | 27.6 2.7 | 33.8 2.7 | 49.1 2.6 |
| *responses for "frequently" only | | | | | | | | | | |
| Student rated self as "Highest 10%" or "Above Average" as compared with the average person their age: | | | | | | | | | | |
| Academic ability Artistic ability | 64.3 27.4 | 73.6 27.1 | 88.2 30.5 | 78.7 29.8 | 87.4 31.8 | 95.3 32.5 | 53.0 38.7 | 59.1 36.7 | 72.1 35.2 | 87.6 36.7 |
| Computer skills | 41.1 | 40.8 | 43.3 | 42.6 | 41.7 | 43.8 | 41.2 | 38.4 | 38.4 | 33.1 |
| Cooperativeness | 73.5 | 74.7 | 77.4 | 76.4 | 77.7 | 78.4 | 70.0 | 71.9 | 74.6 | 75.3 |
| Creativity | 53.3 73.9 | 54.9 73.0 | 56.3 82.7 | 56.6 78.0 | 60.0 82.1 | 59.3 90.0 | 62.3 71.1 | 59.2 72.8 | 60.7 76.7 | 62.8 81.1 |
| Drive to achieve Emotional health | 54.9 | 73.0 54.4 | 62.7 | 55.7 | 61.2 | 65.4 | 50.1 | 72.8 50.9 | 76.7 52.9 | 81.1 55.7 |
| Leadership ability | 58.4 | 61.7 | 65.6 | 63.1 | 69.1 | 74.0 | 56.9 | 56.5 | 52.9 59.7 | 65.5 |
| Mathematical ability | 41.4 | 46.5 | 62.2 | 51.3 | 53.8 | 71.7 | 30.9 | 34.7 | 43.6 | 51.0 |
| Physical health | 53.9 | 56.4 | 60.5 | 54.8 | 59.5 | 63.8 | 49.9 | 52.8 | 54.7 | 59.9 |
| Popularity | 36.4 | 39.2 | 40.9 | 39.0 | 43.2 | 48.0 | 37.7 | 37.3 | 36.3 | 40.0 |
| Public speaking ability | 34.6 | 35.5 | 41.4 | 39.3 | 47.3 | 54.8 | 32.6 | 32.5 | 35.8 | 46.8 |
| Self-confidence (intellectual) | 57.8 | 58.6 | 68.2 | 62.6 | 69.2 | 77.6 | 54.7 | 52.7 | 58.7 | 67.3 |
| Self-confidence (social) | 53.2 | 51.0 | 53.5 | 52.0 | 54.4 | 56.4 | 50.2 | 48.4 | 48.4 | 49.3 |
| Self-understanding | 58.2 | 54.7 | 62.8 | 60.1 | 63.9 | 68.1 | 56.5 | 53.9 | 59.5 | 64.5 |
| Spirituality | 38.6 | 30.6 | 37.9 | 37.7 | 44.2 | 40.7 | 35.4 | 32.2 | 38.3 | 30.9 |
| Understanding of others | 67.2 | 64.0 | 70.0 | 69.4 | 72.7 | 73.0 | 65.4 | 65.3 | 68.0 | 70.7 |
| Writing ability | 40.2 | 45.5 | 52.0 | 50.0 | 58.2 | 64.9 | 40.4 | 42.8 | 45.8 | 61.5 |
| Ability to see the world from someone else's | | | | | | | | | | |
| perspective | 65.5 | 64.1 | 72.5 | 70.5 | 74.0 | 78.0 | 61.1 | 62.7 | 67.8 | 76.6 |
| Tolerance of others with different beliefs | 72.7 58.8 | 72.7 56.9 | 80.5 63.2 | 78.4 61.8 | 79.8 63.1 | 84.7 69.6 | 68.5 56.0 | 71.3 57.1 | 76.9 | 84.2 68.0 |
| Openness to having my own views challenged Ability to discuss and negotiate controversial issues | 62.1 | 62.4 | 63.2 69.4 | 68.2 | 71.3 | 76.7 | 59.3 | 57.1 59.7 | 61.1 64.9 | 74.0 |
| Ability to work cooperatively with diverse people | 78.0 | 77.6 | 83.7 | 82.6 | 83.5 | 86.7 | 73.3 | 77.0 | 79.3 | 74.0 84.8 |
| What is the highest level of formal education obtained by your <u>father</u> ? | 70.0 | 77.0 | 03.7 | 02.0 | 03.3 | 00.7 | 73.3 | 77.0 | 75.5 | 04.0 |
| Grammar school or less | 7.9 | 1.9 | 3.3 | 3.5 | 2.4 | 1.1 | 4.2 | 3.6 | 2.8 | 1.6 |
| Some high school | 7.3 | 3.1 | 3.9 | 5.0 | 2.6 | 1.5 | 6.4 | 5.4 | 3.7 | 2.1 |
| High school graduate | 19.7 | 18.8 | 11.9 | 17.0 | 9.0 | 5.4 | 26.1 | 23.9 | 16.9 | 6.5 |
| Postsecondary school other than college | 3.4 | 3.5 | 2.2 | 3.1 | 2.1 | 1.6 | 3.4 | 3.7 | 3.4 | 1.5 |
| Some college | 16.3 | 14.6 | 11.7 | 14.7 | 10.9 | 6.7 | 15.9 | 14.8 | 14.1 | 8.3 |
| College degree | 26.6 | 34.9 | 31.2 | 29.7 | 31.9 | 26.6 | 27.2 | 28.4 | 29.6 | 27.2 |
| Some graduate school | 1.6 | 2.0 | 3.0 | 2.2 | 3.1 | 3.4 | 1.5 | 1.6 | 2.5 | 3.6 |
| Graduate degree | 17.2 | 21.2 | 32.9 | 24.7 | 38.1 | 53.7 | 15.3 | 18.5 | 27.0 | 49.0 |

2009 CIRP Freshman Survey
Weighted National Norms—Public/Private Universities and Nonsectarian 4-year Colleges by Selectivity

| | P | ublic Universitie | !S | Pri | vate Univers | ities | Private/Nonsectarian 4-year Colleges | | | |
|--|------|-------------------|------|--------|--------------|-----------|--------------------------------------|--------|------|-----------|
| | Low | Medium | High | Medium | High | Very High | Low | Medium | High | Very High |
| What is the highest level of formal education | | | | | | | | | | |
| obtained by your <u>mother</u> ? | | | | | | | | | | |
| Grammar school or less | 7.3 | 1.7 | 3.2 | 3.2 | 2.1 | 1.0 | 2.9 | 3.1 | 2.4 | 1.4 |
| Some high school | 6.1 | 2.0 | 3.2 | 3.5 | 2.0 | 1.1 | 3.9 | 3.2 | 2.3 | 1.6 |
| High school graduate | 18.4 | 16.6 | 12.1 | 16.0 | 8.9 | 5.7 | 22.0 | 20.9 | 15.6 | 6.3 |
| Postsecondary school other than college | 3.8 | 3.6 | 2.6 | 2.9 | 2.2 | 2.2 | 4.0 | 4.7 | 3.7 | 2.0 |
| Some college | 20.0 | 15.9 | 13.8 | 15.8 | 13.0 | 8.2 | 18.3 | 16.8 | 15.8 | 8.1 |
| College degree | 28.8 | 39.3 | 38.1 | 35.0 | 39.6 | 38.9 | 30.9 | 32.8 | 35.2 | 35.7 |
| Some graduate school | 1.9 | 2.8 | 3.5 | 2.9 | 4.2 | 4.5 | 2.1 | 2.4 | 3.1 | 4.8 |
| Graduate degree | 13.7 | 18.1 | 23.3 | 20.7 | 27.9 | 38.5 | 16.0 | 16.0 | 22.0 | 39.9 |
| During the past year, did you "frequently": | | | | | | | | | | |
| Ask questions in class | 48.0 | 54.0 | 56.8 | 55.4 | 62.6 | 67.9 | 48.5 | 49.0 | 56.2 | 68.6 |
| Support your opinions with a logical argument | 51.4 | 59.1 | 66.3 | 63.0 | 70.5 | 79.5 | 51.4 | 52.5 | 59.9 | 76.2 |
| Seek solutions to problems and explain them to others | 47.5 | 49.1 | 59.5 | 56.0 | 63.6 | 73.8 | 44.2 | 46.2 | 52.6 | 65.9 |
| Revise your papers to improve your writing | 43.3 | 46.9 | 49.2 | 46.3 | 54.7 | 61.7 | 43.4 | 43.3 | 49.1 | 60.0 |
| Evaluate the quality or reliability of information you | | | | | | | | | | |
| received | 35.3 | 34.0 | 42.6 | 39.4 | 47.6 | 54.9 | 33.3 | 33.3 | 39.4 | 50.4 |
| Take a risk because you feel you have more to gain | 37.7 | 37.3 | 39.6 | 39.8 | 41.5 | 44.5 | 40.2 | 39.3 | 40.2 | 42.0 |
| Seek alternative solutions to a problem | 44.0 | 41.2 | 47.6 | 46.6 | 49.4 | 54.2 | 41.0 | 43.6 | 46.7 | 50.6 |
| Look up scientific research articles and resources | 20.8 | 21.2 | 26.2 | 24.7 | 28.7 | 33.9 | 17.4 | 20.6 | 24.0 | 29.3 |
| Explore topics on your own, even though it was not | | | | | | | | | | |
| required for a class | 28.5 | 28.7 | 35.1 | 33.0 | 38.6 | 43.2 | 30.6 | 29.9 | 34.3 | 42.6 |
| Accept mistakes as part of the learning process | 52.9 | 49.9 | 54.4 | 50.8 | 53.2 | 55.7 | 50.0 | 48.9 | 51.4 | 56.2 |
| Seek feedback on your academic work | 44.0 | 44.1 | 50.9 | 47.9 | 53.8 | 59.7 | 47.0 | 43.7 | 48.5 | 60.1 |
| Take notes during class | 63.9 | 63.8 | 67.7 | 68.1 | 73.1 | 75.4 | 64.4 | 65.3 | 69.4 | 72.5 |
| Work with other students on class assignments | 55.1 | 55.7 | 57.5 | 55.9 | 56.8 | 59.9 | 48.7 | 50.4 | 52.3 | 56.1 |

2009 CIRP Freshman Survey
Weighted National Norms—Public/Private Universities and Nonsectarian 4-year Colleges by Selectivity

| | F | ublic Universitie | !S | Pri | ivate Univers | ities | Pri | vate/Nonsectar | ian 4-year Co | olleges |
|--|------|-------------------|------|--------|---------------|-----------|------|----------------|---------------|-----------|
| | Low | Medium | High | Medium | High | Very High | Low | Medium | High | Very High |
| Your probable career occupation: | | | | | | | | | | |
| Accountant or actuary | 3.4 | 2.2 | 1.9 | 2.6 | 2.2 | 1.2 | 2.3 | 2.5 | 3.2 | 0.7 |
| Actor or entertainer | 0.8 | 0.8 | 0.9 | 1.3 | 1.3 | 1.0 | 1.1 | 3.1 | 1.7 | 1.0 |
| Architect or urban planner | 0.9 | 1.0 | 1.4 | 0.7 | 0.8 | 1.0 | 0.5 | 0.4 | 1.5 | 0.9 |
| Artist | 1.5 | 1.5 | 1.0 | 1.5 | 0.8 | 0.5 | 16.7 | 14.1 | 9.6 | 3.0 |
| Business (clerical) | 0.6 | 0.7 | 0.5 | 0.6 | 0.5 | 0.4 | 0.9 | 0.7 | 0.6 | 0.3 |
| Business executive (management, administrator) | 6.5 | 7.2 | 6.7 | 7.5 | 9.2 | 11.8 | 7.4 | 5.7 | 6.3 | 7.4 |
| Business owner or proprietor | 3.0 | 2.5 | 2.1 | 2.5 | 2.9 | 2.6 | 4.1 | 3.4 | 2.8 | 2.4 |
| Business salesperson or buyer | 0.9 | 1.2 | 0.6 | 0.8 | 0.7 | 0.3 | 1.0 | 0.7 | 0.6 | 0.4 |
| Clergy (minister, priest) | 0.0 | 0.0 | 0.0 | 0.1 | 0.2 | 0.1 | 0.1 | 0.1 | 0.1 | 0.1 |
| Clergy (other religious) | 0.0 | 0.0 | 0.0 | 0.0 | 0.2 | 0.1 | 0.1 | 0.0 | 0.1 | 0.0 |
| Clinical psychologist | 1.4 | 1.1 | 1.1 | 1.4 | 1.4 | 0.9 | 1.5 | 1.2 | 1.2 | 1.6 |
| College administrator/staff | 0.0 | 0.1 | 0.0 | 0.0 | 0.0 | 0.1 | 0.1 | 0.0 | 0.1 | 0.1 |
| | | | | | | | | | | |
| College teacher | 0.3 | 0.4 | 0.5 | 0.2 | 0.6 | 1.0 | 0.4 | 0.2 | 0.6 | 1.4 |
| Computer programmer or analyst | 1.9 | 2.0 | 2.1 | 1.8 | 1.0 | 0.8 | 2.3 | 0.9 | 1.5 | 0.7 |
| Conservationist or forester | 0.3 | 0.5 | 0.3 | 0.1 | 0.1 | 0.2 | 0.3 | 0.5 | 0.4 | 0.7 |
| Dentist (including orthodontist) | 1.7 | 1.1 | 1.6 | 1.8 | 1.7 | 8.0 | 0.7 | 0.6 | 0.7 | 0.6 |
| Dietitian or nutritionist | 0.7 | 1.0 | 0.6 | 0.3 | 0.2 | 0.2 | 0.3 | 0.2 | 0.2 | 0.2 |
| Engineer | 8.8 | 14.2 | 15.7 | 12.1 | 6.3 | 9.9 | 1.5 | 3.0 | 7.7 | 3.5 |
| Farmer or rancher | 0.2 | 0.8 | 0.2 | 0.1 | 0.2 | 0.3 | 0.0 | 0.7 | 0.2 | 0.3 |
| Foreign service worker (including diplomat) | 0.3 | 0.6 | 0.9 | 0.9 | 2.8 | 2.7 | 0.4 | 0.4 | 1.1 | 3.4 |
| Homemaker (full-time) | 0.0 | 0.0 | 0.1 | 0.1 | 0.1 | 0.0 | 0.0 | 0.0 | 0.1 | 0.1 |
| Interior decorator (including designer) | 0.2 | 0.4 | 0.3 | 0.4 | 0.1 | 0.1 | 1.4 | 0.3 | 1.0 | 0.1 |
| Lab technician or hygienist | 0.3 | 0.2 | 0.1 | 0.1 | 0.1 | 0.1 | 0.0 | 0.2 | 0.2 | 0.1 |
| Law enforcement officer | 1.0 | 0.7 | 0.2 | 0.6 | 0.2 | 0.1 | 2.2 | 1.8 | 0.5 | 0.2 |
| Lawyer (attorney) or judge | 3.5 | 2.6 | 4.5 | 5.4 | 7.4 | 7.7 | 4.0 | 2.6 | 3.1 | 5.9 |
| Military service (career) | 0.9 | 0.7 | 0.7 | 0.8 | 0.9 | 0.3 | 0.4 | 1.1 | 0.4 | 0.2 |
| Musician (performer, composer) | 1.3 | 1.3 | 0.9 | 1.4 | 1.1 | 0.7 | 1.2 | 0.5 | 1.3 | 1.3 |
| Nurse | 6.6 | 3.0 | 2.1 | 3.1 | 2.5 | 1.2 | 2.5 | 6.0 | 1.7 | 0.3 |
| Optometrist | 0.6 | 0.2 | 0.5 | 0.4 | 0.2 | 0.2 | 0.1 | 0.3 | 0.3 | 0.5 |
| Pharmacist | 2.6 | 0.9 | 2.6 | 6.4 | 1.2 | 0.3 | 0.1 | 3.5 | 4.0 | 0.1 |
| Physician | 7.8 | 4.4 | 12.5 | 9.1 | 13.7 | 17.1 | 2.8 | 2.8 | 5.2 | 9.0 |
| Policymaker/Government | 0.8 | 0.8 | 1.3 | 1.0 | 2.8 | 3.2 | 0.4 | 0.4 | 0.9 | 2.8 |
| | 0.8 | 0.8 | | 0.2 | 2.6 0.1 | 0.1 | 0.4 | 0.4 | 0.9 | 0.2 |
| School counselor | | | 0.1 | | | | | | | |
| School principal or superintendent | 0.0 | 0.0 | 0.0 | 0.1 | 0.0 | 0.0 | 0.1 | 0.0 | 0.0 | 0.0 |
| Scientific researcher | 1.5 | 2.2 | 3.2 | 1.5 | 2.7 | 4.3 | 0.8 | 2.4 | 2.3 | 5.0 |
| Social, welfare, or recreation worker | 1.4 | 0.8 | 0.6 | 0.5 | 0.6 | 0.3 | 1.0 | 0.8 | 0.7 | 0.8 |
| Therapist (physical, occupational, speech) | 4.0 | 4.0 | 2.2 | 2.5 | 1.7 | 0.5 | 3.1 | 1.7 | 3.1 | 1.4 |
| Teacher or administrator (elementary) | 2.4 | 2.6 | 1.2 | 2.1 | 1.2 | 0.6 | 3.5 | 3.2 | 2.7 | 1.0 |
| Teacher or administrator (secondary) | 3.7 | 3.6 | 2.0 | 2.1 | 1.7 | 1.1 | 3.1 | 3.5 | 3.1 | 2.8 |
| Veterinarian | 1.0 | 2.4 | 1.1 | 0.6 | 0.5 | 0.8 | 0.7 | 2.8 | 1.7 | 0.7 |
| Writer or journalist | 1.8 | 4.0 | 2.1 | 2.6 | 3.5 | 3.4 | 2.0 | 2.7 | 2.5 | 4.5 |
| Skilled trades | 0.3 | 0.2 | 0.1 | 0.2 | 0.2 | 0.2 | 0.3 | 0.3 | 0.2 | 0.1 |
| Laborer (unskilled) | 0.2 | 0.5 | 0.3 | 0.2 | 0.1 | 0.0 | 0.3 | 0.3 | 0.2 | 0.1 |
| Semi-skilled worker | 0.2 | 0.3 | 0.2 | 0.1 | 0.2 | 0.1 | 0.2 | 0.1 | 0.2 | 0.2 |
| Unemployed | 1.6 | 0.7 | 1.2 | 1.4 | 1.1 | 0.7 | 2.2 | 1.7 | 1.3 | 0.7 |
| Other | 9.5 | 8.9 | 6.4 | 9.1 | 6.5 | 3.4 | 13.9 | 11.3 | 9.0 | 5.4 |
| Undecided | 13.1 | 15.2 | 15.5 | 11.8 | 16.6 | 17.5 | 11.4 | 10.6 | 13.9 | 28.1 |

2009 CIRP Freshman Survey
Weighted National Norms—Public/Private Universities and Nonsectarian 4-year Colleges by Selectivity

| | Р | ublic Universitie | es . | Pri | vate Universi | ities | Pri | vate/Nonsectar | ian 4-year C | olleges |
|--|------|-------------------|------|--------|---------------|-----------|------|----------------|--------------|-----------|
| | Low | Medium | High | Medium | High | Very High | Low | Medium | High | Very High |
| Your father's occupation: | | | | | | | | | | |
| Accountant or actuary | 2.6 | 3.2 | 3.3 | 3.5 | 4.0 | 3.6 | 1.8 | 2.4 | 2.7 | 2.5 |
| Actor or entertainer | 0.1 | 0.0 | 0.1 | 0.2 | 0.1 | 0.1 | 0.4 | 0.1 | 0.1 | 0.1 |
| Architect or urban planner | 0.9 | 1.1 | 1.2 | 1.1 | 1.1 | 1.1 | 0.9 | 1.1 | 1.3 | 1.6 |
| Artist | 0.3 | 0.3 | 0.3 | 0.3 | 0.3 | 0.3 | 1.0 | 1.1 | 0.9 | 1.0 |
| Business (clerical) | 1.6 | 1.4 | 1.3 | 1.3 | 1.2 | 1.2 | 2.0 | 1.7 | 1.5 | 1.2 |
| Business executive (management, administrator) | 8.1 | 12.0 | 12.6 | 11.1 | 15.8 | 17.9 | 8.6 | 10.4 | 12.2 | 15.5 |
| Business owner or proprietor | 8.5 | 7.9 | 9.1 | 9.9 | 10.7 | 9.6 | 9.2 | 11.2 | 9.9 | 9.1 |
| Business salesperson or buyer | 4.5 | 5.9 | 4.6 | 4.7 | 4.3 | 4.1 | 4.1 | 4.7 | 4.3 | 3.5 |
| Clergy (minister, priest) | 0.5 | 0.4 | 0.5 | 0.4 | 8.0 | 0.6 | 0.7 | 0.3 | 0.6 | 0.5 |
| Clergy (other religious) | 0.1 | 0.0 | 0.1 | 0.1 | 0.1 | 0.1 | 0.1 | 0.1 | 0.2 | 0.1 |
| Clinical psychologist | 0.1 | 0.1 | 0.2 | 0.1 | 0.2 | 0.3 | 0.1 | 0.1 | 0.1 | 0.4 |
| College administrator/staff | 0.2 | 0.3 | 0.3 | 0.4 | 0.4 | 0.5 | 0.4 | 0.2 | 0.4 | 0.7 |
| College teacher | 0.4 | 0.5 | 0.9 | 0.6 | 0.9 | 2.0 | 0.6 | 0.4 | 0.7 | 2.5 |
| Computer programmer or analyst | 3.6 | 4.4 | 4.2 | 3.5 | 3.4 | 4.0 | 3.2 | 3.0 | 3.5 | 4.0 |
| Conservationist or forester | 0.2 | 0.1 | 0.1 | 0.1 | 0.1 | 0.1 | 0.3 | 0.1 | 0.1 | 0.4 |
| Dentist (including orthodontist) | 0.5 | 0.5 | 0.8 | 0.9 | 1.2 | 1.1 | 0.3 | 0.4 | 0.5 | 0.7 |
| Dietitian or nutritionist | 0.1 | 0.1 | 0.1 | 0.1 | 0.1 | 0.1 | 0.2 | 0.2 | 0.1 | 0.1 |
| Engineer | 8.8 | 10.1 | 12.1 | 8.7 | 8.3 | 9.0 | 7.0 | 6.2 | 8.8 | 6.1 |
| Farmer or rancher | 2.1 | 3.0 | 0.5 | 0.6 | 0.7 | 0.4 | 0.7 | 0.6 | 0.8 | 0.6 |
| Foreign service worker (including diplomat) | 0.0 | 0.0 | 0.1 | 0.1 | 0.2 | 0.2 | 0.1 | 0.2 | 0.1 | 0.3 |
| Homemaker (full-time) | 0.3 | 0.3 | 0.3 | 0.2 | 0.3 | 0.2 | 0.6 | 0.3 | 0.3 | 0.3 |
| Interior decorator (including designer) | 0.0 | 0.0 | 0.0 | 0.1 | 0.1 | 0.0 | 0.0 | 0.0 | 0.0 | 0.1 |
| Lab technician or hygienist | 0.5 | 0.3 | 0.3 | 0.3 | 0.3 | 0.2 | 0.3 | 0.2 | 0.3 | 0.1 |
| Law enforcement officer | 1.7 | 1.5 | 1.1 | 1.8 | 1.1 | 0.7 | 2.2 | 2.6 | 1.4 | 0.6 |
| Lawyer (attorney) or judge | 1.2 | 1.8 | 3.5 | 2.3 | 5.6 | 7.5 | 1.4 | 1.9 | 2.6 | 8.0 |
| Military service (career) | 1.3 | 1.2 | 1.5 | 0.9 | 1.1 | 0.6 | 2.1 | 1.7 | 1.1 | 0.5 |
| Musician (performer, composer) | 0.1 | 0.2 | 0.2 | 0.2 | 0.2 | 0.2 | 0.3 | 0.3 | 0.4 | 0.4 |
| Nurse | 0.8 | 0.6 | 0.5 | 0.4 | 0.3 | 0.3 | 0.5 | 0.7 | 0.5 | 0.3 |
| Optometrist | 0.1 | 0.1 | 0.2 | 0.1 | 0.2 | 0.1 | 0.1 | 0.1 | 0.1 | 0.1 |
| Pharmacist | 0.6 | 0.4 | 0.5 | 0.7 | 0.4 | 0.4 | 0.1 | 0.4 | 0.7 | 0.3 |
| Physician | 1.2 | 1.5 | 3.9 | 3.1 | 5.5 | 9.3 | 0.8 | 1.4 | 2.4 | 7.0 |
| Policymaker/Government | 0.5 | 0.6 | 0.8 | 0.7 | 0.8 | 0.8 | 0.9 | 0.8 | 0.9 | 1.1 |
| School counselor | 0.1 | 0.1 | 0.1 | 0.0 | 0.1 | 0.0 | 0.1 | 0.0 | 0.1 | 0.1 |
| School principal or superintendent | 0.1 | 0.2 | 0.1 | 0.2 | 0.2 | 0.2 | 0.2 | 0.1 | 0.2 | 0.2 |
| Scientific researcher | 0.6 | 0.7 | 1.3 | 0.8 | 1.2 | 2.4 | 0.5 | 0.6 | 0.7 | 2.1 |
| Social, welfare, or recreation worker | 0.4 | 0.5 | 0.4 | 0.6 | 0.5 | 0.4 | 0.5 | 0.6 | 0.6 | 0.6 |
| Therapist (physical, occupational, speech) | 0.3 | 0.3 | 0.3 | 0.4 | 0.4 | 0.2 | 0.4 | 0.3 | 0.3 | 0.4 |
| Teacher or administrator (elementary) | 0.7 | 0.7 | 0.6 | 0.7 | 0.6 | 0.5 | 0.3 | 0.7 | 0.9 | 0.8 |
| Teacher or administrator (secondary) | 1.4 | 1.9 | 1.7 | 1.6 | 1.5 | 1.6 | 1.6 | 1.5 | 2.1 | 2.3 |
| Veterinarian | 0.2 | 0.3 | 0.2 | 0.1 | 0.1 | 0.2 | 0.1 | 0.2 | 0.2 | 0.2 |
| Writer or journalist | 0.2 | 0.3 | 0.4 | 0.4 | 0.6 | 0.7 | 0.2 | 0.4 | 0.4 | 1.1 |
| Skilled trades | 5.8 | 7.2 | 4.8 | 6.8 | 4.3 | 3.0 | 8.4 | 7.8 | 7.1 | 3.5 |
| Laborer (unskilled) | 4.7 | 3.0 | 2.3 | 2.7 | 1.5 | 1.1 | 3.1 | 3.0 | 2.6 | 1.1 |
| Semi-skilled worker | 4.5 | 2.8 | 2.4 | 2.6 | 1.6 | 1.3 | 2.4 | 2.8 | 2.3 | 1.6 |
| Unemployed | 5.5 | 3.7 | 3.6 | 4.1 | 2.8 | 2.4 | 5.8 | 4.5 | 4.0 | 3.1 |
| Other | 24.5 | 18.8 | 16.4 | 20.7 | 14.9 | 9.4 | 25.5 | 22.4 | 19.1 | 12.9 |

2009 CIRP Freshman Survey
Weighted National Norms—Public/Private Universities and Nonsectarian 4-year Colleges by Selectivity

| Vour mather's occupation: | | F | ublic Universitie | !S | Pri | vate Univers | ities | Pri | ivate/Nonsectar | ian 4-year Co | olleges |
|--|--|------|-------------------|------|--------|--------------|-----------|------|-----------------|---------------|-----------|
| Accountant or actuary Actor or entertainer 0.0 0.0 0.0 0.0 0.0 0.1 0.1 0.1 0.1 0.1 | | Low | Medium | High | Medium | High | Very High | Low | Medium | High | Very High |
| Actinet or nutbrainer 0.0 | Your <u>mother's</u> occupation: | | | | | | | | | | |
| Architet or urban planner 0.2 0.2 0.4 0.2 0.3 0.5 0.2 0.2 0.4 1.5 Business (circia) 8.3 9 4.3 3.4 4.1 4.0 2.9 4.0 4.5 3.4 Business exwertive (management, administrator) 5.1 5.7 5.7 6.1 6.9 6.1 6.3 5.5 6.2 Business sowner or proprietor 3.3 2.8 3.4 3.5 3.9 3.3 3.5 3.7 3.7 3. Business sowner or proprietor 3.3 2.8 3.4 3.5 3.9 1.9 1.9 1.9 2.1 2.6 2.3 Clery (minister, priest) 0.1 0.1 0.1 0.1 0.1 0.1 0.1 0.1 0.1 0.1 | Accountant or actuary | | 5.6 | | | | | | | | 3.8 |
| Arist 0.4 0.7 0.7 0.5 0.8 0.9 1.3 1.2 1.6 Business (clerical) 3.9 4.3 3.4 4.1 4.0 2.9 4.0 4.5 3.4 Business executive (management, administrator) 5.1 5.7 5.7 6.1 6.9 6.1 6.3 5.5 6.2 Business some or proprietor 3.3 2.8 3.4 3.5 3.9 3.3 3.5 3.7 3.7 Business salesperson or buyer 2.3 2.9 2.2 2.3 1.9 1.9 2.1 2.6 2.3 Business sometry 0.1 0. | Actor or entertainer | 0.0 | 0.0 | 0.0 | 0.1 | 0.1 | 0.1 | 0.1 | | 0.1 | 0.1 |
| Business exercitive (nanagement, administrator) 5.1 5.7 5.7 6.1 6.9 6.1 6.3 5.5 6.2 Business owner or proprietor 3.3 2.8 3.4 3.5 3.9 3.3 3.5 3.7 3.7 Business savener or proprietor 2.3 2.9 2.2 2.3 1.9 1.9 1.9 2.1 2.6 2.3 2.9 Clery (inhister, priest) 0.1 0.1 0.1 0.1 0.1 0.1 0.1 0.1 0.1 0.1 | Architect or urban planner | 0.2 | 0.2 | 0.4 | 0.2 | 0.3 | 0.5 | 0.2 | 0.2 | 0.4 | 0.7 |
| Business executive (management, administrator) 5.1 5.7 5.7 5.7 6.1 6.9 6.1 6.3 5.5 6.2 Business owner or proprietor 3.3 2.8 3.4 3.5 3.9 3.3 3.5 3.7 3.7 3.7 3.7 3.7 3.7 | Artist | 0.4 | 0.7 | 0.7 | 0.5 | 8.0 | 0.9 | 1.3 | 1.2 | 1.6 | 1.8 |
| Business owner or proprietor 3.3 2.8 3.4 3.5 3.9 3.3 3.5 3.7 3.7 3.7 subsiness salesperson or buyer 2.3 2.9 2.2 2.3 1.9 1.9 2.1 2.6 2.3 1.9 1.9 2.1 2.1 2.6 2.3 1.9 1.9 2.1 2.1 2.6 2.3 1.9 1.9 2.1 2.1 2.6 2.3 1.9 1.9 2.1 2.1 2.6 2.3 1.9 1.9 2.1 2.1 2.6 2.3 1.9 1.9 2.1 2.1 2.6 2.3 1.9 1.9 2.1 2.1 2.6 2.3 1.9 1.9 2.1 2.1 2.1 2.1 2.1 2.1 2.1 2.1 2.1 2.1 | Business (clerical) | | | | 4.1 | 4.0 | 2.9 | | 4.5 | | 2.3 |
| Business owner or proprietion 3.3 2.8 3.4 3.5 3.9 3.3 3.5 3.7 3.7 3.7 subsiness salespers on or buyer 2.3 2.9 2.2 2.3 1.9 1.9 2.1 2.6 6.23 3.7 clerty (minister, priest) 0.1 0.1 0.1 0.1 0.1 0.1 0.1 0.1 0.1 0.1 | Business executive (management, administrator) | 5.1 | 5.7 | 5.7 | 6.1 | 6.9 | 6.1 | 6.3 | 5.5 | 6.2 | 6.4 |
| Clergy (minister, priest) | | | | | 3.5 | 3.9 | | | | | 3.0 |
| Clergy (minister, priest) | | 2.3 | 2.9 | 2.2 | 2.3 | 1.9 | 1.9 | 2.1 | | 2.3 | 1.9 |
| Clergy (other religious) | | | | | | | | | | | 0.2 |
| Clinical psychologist | Cleray (other religious) | | | | | | | | | | 0.2 |
| College eadministrator/staff | | | | | | | | | | | 0.6 |
| College teacher | | | | | | | | | | | 1.1 |
| Computer programmer or analyst | | | | | | | | | | | 1.9 |
| Conservationist or forester | | | | | | | | | | | 1.5 |
| Dentist (including orthodontist) | Conservationist or forester | | | | | | | | | | 0.2 |
| Dietitian or nutritionist | | | | | | | | | | | 0.4 |
| Engineer 1.0 0.9 1.9 1.0 1.2 1.8 0.6 0.5 0.9 7 1.5 1.0 1.2 1.8 0.6 0.5 0.9 7 1.5 1.0 1.2 1.8 0.6 0.5 0.9 7 1.5 1.0 1.0 1.0 1.0 1.0 1.0 1.0 1.0 1.0 1.0 | | | | | | | | | | | 0.4 |
| Farmer or rancher Foreign service worker (including diplomat) | | | | | | | | | 0.2 | | 1.0 |
| Foreign service worker (including diplomat) 10 | | | | | | | | | 0.3 | | 0.2 |
| Homémaker (full-time) | | | | | | | | | | | 0.2 |
| Interior decorator (including designer) 0.3 0.4 0.5 0.8 0.8 0.8 0.9 0.7 0.7 0.5 1.0 0.7 0.6 1.0 0.3 0.3 0.2 0.2 0.2 0.2 0.1 0.3 0.3 0.2 0.2 0.2 0.2 0.2 0.1 0.3 0.3 0.2 0.2 0.2 0.2 0.2 0.1 0.3 0.3 0.2 0.2 0.2 0.2 0.2 0.2 | | | | | | | | | | | |
| Lab technician or hygienist O.8 O.8 O.8 O.9 O.7 O.7 O.7 O.7 O.5 O.7 O.7 O.7 | | | | | | | | | | | 12.3 |
| Law enforcement officer 0.4 0.2 0.2 0.2 0.2 0.1 0.3 0.3 0.3 0.3 0.3 Lawyer (attorney) or judge 0.5 0.7 1.5 1.1 2.6 3.7 0.7 0.6 1.0 4 Military service (career) 0.1 0.2 0.2 0.2 0.1 0.0 0.3 0.2 0.2 0.2 0.2 Musician (performer, composer) 0.1 0.1 0.1 0.2 0.1 0.3 0.3 0.3 0.2 0.2 0.2 0.2 0.2 Musician (performer, composer) 0.1 0.1 0.1 0.2 0.1 0.1 0.3 0.3 0.3 0.2 0.2 0.2 0.2 0.2 0.2 0.2 0.2 0.2 0.2 | | | | | | | | | | | 0.7 |
| Lawyer (attorney) or judge | | | | | | 0.7 | | | | | 0.4 |
| Military service (career) 0.1 0.2 0.2 0.2 0.1 0.0 0.3 0.2 0.2 0.2 0.2 0.1 0.1 0.0 0.3 0.2 0.2 0.2 0.2 0.2 0.1 0.1 0.1 0.2 0.1 0.3 0.3 0.3 0.2 0.2 0.2 0.2 0.2 0.2 0.2 0.2 0.2 0.2 | | | | | | | | | | | 0.2 |
| Musicián (performer, composer) 0.1 0.1 0.2 0.1 0.3 0.3 0.2 0.2 0.2 Nurse 7.9 9.8 7.0 8.3 7.2 5.8 8.9 8.9 7.4 9.8 Optometrist 0.1 0.1 0.2 0.1 0.1 0.1 0.3 0.3 0.2 0.9 Pharmacist 0.5 0.5 0.7 0.9 0.6 0.8 0.6 0.6 0.5 0.5 Physician 0.6 0.7 1.5 1.4 2.1 4.0 0.5 0.4 1.1 <td></td> <td>4.4</td> | | | | | | | | | | | 4.4 |
| Nurse 7.9 9.8 7.0 8.3 7.2 5.8 8.9 8.9 7.4 9.5 9.5 9.5 9.5 9.5 9.5 9.5 9.5 9.5 9.5 | | | | | | | | | | | 0.0 |
| Optometrist 0.1 0.1 0.2 0.1 0.1 0.2 0.1 0.1 0.3 0.3 0.2 0.2 Pharmacist 0.5 0.5 0.5 0.5 0.7 0.9 0.6 0.8 0.6 0.6 0.5 0.9 Physician 0.6 0.7 1.5 1.4 2.1 4.0 0.5 0.4 1.1 1.0 Policymaker/Government 0.5 0.4 0.5 0.5 0.5 0.5 0.6 0.7 | | | | | | 0.3 | | | | | 0.4 |
| Pharmacist 0.5 0.5 0.7 0.9 0.6 0.8 0.6 0.6 0.5 0.6 Physician 0.6 0.7 1.5 1.4 2.1 4.0 0.5 0.4 1.1 3 Policymaker/Government 0.5 0.4 0.5 0.5 0.5 0.5 0.6 0.7 0.6 0.7 School counselor 0.2 0.3 0.3 0.4 0.4 0.4 0.5 0.6 0.7 0.6 0.7 School principal or superintendent 0.1 0.2 0.2 0.2 0.3 0.2 0.3 0.2 0.2 0.2 0.3 0.2 0.2 0.4 0.5 0.8< | | | | | | | | | | | 5.1 |
| Physician Policymaker/Government 0.6 0.7 1.5 1.4 2.1 4.0 0.5 0.4 1.1 2.1 Policymaker/Government 0.5 0.4 0.5 0.5 0.5 0.5 0.5 0.5 0.6 0.7 0.7 0.7 0.7 0.7 0.7 0.7 0.7 0.7 0.7 | | | | | | | | | | | 0.1 |
| Policymaker/Government 0.5 0.4 0.5 0.5 0.5 0.6 0.7 0.6 0.7 School counselor 0.2 0.3 0.3 0.3 0.4 0.4 0.4 0.5 0.4 0.5 School principal or superintendent 0.1 0.2 0.2 0.2 0.2 0.2 0.2 0.2 0.2 0.2 0.2 0.2 0.2 0.2 0.2 0.2 0.2 0.2 0.2 0.2 0.3 0.4 0.5 0.4 0.5 0.4 0.5 0.4 0.5 0.4 0.5 0.4 0.5 0.4 0.5 0.4 0.5 0.4 0.5 0.4 0.5 0.4 0.5 0.4 0.5 0.4 0.5 0.4 0.5 0.4 0.5 0.4 0.5 0.3 0.2 0.2 0.2 0.3 0.5 0.7 0.5 0.7 1.8 1.7 1.6 1.8 1.7 1.6 1.8 1.7 | Pharmacist | | | | 0.9 | | | | | 0.5 | 0.4 |
| School counselor 0.2 0.3 0.3 0.3 0.4 0.4 0.4 0.5 0.4 0.5 School principal or superintendent 0.1 0.2 0.2 0.2 0.3 0.2 0.2 0.2 0.2 0.2 0.3 0.2 0.2 0.3 0.4 0.5 0.3 0.3 0.4 0.5 0.3 0.2 0.2 0.2 0.2 0.2 0.2 0.3 0.2 0.2 0.2 0.3 0.4 0.5 0.3 0.4 0.5 0.3 0.2 0.3 0.5 0.7 0.5 0.7 1.8 1.8 1.7 1.6 1.8 1.7 1.6 1.8 1.7 1.6 1.4 1.7 1.8 1.7 1.8 1.7 1.8 1.7 <td></td> <td>3.4</td> | | | | | | | | | | | 3.4 |
| School principal or superintendent 0.1 0.2 0.2 0.2 0.3 0.2 0.2 0.2 0.3 0.3 0.4 0.5 0.7 1.8 0.3 0.3 0.4 0.4 0.5 0.7 1.8 0.3 0.3 0.4 0.4 0.5 0.7 1.8 0.3 0.3 0.4 0.4 0.5 0.7 1.8 0.3 0.3 0.4 0.4 0.5 0.7 1.8 0.3 0.3 0.4 0.4 0.4 0.5 0.7 1.8 0.3 0.3 0.4 0.4 0.6 1.6 1.7 1.8 1.7 1.6 1.6 1.7 1.8 1.7 1.6 1.6 1.7 1.8 1.7 1.6 1.4 1.7 1.8 1.7 1.6 1.4 1.7 1.8 1.7 1.6 1.4 1.7 1.8 1.7 1.6 1.4 1.7 1.8 1.7 1.8 1.7 1.8 1.7 1.8 < | Policymaker/Government | | | | | | 0.5 | | | 0.6 | 0.7 |
| Scientific researcher 0.3 0.5 0.7 0.5 0.7 1.8 0.3 0.3 0.4 Social, welfare, or recreation worker 1.6 1.7 1.6 1.8 1.7 1.6 1.6 1.7 1.8 2.7 Therapist (physical, occupational, speech) 1.1 1.9 1.8 1.8 1.7 1.6 1.4 1.7 1.8 2.7 Teacher or administrator (elementary) 6.1 9.3 7.5 7.5 7.3 5.9 8.1 7.0 7.6 7.6 7.6 7.7 7.8 7.9 8.1 7.0 7.6 7.6 7.7 7.5 7.3 5.9 8.1 7.0 7.6 7.7 7.6 7.7 7.8 7.9 8.1 7.0 7.6 7.6 7.7 7.3 5.9 8.1 7.0 7.6 7.8 7.2 7.3 4.4 3.3 4.3 4.0 3.5 4.7 3.7 4.4 3.3 4.3 4.0 4.0 | School counselor | 0.2 | | | | | | | | | 0.4 |
| Social, welfare, or recreation worker 1.6 1.7 1.6 1.8 1.7 1.6 1.6 1.7 1.8 2.7 Therapist (physical, occupational, speech) 1.1 1.9 1.8 1.8 1.7 1.6 1.4 1.7 1.8 2.7 Teacher or administrator (elementary) 6.1 9.3 7.5 7.5 7.3 5.9 8.1 7.0 7.6 7.6 7.5 7.3 5.9 8.1 7.0 7.6 7.6 7.7 7.3 5.9 8.1 7.0 7.6 7.6 7.7 7.3 5.9 8.1 7.0 7.6 7.6 7.7 7.3 5.9 8.1 7.0 7.6 7.6 7.2 7.3 5.9 8.1 7.0 7.6 7.2 7.2 7.0 7.6 7.3 5.9 8.1 7.0 7.6 7.2 7.2 7.2 7.2 7.2 7.2 7.2 7.2 7.2 7.2 7.2 7.2 7.2 7.2 | School principal or superintendent | 0.1 | | 0.2 | | 0.3 | 0.2 | | | 0.3 | 0.3 |
| Therapist (physical, occupational, speech) 1.1 1.9 1.8 1.8 1.7 1.6 1.4 1.7 1.8 7.0 7.6 7.5 7.3 7.5 7.3 7.5 7.3 7.5 7.3 7.5 7.5 | | 0.3 | | 0.7 | 0.5 | 0.7 | 1.8 | 0.3 | | 0.4 | 1.0 |
| Therapist (physical, occupational, speech) 1.1 1.9 1.8 1.8 1.7 1.6 1.4 1.7 1.8 7.0 7.6 7.5 7.3 7.5 7.3 7.5 7.3 7.5 7.3 7.5 7.3 7.5 7.3 7.5 7.3 7.5 7.3 7.5 7.3 7.5 7.3 7.5 7.3 7.6 7.6 7.7 7.8 7.8 7.9 7.9 7.9 7.9 7.9 | Social, welfare, or recreation worker | 1.6 | 1.7 | 1.6 | 1.8 | 1.7 | 1.6 | 1.6 | 1.7 | 1.8 | 2.3 |
| Teacher or administrator (elementary) 6.1 9.3 7.5 7.5 7.5 7.5 7.3 5.9 8.1 7.0 7.6 7.6 7.7 7.7 7.7 7.7 7.7 7.7 7.7 7.7 | | 1.1 | 1.9 | 1.8 | 1.8 | 1.7 | 1.6 | 1.4 | 1.7 | 1.8 | 2.2 |
| Teacher or administrator (secondary) 2.8 4.3 4.0 3.5 4.7 3.7 4.4 3.3 4.3 4.3 Veterinarian 0.1 0.1 0.1 0.1 0.1 0.1 0.1 0.2 0.1 0.1 0.2 0.1 Writer or journalist 0.2 0.4 0.5 0.3 0.8 1.2 0.3 0.5 0.5 Skilled trades 1.5 1.3 1.4 1.3 0.9 0.9 1.2 1.2 1.4 0.1 Laborer (unskilled) 2.9 1.4 1.5 1.5 0.7 0.7 0.7 1.5 1.3 1.4 Semi-skilled worker 2.7 2.0 1.9 1.7 1.0 1.0 1.2 1.3 1.5 0.0 Unemployed 9.5 6.3 7.6 7.9 7.3 6.8 8.7 8.1 7.6 | Teacher or administrator (elementary) | 6.1 | | 7.5 | | | 5.9 | 8.1 | | 7.6 | 7.1 |
| Veterinarian 0.1 0.1 0.1 0.1 0.1 0.1 0.2 0.1 0.1 0.2 0.2 Writer or journalist 0.2 0.4 0.5 0.3 0.8 1.2 0.3 0.5 0.5 0.5 Skilled trades 1.5 1.3 1.4 1.3 0.9 0.9 1.2 1.2 1.4 0.0 Laborer (unskilled) 2.9 1.4 1.5 1.5 0.7 0.7 1.5 1.3 1.4 0.0 Semi-skilled worker 2.7 2.0 1.9 1.7 1.0 1.0 1.2 1.3 1.5 0.0 Unemployed 9.5 6.3 7.6 7.9 7.3 6.8 8.7 8.1 7.6 6.8 | | | | | 3.5 | | 3.7 | 4.4 | | | 4.5 |
| Writer or journalist 0.2 0.4 0.5 0.3 0.8 1.2 0.3 0.5 0.5 0.5 Skilled trades 1.5 1.3 1.4 1.3 0.9 0.9 1.2 1.2 1.4 0.6 Laborer (unskilled) 2.9 1.4 1.5 1.5 0.7 0.7 1.5 1.3 1.4 0.6 Semi-skilled worker 2.7 2.0 1.9 1.7 1.0 1.0 1.2 1.3 1.5 0.6 Unemployed 9.5 6.3 7.6 7.9 7.3 6.8 8.7 8.1 7.6 0.6 | | | | | | | | | | | 0.2 |
| Skilled trades 1.5 1.3 1.4 1.3 0.9 0.9 1.2 1.2 1.4 0.9 Laborer (unskilled) 2.9 1.4 1.5 1.5 0.7 0.7 1.5 1.3 1.4 0.9 Semi-skilled worker 2.7 2.0 1.9 1.7 1.0 1.0 1.2 1.3 1.5 0.9 Unemployed 9.5 6.3 7.6 7.9 7.3 6.8 8.7 8.1 7.6 0.9 | | | | | | | | | 0.5 | 0.5 | 1.5 |
| Laborer (unskilled) 2.9 1.4 1.5 1.5 0.7 0.7 1.5 1.3 1.4 0 5emi-skilled worker 2.7 2.0 1.9 1.7 1.0 1.0 1.0 1.2 1.3 1.5 0 1.5 0.7 0.7 0.7 1.5 1.3 1.4 0 1.5 0 1.5 0.7 0.7 0.7 1.5 1.3 1.4 0 1.5 0 | | | | | | | | | | | 0.8 |
| Semi-skilled worker 2.7 2.0 1.9 1.7 1.0 1.0 1.2 1.3 1.5 0 Unemployed 9.5 6.3 7.6 7.9 7.3 6.8 8.7 8.1 7.6 6.8 | | | | | | | | | | | 0.8 |
| Unemployed 9.5 6.3 7.6 7.9 7.3 6.8 8.7 8.1 7.6 6 | | | | | | | | | | | 0.9 |
| | | | 2.0 6.3 | | | | | | | | 6.7 |
| Other 762 777 192 715 160 115 755 750 717 17 | Other | 26.3 | 22.7 | 18.3 | 21.5 | 16.0 | 11.5 | 25.5 | 25.9 | 21.7 | 15.4 |

2009 CIRP Freshman Survey
Weighted National Norms—Public/Private Universities and Nonsectarian 4-year Colleges by Selectivity

| | P | ublic Universitie | !S | Pri | ivate Univers | ities | Pri | ivate/Nonsectar | ian 4-year C | olleges |
|---|------|-------------------|-------|--------|---------------|-----------|------|-----------------|--------------|-----------|
| | Low | Medium | High | Medium | High | Very High | Low | Medium | High | Very High |
| Race/Ethnicity—mark all that apply | | | | | | | | | | |
| (total may add to more than 100%) | | | | | | | | | | |
| American Indian/Alaska Native | 2.1 | 1.8 | 1.4 | 1.7 | 1.7 | 1.2 | 3.0 | 2.3 | 2.8 | 1.9 |
| Asian American/Asian | 17.7 | 4.4 | 20.9 | 15.0 | 11.3 | 22.8 | 3.6 | 7.6 | 7.9 | 12.9 |
| Native Hawaiian/Pacific Islander | 2.1 | 0.4 | 1.1 | 1.6 | 1.0 | 0.6 | 1.0 | 0.8 | 0.7 | 8.0 |
| African American/Black | 11.1 | 4.4 | 4.4 | 9.1 | 5.7 | 6.7 | 25.9 | 8.6 | 7.1 | 5.3 |
| Mexican American/Chicano | 14.0 | 1.0 | 5.8 | 4.3 | 5.4 | 2.7 | 1.9 | 1.2 | 2.7 | 2.7 |
| Puerto Rican | 1.0 | 0.7 | 1.0 | 2.3 | 1.4 | 1.5 | 2.0 | 2.8 | 1.6 | 1.0 |
| Other Latino | 4.4 | 1.5 | 4.4 | 5.1 | 4.7 | 5.1 | 3.8 | 5.0 | 3.9 | 4.1 |
| White/Caucasian | 56.1 | 90.7 | 67.7 | 68.3 | 76.2 | 67.0 | 67.8 | 78.9 | 81.7 | 79.7 |
| Other | 3.2 | 1.8 | 3.5 | 4.5 | 3.7 | 3.2 | 3.8 | 4.4 | 3.6 | 4.4 |
| Student "agree strongly" or "agree somewhat": | | | | | | | | | | |
| There is too much concern in the courts for the rights of | | | | | | | | | | |
| criminals | 57.5 | 54.2 | 52.4 | 52.9 | 50.0 | 45.8 | 53.4 | 58.5 | 54.8 | 37.4 |
| Abortion should be legal | 55.7 | 63.2 | 65.0 | 62.4 | 57.7 | 69.3 | 63.4 | 62.5 | 60.5 | 82.6 |
| Marijuana should be legalized | 40.0 | 51.9 | 47.7 | 46.5 | 44.5 | 49.7 | 50.7 | 48.4 | 47.0 | 61.9 |
| Racial discrimination is no longer a major problem | | | | | | | | | | |
| in America | 21.7 | 24.3 | 22.9 | 21.3 | 22.1 | 21.4 | 22.7 | 23.8 | 21.5 | 15.7 |
| Realistically, an individual can do little to bring about | | | | | | | | | | |
| changes in our society | 29.3 | 26.1 | 23.5 | 25.4 | 20.7 | 21.6 | 33.5 | 29.9 | 26.2 | 21.3 |
| Same-sex couples should have the right to legal | | | | | | | | | | |
| marital status | 63.8 | 70.8 | 69.4 | 70.9 | 66.2 | 74.3 | 67.0 | 72.0 | 68.7 | 85.7 |
| Only volunteers should serve in the armed forces | 61.9 | 63.4 | 64.9 | 65.1 | 66.2 | 72.6 | 64.2 | 63.4 | 65.7 | 75.8 |
| Dissent is a critical component of the political process | 56.2 | 62.5 | 70.8 | 63.2 | 73.1 | 84.1 | 56.3 | 57.9 | 61.1 | 79.8 |
| Colleges have the right to ban extreme speakers from | | | | | | | | | | |
| campus | 39.1 | 41.1 | 38.6 | 37.1 | 43.6 | 42.6 | 40.6 | 40.0 | 38.7 | 34.6 |
| Students from disadvantaged social backgrounds | | | | | | | | | | |
| should be given preferential treatment in college | | | | | | | | | | |
| admissions | 40.5 | 32.3 | 32.6 | 34.5 | 32.9 | 32.9 | 43.7 | 39.5 | 36.3 | 40.9 |
| Colleges should prohibit racist/sexist speech | | | | | | | | | | |
| on campus | 67.2 | 68.8 | 67.3 | 69.0 | 70.2 | 70.2 | 67.5 | 70.7 | 69.9 | 69.3 |
| How would you characterize your political views? | | | | | | | | | | |
| Far left | 2.1 | 2.8 | 2.7 | 3.2 | 3.3 | 3.2 | 3.3 | 3.0 | 3.1 | 7.5 |
| Liberal | 29.3 | 30.3 | 34.9 | 34.6 | 31.9 | 39.0 | 29.1 | 29.4 | 32.1 | 52.3 |
| Middle-of-the-road | 47.3 | 45.2 | 40.0 | 42.0 | 36.9 | 36.2 | 52.1 | 49.4 | 42.1 | 28.3 |
| Conservative | 19.6 | 19.9 | 20.9 | 18.5 | 25.9 | 20.2 | 13.5 | 16.8 | 20.9 | 11.1 |
| Far right | 1.9 | 1.8 | 1.5 | 1.7 | 1.9 | 1.2 | 1.9 | 1.4 | 1.7 | 0.8 |
| The following reasons were "very important" in | | | | | | | | | | |
| deciding to go to college: | | | | | | | | | | |
| My parents wanted me to go | 46.7 | 40.4 | 38.1 | 39.4 | 38.4 | 37.8 | 42.0 | 40.1 | 38.3 | 34.6 |
| To be able to get a better job | 86.7 | 85.2 | 83.4 | 86.2 | 81.5 | 81.6 | 83.9 | 83.1 | 83.3 | 71.9 |
| To gain a general education and appreciation of ideas | 70.1 | 65.8 | 73.6 | 70.7 | 77.2 | 82.1 | 71.0 | 69.5 | 72.1 | 84.4 |
| To make me a more cultured person | 49.3 | 47.1 | 56.2 | 54.1 | 62.9 | 67.1 | 54.3 | 52.3 | 54.4 | 69.6 |
| To be able to make more money | 76.7 | 74.9 | 69.7 | 74.7 | 66.1 | 64.6 | 76.3 | 71.9 | 68.4 | 52.7 |
| To learn more about things that interest me | 82.0 | 81.9 | 84.5 | 81.4 | 86.7 | 88.1 | 82.4 | 83.0 | 85.4 | 91.1 |
| .5 .5a.ii more about amigs that interest me | 52.0 | 01.5 | 0 1.3 | J | 55.7 | 55.1 | 02.7 | 55.0 | 55.7 | 2111 |

2009 CIRP Freshman Survey
Weighted National Norms—Public/Private Universities and Nonsectarian 4-year Colleges by Selectivity

| | F | ublic Universiti | es | Pr | ivate Univers | ities | Pri | vate/Nonsectar | ian 4-year C | olleges |
|--|---|---|--|---|---|---|--|---|---|---|
| | Low | Medium | High | Medium | High | Very High | Low | Medium | High | Very High |
| DURING YOUR LAST YEAR IN HIGH SCHOOL, HOW MUCH TIME DID YOU SPEND DURING A TYPICAL WEEK DOING THE FOLLOWING ACTIVITIES? | | | | | | | | | | |
| Studying/homework None Less than one hour 1 to 2 hours 3 to 5 hours 6 to 10 hours 11 to 15 hours 16 to 20 hours Over 20 hours | 1.9 11.4 25.0 31.3 18.3 6.8 3.1 2.3 | 2.6 14.8 24.6 29.1 17.7 6.5 2.9 1.7 | 1.5 8.1 17.0 27.0 23.6 11.9 6.2 4.8 | 2.3 10.8 19.7 26.7 20.8 10.4 5.3 3.9 | 1.2 6.6 14.6 24.9 23.9 14.0 8.4 6.3 | 0.9 3.3 8.1 18.3 24.4 19.5 13.3 12.1 | 3.1 16.7 25.0 26.5 16.7 6.5 3.2 2.3 | 2.8 14.5 24.5 29.4 17.4 6.2 3.1 2.2 | 2.0 9.9 20.3 27.3 21.6 9.7 5.3 3.9 | 0.5 3.2 9.1 20.7 25.7 19.2 12.4 9.2 |
| Socializing with friends None Less than one hour 1 to 2 hours 3 to 5 hours 6 to 10 hours 11 to 15 hours 16 to 20 hours Over 20 hours | 0.5 1.8 9.4 23.0 25.7 16.9 9.5 | 0.3 1.0 4.9 17.4 26.7 20.6 12.3 16.9 | 0.3 1.3 6.9 21.6 29.7 18.3 9.9 | 0.4 1.3 6.0 18.7 26.5 18.6 11.7 | 0.3 1.2 5.9 19.4 29.2 20.1 11.3 12.7 | 0.3 1.0 5.6 20.1 32.7 19.9 10.2 10.3 | 0.9 1.9 6.7 18.6 23.3 17.5 12.1 18.9 | 0.5 1.3 6.2 17.8 24.7 18.3 11.7 | 0.2 1.4 7.1 20.3 26.2 18.9 10.8 15.1 | 0.2 1.2 5.5 18.5 30.2 20.9 11.8 11.6 |
| Talking with teachers outside of class None Less than one hour 1 to 2 hours 3 to 5 hours 6 to 10 hours 11 to 15 hours 16 to 20 hours Over 20 hours | 10.9 44.0 29.5 10.6 3.1 1.0 0.5 | 10.8 48.0 29.4 8.9 1.9 0.6 0.2 | 9.2 43.4 32.3 11.2 2.6 0.7 0.2 0.3 | 9.8 42.1 31.1 11.5 3.3 1.2 0.4 0.6 | 6.5 37.0 35.6 14.4 4.3 1.3 0.4 0.4 | 5.3 36.7 38.2 14.7 3.6 0.9 0.3 | 10.9 38.3 30.6 12.7 4.2 1.9 0.5 | 10.8 40.8 30.2 12.7 3.5 1.1 0.4 0.5 | 8.0 39.6 33.0 13.3 3.9 1.3 0.5 | 4.6 34.6 38.4 16.8 3.8 1.0 0.4 0.3 |
| Exercise or sports None Less than one hour 1 to 2 hours 3 to 5 hours 6 to 10 hours 11 to 15 hours 16 to 20 hours Over 20 hours | 6.0 10.1 17.2 19.4 18.7 12.4 6.5 9.7 | 3.6 7.5 13.6 18.5 20.7 16.4 9.9 9.8 | 4.0 8.3 15.4 20.0 20.8 14.8 8.1 8.6 | 4.1 7.7 15.0 20.8 19.4 14.0 8.6 10.6 | 3.4 7.7 14.2 20.4 20.6 15.1 8.8 9.8 | 2.8 6.7 13.1 20.1 22.3 16.9 9.1 8.9 | 6.2 10.5 14.1 17.2 15.5 13.5 8.0 14.9 | 6.1 8.7 15.0 17.6 16.6 13.5 8.8 13.7 | 5.0 9.8 14.4 17.7 17.9 14.2 9.2 11.9 | 3.2 7.4 12.5 18.3 20.7 18.3 10.1 9.6 |
| Partying None Less than one hour 1 to 2 hours 3 to 5 hours 6 to 10 hours 11 to 15 hours 16 to 20 hours Over 20 hours | 34.1 16.9 18.1 16.4 8.3 3.2 1.5 | 27.7 14.7 16.7 19.9 12.7 5.0 1.9 | 30.3 17.8 18.8 18.3 9.1 3.3 1.2 | 26.5 14.9 17.8 20.0 11.8 4.9 1.9 2.3 | 30.4 15.9 18.2 18.8 10.5 3.5 1.3 | 27.5 16.8 19.2 21.2 10.0 3.1 1.0 | 27.4 13.7 16.1 20.1 11.6 5.1 2.5 3.5 | 26.4 14.9 15.7 19.0 13.1 5.3 2.6 3.0 | 32.3 15.8 16.5 17.7 9.9 4.3 1.8 | 29.1 16.8 18.1 20.2 10.5 3.3 1.1 |

2009 CIRP Freshman Survey
Weighted National Norms—Public/Private Universities and Nonsectarian 4-year Colleges by Selectivity

| | P | ublic Universitie | es | Pr | ivate Univers | ities | Pri | ivate/Nonsectar | ian 4-year C | olleges |
|---|------|-------------------|------|--------|---------------|-----------|------|-----------------|--------------|-----------|
| | Low | Medium | High | Medium | High | Very High | Low | Medium | High | Very High |
| DURING YOUR LAST YEAR IN HIGH SCHOOL, HOW MUCH TIME DID YOU SPEND DURING A TYPICAL WEEK DOING THE FOLLOWING ACTIVITIES? | | | | | | | | | | |
| Working (for pay) | | | | | | | | | | |
| None | 44.1 | 26.2 | 45.8 | 39.6 | 44.6 | 54.7 | 35.7 | 32.3 | 39.3 | 53.4 |
| Less than one hour | 3.1 | 2.7 | 3.9 | 3.0 | 4.1 | 4.8 | 2.4 | 3.0 | 3.5 | 4.8 |
| 1 to 2 hours | 4.1 | 3.5 | 5.6 | 4.4 | 6.2 | 7.5 | 4.6 | 4.1 | 5.1 | 7.0 |
| 3 to 5 hours | 7.1 | 7.8 | 8.9 | 7.8 | 9.6 | 9.9 | 7.1 | 8.2 | 8.2 | 10.0 |
| 6 to 10 hours | 10.5 | 14.9 | 12.1 | 12.2 | 12.0 | 10.3 | 11.2 | 12.5 | 12.4 | 10.1 |
| 11 to 15 hours | 10.9 | 16.8 | 10.2 | 12.4 | 10.2 | 6.4 | 12.0 | 13.6 | 10.9 | 6.4 |
| 16 to 20 hours | 10.0 | 15.3 | 7.7 | 10.5 | 7.4 | 3.7 | 12.0 | 13.2 | 10.1 | 4.5 |
| Over 20 hours | 10.3 | 12.8 | 5.9 | 10.1 | 6.0 | 2.7 | 15.1 | 13.0 | 10.4 | 3.8 |
| Volunteer work | | | | | | | | | | |
| None | 29.7 | 29.9 | 18.1 | 24.9 | 16.2 | 14.5 | 32.3 | 31.1 | 26.1 | 21.1 |
| Less than one hour | 21.2 | 25.9 | 22.4 | 21.0 | 21.1 | 20.0 | 20.1 | 20.5 | 22.2 | 22.3 |
| 1 to 2 hours | 23.5 | 24.6 | 29.0 | 25.4 | 29.9 | 31.9 | 21.1 | 22.3 | 24.8 | 29.1 |
| 3 to 5 hours | 14.4 | 12.1 | 18.5 | 16.4 | 19.1 | 21.4 | 12.9 | 13.5 | 14.5 | 16.9 |
| 6 to 10 hours | 5.6 | 4.3 | 6.9 | 6.5 | 7.9 | 7.6 | 6.5 | 6.4 | 6.4 | 6.1 |
| 11 to 15 hours | 2.3 | 1.3 | 2.4 | 2.4 | 3.0 | 2.3 | 2.5 | 2.4 | 2.4 | 2.0 |
| 16 to 20 hours | 1.2 | 0.7 | 1.0 | 1.3 | 1.1 | 0.8 | 1.5 | 1.4 | 1.3 | 1.0 |
| Over 20 hours | 2.1 | 1.1 | 1.8 | 2.1 | 1.7 | 1.3 | 3.0 | 2.4 | 2.3 | 1.4 |
| Student clubs/groups | | | | | | | | | | |
| None | 30.5 | 31.0 | 16.4 | 21.9 | 14.1 | 8.5 | 36.4 | 31.0 | 26.3 | 17.8 |
| Less than one hour | 15.9 | 16.9 | 15.2 | 13.8 | 13.4 | 10.0 | 12.1 | 14.6 | 13.9 | 13.1 |
| 1 to 2 hours | 23.1 | 24.8 | 29.6 | 26.5 | 27.8 | 28.3 | 21.2 | 22.9 | 25.9 | 28.6 |
| 3 to 5 hours | 16.1 | 15.4 | 21.4 | 20.0 | 23.6 | 28.6 | 15.5 | 16.0 | 18.0 | 22.4 |
| 6 to 10 hours | 7.3 | 6.6 | 9.6 | 9.3 | 11.0 | 13.6 | 7.3 | 7.6 | 8.1 | 10.0 |
| 11 to 15 hours | 3.1 | 2.6 | 3.9 | 3.9 | 4.8 | 5.5 | 3.3 | 3.5 | 3.8 | 4.2 |
| 16 to 20 hours | 1.5 | 1.3 | 1.8 | 1.8 | 2.2 | 2.5 | 1.7 | 2.2 | 1.6 | 1.9 |
| Over 20 hours | 2.5 | 1.5 | 2.1 | 2.8 | 3.1 | 2.9 | 2.6 | 2.2 | 2.3 | 2.1 |
| Watching TV | | | | | | | | | | |
| None | 7.0 | 5.6 | 8.2 | 6.9 | 7.3 | 9.8 | 5.9 | 7.6 | 8.5 | 12.5 |
| Less than one hour | 15.9 | 15.4 | 15.7 | 13.9 | 13.9 | 15.2 | 14.2 | 14.7 | 14.1 | 16.2 |
| 1 to 2 hours | 26.1 | 25.5 | 25.0 | 23.5 | 23.7 | 23.7 | 24.6 | 23.4 | 24.1 | 23.6 |
| 3 to 5 hours | 27.2 | 27.9 | 27.5 | 27.4 | 28.7 | 28.1 | 24.9 | 25.5 | 27.7 | 26.9 |
| 6 to 10 hours | 13.9 | 16.0 | 14.6 | 16.3 | 16.2 | 15.3 | 15.7 | 16.2 | 14.7 | 13.9 |
| 11 to 15 hours | 5.0 | 5.5 | 4.9 | 6.1 | 5.4 | 4.8 | 6.6 | 6.4 | 6.0 | 4.1 |
| 16 to 20 hours | 2.0 | 1.9 | 1.9 | 2.5 | 2.4 | 1.5 | 2.9 | 3.2 | 2.3 | 1.5 |
| Over 20 hours | 3.0 | 2.2 | 2.2 | 3.4 | 2.4 | 1.6 | 5.0 | 3.0 | 2.6 | 1.3 |

2009 CIRP Freshman Survey
Weighted National Norms—Public/Private Universities and Nonsectarian 4-year Colleges by Selectivity

| | P | ublic Universitie | es | Pr | ivate Univers | ities | Pri | vate/Nonsectar | ian 4-year C | olleges |
|--|--|--|--|--|--|--|--|--|--|--|
| | Low | Medium | High | Medium | High | Very High | Low | Medium | High | Very High |
| DURING YOUR LAST YEAR IN HIGH SCHOOL, HOW MUCH TIME DID YOU SPEND DURING A TYPICAL WEEK DOING THE FOLLOWING ACTIVITIES? | | | | | | | | | | |
| Household/childcare duties None Less than one hour 1 to 2 hours 3 to 5 hours 6 to 10 hours 11 to 15 hours 16 to 20 hours Over 20 hours | 18.9 20.0 30.2 18.6 6.9 2.4 1.0 | 19.2 23.6 31.6 17.9 4.9 1.6 0.6 | 19.0 23.9 31.8 17.1 5.2 1.6 0.6 0.8 | 19.7 20.4 31.0 18.5 6.0 2.2 1.0 | 18.4 22.5 30.9 19.1 5.8 1.9 0.6 0.7 | 22.0 24.6 31.9 15.6 3.8 1.1 0.4 0.6 | 23.4 17.9 26.5 18.9 6.5 3.2 1.4 2.3 | 21.5 19.8 28.8 17.8 6.9 2.4 1.3 | 21.3 20.3 29.2 18.6 6.4 2.1 0.9 1.2 | 24.3 23.7 30.3 15.7 4.0 1.1 0.3 0.5 |
| Reading for pleasure None Less than one hour 1 to 2 hours 3 to 5 hours 6 to 10 hours 11 to 15 hours 16 to 20 hours Over 20 hours | 26.8 24.1 22.8 14.5 7.0 2.4 1.2 | 27.2 25.3 22.3 15.0 6.3 2.1 0.8 1.0 | 21.1 26.1 26.0 16.4 6.5 2.2 0.7 0.8 | 24.5 23.2 23.6 16.0 7.4 2.6 1.1 | 16.5 23.3 26.9 19.7 8.4 2.8 1.1 | 17.1 25.6 28.1 18.6 7.1 2.0 0.7 0.8 | 30.4 21.4 21.1 13.4 6.8 3.0 1.6 2.3 | 27.5 22.3 21.5 15.4 7.7 2.8 1.3 1.5 | 24.1 21.0 23.4 17.0 8.0 3.9 1.2 | 13.9 22.5 28.2 21.5 8.9 2.9 1.1 1.0 |
| Playing video/computer games None Less than one hour 1 to 2 hours 3 to 5 hours 6 to 10 hours 11 to 15 hours 16 to 20 hours Over 20 hours | 39.4 18.4 16.2 12.6 6.7 3.0 1.6 2.1 | 40.0 20.4 14.7 12.3 6.8 2.8 1.2 | 42.2 19.4 15.1 12.1 6.1 2.5 1.1 | 40.6 18.7 15.5 11.6 6.6 3.4 1.5 2.1 | 43.4 19.4 15.1 11.1 6.1 2.5 1.0 | 46.6 19.3 14.2 11.0 5.3 2.0 0.7 1.0 | 34.5 19.9 16.1 12.9 7.3 4.0 2.1 3.3 | 38.5 19.5 15.2 12.3 7.3 3.7 1.7 | 40.0 19.3 15.4 12.2 6.5 3.4 1.3 | 49.8 17.6 13.5 10.5 4.8 2.1 0.9 0.8 |
| Online social networks (MySpace, Facebook, etc.) None Less than one hour 1 to 2 hours 3 to 5 hours 6 to 10 hours 11 to 15 hours 16 to 20 hours Over 20 hours | 10.9 21.9 27.2 21.6 9.8 4.2 1.8 2.5 | 7.1 19.8 29.8 25.4 10.6 3.7 1.7 | 7.4 18.9 29.4 25.5 11.0 3.9 1.8 2.2 | 6.8 16.7 27.3 24.9 13.0 5.3 2.5 3.5 | 6.2 16.2 28.0 27.6 12.3 4.9 2.2 2.5 | 5.2 15.6 29.1 29.1 13.3 4.2 1.7 | 7.8 15.9 24.9 23.3 12.9 6.5 3.5 5.3 | 7.1 16.5 24.9 24.0 13.8 5.7 3.2 4.7 | 6.9 16.4 27.5 25.2 13.3 5.2 2.2 | 5.9 15.7 29.8 28.7 12.2 4.3 1.6 1.7 |
| The following reasons were "very important" in deciding to go to this particular college: My parents wanted me to come here My relatives wanted me to come here My teacher advised me This college has a very good academic reputation This college has a good reputation for its social activities | 18.8 7.1 7.0 50.5 | 15.0 4.8 5.1 60.2 46.9 | 17.0 6.1 6.3 79.3 | 17.9 6.0 6.0 69.3 35.2 | 17.0 6.5 6.6 77.5 | 17.6 6.6 7.5 89.3 43.2 | 20.7 9.5 11.1 60.3 | 16.7 6.1 8.4 61.4 34.6 | 17.4 5.6 8.7 71.0 | 13.0 3.6 7.8 79.2 38.7 |
| I was offered financial assistance | 40.9 | 36.6 | 30.6 | 62.1 | 53.9 | 35.6 | 56.9 | 55.8 | 63.8 | 44.2 |

2009 CIRP Freshman Survey
Weighted National Norms—Public/Private Universities and Nonsectarian 4-year Colleges by Selectivity

| _ | P | ublic Universitie | es | Pri | vate Univers | ities | Pri | ivate/Nonsectar | ian 4-year C | olleges |
|---|------|-------------------|------|--------|--------------|-----------|------|-----------------|--------------|-----------|
| | Low | Medium | High | Medium | High | Very High | Low | Medium | High | Very High |
| The following reasons were "very important" in | | | | | | | | | | |
| deciding to go to this particular college: The cost of attending this college | 45.1 | 46.1 | 35.1 | 34.8 | 27.6 | 22.5 | 32.7 | 33.5 | 31.3 | 23.6 |
| High school soupsolor advised me | 9.8 | 7.2 | 7.9 | 9.6 | | 10.9 | 11.8 | 33.5 9.9 | | 12.3 |
| High school counselor advised me | | | | | 9.9 | | | | 10.6 | 6.5 |
| Private college counselor advised me | 2.7 | 1.5 | 2.6 | 4.0 | 4.8 | 4.9 | 5.3 | 4.4 | 4.9 | |
| I wanted to live near home | 23.1 | 15.1 | 12.2 | 19.8 | 11.3 | 5.8 | 19.3 | 22.3 | 15.9 | 7.0 |
| Not offered aid by first choice | 8.9 | 10.0 | 8.0 | 11.5 | 9.0 | 4.0 | 9.2 | 8.2 | 8.8 | 5.8 |
| Could not afford first choice | 12.6 | 15.6 | 10.6 | 12.1 | 8.3 | 3.8 | 10.5 | 9.9 | 9.6 | 5.7 |
| This college's graduates gain admission to top | 20.5 | 20.4 | 40.0 | 42.5 | 40.7 | 64.0 | 22.2 | 22.0 | 40.6 | 45.4 |
| graduate/professional schools | 29.5 | 28.4 | 49.2 | 42.5 | 48.7 | 61.8 | 32.3 | 32.0 | 42.6 | 45.1 |
| This college's graduates get good jobs | 49.2 | 55.4 | 66.3 | 68.3 | 65.6 | 73.7 | 58.1 | 61.5 | 67.5 | 55.1 |
| I was attracted by the religious affiliation/orientation | | | | | | | | | | |
| of the college | 3.2 | 1.9 | 2.9 | 8.8 | 21.2 | 9.8 | 6.7 | 3.3 | 6.8 | 2.1 |
| I wanted to go to a school about the size of this | | | | | | | | | | |
| college | 29.0 | 35.2 | 29.3 | 42.0 | 50.1 | 40.4 | 45.3 | 48.3 | 47.5 | 58.0 |
| Rankings in national magazines | 13.1 | 15.4 | 36.3 | 20.2 | 30.9 | 45.9 | 19.1 | 13.4 | 21.1 | 27.1 |
| Information from a website | 16.3 | 14.2 | 21.8 | 20.3 | 23.8 | 28.6 | 25.8 | 23.6 | 23.0 | 24.8 |
| I was admitted through an Early Action or Early | | | | | | | | | | |
| Decision program | 8.0 | 9.5 | 13.9 | 17.6 | 21.9 | 30.4 | 11.8 | 14.2 | 14.6 | 32.1 |
| The athletic department recruited me | 4.0 | 3.1 | 3.1 | 5.2 | 5.3 | 6.6 | 17.7 | 11.1 | 14.8 | 16.6 |
| A visit to the campus | 30.5 | 40.7 | 36.9 | 41.7 | 51.5 | 50.0 | 47.9 | 46.5 | 53.2 | 59.9 |
| Ability to take online courses | 3.1 | 1.7 | 1.9 | 2.3 | 2.0 | 1.2 | 3.1 | 2.3 | 2.0 | 0.7 |
| Your probable field of study: | | | | | | | | | | |
| Arts and Humanities | | | | | | | | | | |
| Art, fine and applied | 2.0 | 2.2 | 1.3 | 1.9 | 1.1 | 0.6 | 17.0 | 16.7 | 12.1 | 3.8 |
| English (language and literature) | 1.5 | 1.7 | 1.8 | 1.3 | 2.4 | 2.5 | 1.7 | 0.7 | 2.2 | 5.6 |
| History | 1.2 | 1.2 | 1.0 | 0.9 | 1.9 | 1.8 | 1.3 | 0.7 | 1.4 | 3.1 |
| Journalism | 1.0 | 3.0 | 0.9 | 1.7 | 2.1 | 1.7 | 1.0 | 1.8 | 1.0 | 0.9 |
| Language and Literature (except English) | 0.6 | 0.9 | 0.7 | 0.6 | 0.8 | 1.3 | 0.1 | 0.1 | 0.7 | 2.0 |
| Music | 1.2 | 1.3 | 1.0 | 1.6 | 1.1 | 0.8 | 0.9 | 0.4 | 1.3 | 1.4 |
| Philosophy | 0.3 | 0.2 | 0.3 | 0.3 | 0.5 | 0.6 | 0.1 | 0.2 | 0.4 | 1.3 |
| Speech | 0.1 | 0.2 | 0.1 | 0.1 | 0.1 | 0.0 | 0.0 | 0.1 | 0.0 | 0.1 |
| Theater or Drama | 0.7 | 0.7 | 0.7 | 0.9 | 1.1 | 1.0 | 1.3 | 2.3 | 1.7 | 1.0 |
| Theology or Religion | 0.0 | 0.1 | 0.0 | 0.1 | 0.3 | 0.2 | 0.0 | 0.0 | 0.2 | 0.2 |
| Other Arts and Humanities | 1.4 | 0.9 | 0.9 | 1.5 | 1.2 | 0.8 | 2.9 | 3.1 | 2.7 | 1.2 |
| | 1 | 0.5 | 0.5 | 1.5 | 1.2 | 0.0 | 2.5 | 5.1 | 2.7 | 1.2 |
| Biological Science | 0.1 | 4.0 | 0.1 | 6.7 | 0.2 | 0.1 | 4.7 | 2.0 | 4.1 | C 4 |
| Biology (general) | 8.1 | 4.0 | 8.1 | 6.7 | 8.2 | 8.1 | 4.7 | 3.0 | 4.1 | 6.4 |
| Biochemistry or Biophysics | 2.8 | 0.9 | 2.9 | 1.3 | 2.1 | 2.5 | 0.6 | 0.5 | 1.5 | 2.3 |
| Botany | 0.1 | 0.1 | 0.1 | 0.0 | 0.0 | 0.0 | 0.0 | 0.1 | 0.0 | 0.1 |
| Environmental Science | 0.5 | 0.8 | 1.0 | 0.5 | 0.8 | 0.8 | 0.7 | 0.9 | 1.3 | 2.9 |
| Marine (Life) Science | 0.1 | 0.3 | 0.4 | 0.4 | 0.2 | 0.2 | 0.1 | 1.2 | 0.5 | 0.4 |
| Microbiology or Bacteriology | 0.3 | 0.4 | 0.8 | 0.2 | 0.3 | 0.4 | 0.0 | 0.1 | 0.2 | 0.4 |
| Zoology | 0.3 | 0.7 | 0.6 | 0.1 | 0.1 | 0.2 | 0.2 | 1.3 | 0.5 | 0.4 |
| Other Biological Science | 1.1 | 0.8 | 1.5 | 0.3 | 0.9 | 1.6 | 0.2 | 1.4 | 0.4 | 1.1 |

2009 CIRP Freshman Survey
Weighted National Norms—Public/Private Universities and Nonsectarian 4-year Colleges by Selectivity

| | Р | ublic Universitie | es . | Pri | vate Universi | ties | Pri | vate/Nonsectar | ian 4-year Co | olleges |
|---|------------|-------------------|------------|------------|---------------|------------|------------|----------------|---------------|------------|
| | Low | Medium | High | Medium | High | Very High | Low | Medium | High | Very High |
| Your probable field of study (continued): | | | | | | | | | | |
| Business | | | | | | | | | | |
| Accounting | 3.6 | 2.1 | 1.7 | 2.6 | 2.4 | 1.0 | 2.1 | 2.5 | 2.5 | 0.5 |
| Business Administration (general) | 4.9 | 2.4 | 2.2 | 3.2 | 2.9 | 2.2 | 5.6 | 2.7 | 2.5 | 2.2 |
| Finance | 1.1 | 1.6 | 2.1 | 1.9 | 3.6 | 4.5 | 0.8 | 1.2 | 1.6 | 1.4 |
| International Business | 0.8 | 0.9 | 1.4 | 2.0 | 2.5 | 2.3 | 0.5 | 1.8 | 2.8 | 2.1 |
| Marketing | 2.6 | 3.1 | 2.0 | 2.9 | 3.2 | 1.8 | 3.4 | 1.8 | 2.4 | 1.3 |
| Management | 2.5 | 4.0 | 2.2 | 2.7 | 2.2 | 2.3 | 6.1 | 4.1 | 2.3 | 1.9 |
| Secretarial Studies | 0.0 0.8 | 0.0 1.4 | 0.0 | 0.0 1.3 | 0.0 1.2 | 0.0 0.8 | 0.0 1.8 | 0.0 1.8 | 0.0 0.7 | 0.0 0.6 |
| Other Business | 0.8 | 1.4 | 0.8 | 1.3 | 1.2 | 0.8 | 1.8 | 1.8 | 0.7 | 0.6 |
| Education | 0.1 | 0.1 | 0.1 | 0.0 | 0.1 | 0.1 | 0.3 | 0.1 | 0.1 | 0.1 |
| Business Education Elementary Education | 0.1 2.2 | 0.1 2.3 | 0.1 0.9 | 0.0 1.8 | 0.1 1.0 | 0.1 0.5 | 0.2 3.2 | 0.1 3.1 | 0.1 2.4 | 0.1 0.5 |
| Music or Art Education | 0.4 | 0.5 | 0.9 | 0.3 | 0.2 | 0.5 | 0.7 | 0.3 | 0.6 | 0.5 |
| Physical Education or Recreation | 0.4 | 0.3 | 0.2 | 0.3 | 0.2 | 0.0 | 1.7 | 0.2 | 0.0 | 0.2 |
| Secondary Education | 1.3 | 1.9 | 0.1 | 1.4 | 0.7 | 0.5 | 1.2 | 2.6 | 1.7 | 0.7 |
| Special Education | 0.2 | 0.5 | 0.2 | 0.4 | 0.1 | 0.1 | 0.4 | 0.3 | 0.2 | 0.1 |
| Other Education | 0.3 | 0.3 | 0.2 | 0.1 | 0.2 | 0.1 | 0.3 | 0.1 | 0.2 | 0.0 |
| Engineering | | | | | | • | | | | |
| Aeronautical or Astronautical Engineering | 0.4 | 1.4 | 2.1 | 0.8 | 0.1 | 0.5 | 0.7 | 0.0 | 0.3 | 0.1 |
| Civil Engineering | 1.0 | 2.8 | 2.0 | 2.6 | 0.9 | 1.1 | 0.4 | 0.1 | 0.5 | 0.6 |
| Chemical Engineering | 1.2 | 2.1 | 2.2 | 1.1 | 1.3 | 2.8 | 0.1 | 0.1 | 0.7 | 0.4 |
| Computer Engineering | 1.4 | 1.8 | 1.9 | 1.4 | 0.8 | 1.0 | 0.7 | 0.2 | 0.9 | 0.4 |
| Electrical or Electronic Engineering | 1.5 | 1.3 | 2.3 | 1.3 | 0.8 | 1.2 | 0.1 | 0.6 | 1.0 | 0.3 |
| Industrial Engineering | 0.2 | 0.4 | 0.7 | 0.2 | 0.0 | 0.4 | 0.0 | 0.0 | 0.2 | 0.0 |
| Mechanical Engineering | 3.4 | 4.1 | 3.9 | 3.8 | 2.3 | 2.7 | 0.3 | 1.8 | 3.2 | 0.9 |
| Other Engineering | 1.6 | 2.5 | 4.3 | 3.0 | 1.9 | 4.9 | 0.2 | 0.6 | 1.6 | 8.0 |
| Physical Science | | | | | | | | | | |
| Astronomy | 0.1 | 0.2 | 0.1 | 0.0 | 0.1 | 0.2 | 0.0 | 0.1 | 0.1 | 0.2 |
| Atmospheric Science (incl. Meteorology) | 0.4 | 0.3 | 0.1 | 0.0 | 0.1 | 0.1 | 0.0 | 0.0 | 0.0 | 0.0 |
| Chemistry | 1.1 | 1.0 | 1.5 | 1.5 | 1.4 | 2.3 | 0.5 | 1.2 | 1.1 | 1.8 |
| Earth Science Marine Science (incl. Oceanography) | 0.2 0.0 | 0.2 0.0 | 0.2 0.1 | 0.0 0.2 | 0.2 0.1 | 0.1 0.0 | 0.1 0.0 | 0.1 0.6 | 0.2 0.2 | 0.5 0.1 |
| Mathematics | 0.0 | 0.0 | 1.2 | 0.2 | 1.2 | 1.8 | 0.0 | 0.8 | 1.0 | 2.0 |
| Physics | 0.7 | 0.4 | 0.9 | 0.7 | 1.0 | 1.4 | 0.3 | 0.5 | 0.8 | 1.8 |
| Other Physical Science | 0.4 | 0.4 | 0.3 | 0.0 | 0.2 | 0.2 | 0.2 | 0.4 | 0.2 | 0.2 |
| Professional | 0.5 | 0.2 | 0.5 | 0.2 | 0.2 | 0.2 | 0.1 | 0.1 | 0.2 | 0.2 |
| Architecture or Urban Planning | 0.9 | 0.8 | 1.3 | 0.4 | 0.7 | 0.9 | 0.3 | 0.3 | 1.3 | 0.5 |
| Family & Consumer Sciences | 0.4 | 0.2 | 0.1 | 0.1 | 0.5 | 0.0 | 0.0 | 0.1 | 0.0 | 0.0 |
| Health Technology (medical, dental, laboratory) | 0.6 | 0.4 | 0.5 | 0.6 | 0.5 | 0.4 | 0.3 | 0.5 | 0.3 | 0.3 |
| Library or Archival Science | 0.2 | 0.1 | 0.1 | 0.1 | 0.0 | 0.0 | 0.0 | 0.1 | 0.1 | 0.0 |
| Medicine, Dentistry, Veterinary Medicine | 3.5 | 4.0 | 5.5 | 4.5 | 6.6 | 7.3 | 1.5 | 3.2 | 3.9 | 4.4 |
| Nursing | 6.3 | 3.1 | 2.1 | 3.2 | 2.4 | 1.2 | 2.5 | 6.5 | 1.8 | 0.1 |
| Pharmacy | 1.0 | 0.4 | 1.6 | 6.0 | 8.0 | 0.1 | 0.1 | 3.3 | 3.6 | 0.1 |
| Therapy (occupational, physical, speech) | 3.1 | 2.8 | 1.4 | 1.6 | 0.9 | 0.2 | 2.1 | 1.0 | 2.5 | 0.5 |
| Other Professional | 0.6 | 8.0 | 0.4 | 2.5 | 0.5 | 0.3 | 0.6 | 0.8 | 0.6 | 0.3 |

2009 CIRP Freshman Survey
Weighted National Norms—Public/Private Universities and Nonsectarian 4-year Colleges by Selectivity

| Your probable field of study (continued): Social Science Anthropology Economics Ethnic Studies Geography | 0.4 0.5 0.0 | 0.5 0.3 | High | Medium | High | Very High | Low | Medium | High | Very High |
|--|-------------------|------------|------|--------|------|-----------|------|--------|------|-----------|
| Social Science Anthropology Economics Ethnic Studies Geography | 0.5 0.0 | 0.5 | | | | | | | | |
| Anthropology Economics Ethnic Studies Geography | 0.5 0.0 | 0.5 | | | | | | | | |
| Anthropology Economics Ethnic Studies Geography | 0.5 0.0 | 0.5 | | | | | | | | |
| Economics Ethnic Studies Geography | 0.5 0.0 | 0.3 | 0.6 | 0.5 | 0.8 | 0.7 | 0.4 | 0.0 | 0.6 | 1.6 |
| Geography | | | 1.0 | 0.4 | 1.5 | 4.6 | 0.3 | 0.2 | 0.6 | 4.3 |
| Geography | | 0.0 | 0.1 | 0.0 | 0.2 | 0.1 | 0.0 | 0.1 | 0.1 | 0.2 |
| | 0.1 | 0.0 | 0.1 | 0.1 | 0.1 | 0.0 | 0.0 | 0.0 | 0.0 | 0.2 |
| Political Science (gov't., international relations) | 2.7 | 2.2 | 4.0 | 3.4 | 9.2 | 8.0 | 2.5 | 1.4 | 3.0 | 8.9 |
| Psychology | 5.8 | 4.4 | 4.4 | 4.8 | 4.8 | 3.3 | 5.3 | 4.0 | 4.5 | 6.3 |
| Public Policy | 0.1 | 0.0 | 0.2 | 0.1 | 0.2 | 1.0 | 0.0 | 0.1 | 0.1 | 0.4 |
| Social Work | 0.6 | 0.4 | 0.3 | 0.3 | 0.3 | 0.1 | 0.6 | 0.7 | 0.3 | 0.3 |
| Sociology | 1.2 | 0.7 | 0.4 | 0.4 | 0.5 | 0.5 | 0.6 | 0.3 | 0.4 | 1.1 |
| Women's Studies | 0.0 | 0.0 | 0.0 | 0.0 | 0.0 | 0.0 | 0.0 | 0.0 | 0.1 | 0.1 |
| Other Social Science | 0.3 | 0.3 | 0.4 | 0.3 | 0.4 | 0.4 | 0.0 | 0.3 | 0.1 | 0.5 |
| | 0.5 | 0.5 | 0.4 | 0.5 | 0.4 | 0.4 | 0.5 | 0.5 | 0.2 | 0.5 |
| Technical Publisher Too does | 0.0 | 0.0 | 0.0 | 0.0 | 0.0 | 0.0 | | 0.0 | 0.0 | 0.0 |
| Building Trades | 0.0 | 0.0 | 0.0 | 0.0 | 0.0 | 0.0 | 0.0 | 0.0 | 0.0 | 0.0 |
| Data Processing or Computer Programming | 0.5 | 0.5 | 0.5 | 0.5 | 0.4 | 0.2 | 1.0 | 0.3 | 0.5 | 0.3 |
| Drafting or Design | 0.2 | 0.2 | 0.1 | 0.2 | 0.0 | 0.1 | 1.4 | 0.4 | 0.7 | 0.1 |
| Electronics | 0.0 | 0.0 | 0.0 | 0.0 | 0.0 | 0.0 | 0.1 | 0.2 | 0.1 | 0.0 |
| Mechanics | 0.0 | 0.0 | 0.0 | 0.0 | 0.0 | 0.0 | 0.0 | 0.1 | 0.0 | 0.0 |
| Other Technical | 0.1 | 0.1 | 0.0 | 0.2 | 0.0 | 0.0 | 0.1 | 0.1 | 0.1 | 0.0 |
| Other Fields | | | | | | | | | | |
| Agriculture | 0.3 | 1.6 | 0.2 | 0.0 | 0.0 | 0.4 | 0.1 | 0.8 | 0.2 | 0.1 |
| Communications | 0.8 | 2.8 | 2.5 | 2.7 | 2.5 | 1.1 | 1.8 | 2.2 | 1.6 | 0.3 |
| Computer Science | 1.3 | 0.9 | 1.2 | 1.0 | 0.7 | 0.5 | 1.2 | 0.5 | 0.9 | 0.5 |
| Forestry | 0.2 | 0.1 | 0.0 | 0.0 | 0.0 | 0.0 | 0.0 | 0.0 | 0.0 | 0.0 |
| Kinesiology | 0.5 | 1.4 | 0.6 | 0.1 | 0.1 | 0.1 | 0.3 | 0.2 | 0.3 | 0.2 |
| Law Enforcement | 0.6 | 0.7 | 0.2 | 0.8 | 0.3 | 0.1 | 3.1 | 2.3 | 0.3 | 0.1 |
| Military Science | 0.2 | 0.0 | 0.0 | 0.1 | 0.1 | 0.0 | 0.1 | 0.2 | 0.0 | 0.0 |
| Other Field | 1.8 | 1.4 | 0.8 | 1.5 | 0.7 | 0.6 | 5.0 | 2.1 | 1.2 | 0.4 |
| Undecided | 6.1 | 7.2 | 6.6 | 5.2 | 6.3 | 5.7 | 3.5 | 4.1 | 5.5 | 11.5 |
| Objectives considered to be "Essential" or | 0.1 | 7.2 | 0.0 | 3.2 | 0.5 | 5.7 | 5.5 | 7.1 | | 11.5 |
| "Very Important": | | | | | | | | | | |
| Person in a communication of the mention and | | | | | | | | | | |
| Becoming accomplished in one of the performing arts | 112 | 11.0 | 12.0 | 16.4 | 17.0 | 16.0 | 20.0 | 10.7 | 17.2 | 10.4 |
| | 14.3 | 11.8 | 13.9 | 16.4 | 17.0 | 16.8 | 20.8 | 19.7 | 17.3 | 19.4 |
| Becoming an authority in my field | 58.4 | 55.5 | 60.0 | 60.8 | 63.7 | 68.1 | 60.8 | 58.3 | 57.9 | 57.3 |
| Obtaining recognition from my colleagues for | F0.0 | | F0.4 | 60.0 | F0.0 | 62.4 | F0.0 | 50 F | | F4.0 |
| | 58.0 | 55.6 | 59.1 | 60.2 | 59.9 | 62.1 | 59.0 | 60.5 | 57.2 | 51.8 |
| | 20.9 | 16.7 | 20.9 | 21.7 | 26.8 | 26.3 | 21.8 | 19.4 | 19.0 | 24.8 |
| | 41.5 | 35.4 | 39.8 | 43.1 | 48.4 | 44.0 | 45.6 | 41.3 | 40.3 | 44.5 |
| | 73.5 | 76.0 | 72.9 | 75.4 | 74.4 | 75.2 | 70.4 | 69.7 | 71.7 | 66.9 |
| | 83.4 | 79.4 | 78.0 | 81.4 | 72.6 | 72.8 | 81.3 | 78.3 | 74.5 | 60.2 |
| | 69.9 | 63.6 | 69.5 | 69.4 | 75.2 | 74.4 | 64.6 | 65.5 | 67.6 | 71.2 |
| | 24.1 | 20.0 | 29.4 | 25.5 | 25.2 | 28.5 | 16.3 | 20.8 | 20.8 | 21.3 |
| Writing original works (poems, novels, short stories, | | | | | | | | | | |
| etc.) | 14.3 | 12.5 | 14.4 | 15.9 | 17.5 | 17.3 | 20.0 | 18.3 | 17.6 | 23.4 |
| Creating artistic work (painting, sculpture, | | | | | | | | | | |
| | 15.0 | 12.9 | 13.6 | 15.3 | 15.1 | 12.6 | 31.5 | 25.2 | 26.1 | 20.1 |
| | 45.1 | 37.6 | 41.3 | 44.9 | 42.3 | 41.6 | 54.7 | 45.9 | 45.2 | 34.2 |
| Becoming involved in programs to clean up the | | | | | | | | | | |
| environment | 27.6 | 24.3 | 29.9 | 29.3 | 30.7 | 30.4 | 30.1 | 28.6 | 29.3 | 36.1 |

2009 CIRP Freshman Survey
Weighted National Norms—Public/Private Universities and Nonsectarian 4-year Colleges by Selectivity

| | P | ublic Universitie | es . | Pri | ivate Univers | ities | Pr | ivate/Nonsectari | an 4-year C | olleges |
|---|------|-------------------|------|--------|---------------|-----------|------|------------------|-------------|-----------|
| | Low | Medium | High | Medium | High | Very High | Low | Medium | High | Very High |
| Objectives considered to be "Essential" or | | | | | | | | | | |
| "Very Important": | | | | | | | | | | |
| Developing a meaningful philosophy of life | 44.9 | 44.8 | 52.9 | 49.5 | 57.2 | 59.3 | 47.7 | 44.8 | 48.7 | 61.6 |
| Participating in a community action program | 29.2 | 22.9 | 32.7 | 32.9 | 41.4 | 40.3 | 30.8 | 26.1 | 28.4 | 37.6 |
| Helping to promote racial understanding | 34.4 | 26.8 | 35.0 | 36.2 | 38.9 | 38.0 | 36.4 | 31.7 | 32.7 | 40.2 |
| Keeping up to date with political affairs | 33.6 | 34.5 | 43.3 | 37.7 | 48.9 | 54.1 | 32.4 | 30.6 | 33.9 | 54.0 |
| Becoming a community leader | 34.1 | 30.8 | 38.6 | 36.8 | 45.7 | 46.6 | 36.3 | 30.9 | 33.7 | 40.6 |
| Improving my understanding of other | | 55.5 | 50.0 | 30.0 | | | 55.5 | 50.5 | 55.7 | |
| countries/cultures | 46.3 | 44.4 | 56.6 | 53.5 | 61.2 | 66.5 | 47.0 | 47.5 | 53.6 | 70.9 |
| Adopting "green" practices to protect the | 10.5 | | 30.0 | 33.3 | 01.2 | 00.5 | 17.0 | 17.5 | 33.0 | 70.5 |
| environment | 40.9 | 41.6 | 47.9 | 45.9 | 46.4 | 49.7 | 42.7 | 42.8 | 44.2 | 58.6 |
| | 40.5 | 41.0 | 47.5 | 75.5 | 70.7 | 73.7 | 72.7 | 72.0 | 77.2 | 30.0 |
| Student estimates "Very Good Chance" that | | | | | | | | | | |
| they will: | 110 | 116 | 47.2 | 12.0 | 15.0 | 47.C | 6.0 | 0.7 | 10.0 | 22.2 |
| Change major field | 11.9 | 14.6 | 17.3 | 12.8 | 15.0 | 17.6 | 6.9 | 8.7 | 10.8 | 22.2 |
| Change career choice | 10.8 | 13.9 | 15.9 | 11.8 | 16.4 | 20.7 | 6.7 | 7.7 | 12.3 | 27.8 |
| Participate in student government | 6.4 | 4.7 | 8.5 | 7.9 | 9.4 | 10.6 | 8.3 | 5.9 | 6.2 | 8.1 |
| Get a job to help pay for college expenses | 53.5 | 56.1 | 45.3 | 51.2 | 44.2 | 41.6 | 48.7 | 47.4 | 51.3 | 46.5 |
| Work full-time while attending college | 7.2 | 4.3 | 4.2 | 6.8 | 4.0 | 2.4 | 7.4 | 6.4 | 5.7 | 2.4 |
| Join a social fraternity or sorority | 14.1 | 9.8 | 12.4 | 12.6 | 13.8 | 12.4 | 9.1 | 5.6 | 7.7 | 7.4 |
| Play club, intramural, or recreational sports | 28.4 | 38.8 | 35.8 | 31.7 | 38.7 | 40.9 | 28.2 | 26.3 | 31.4 | 39.0 |
| Play intercollegiate athletics (eg NCAA or | | | | | | | | | | |
| NAIA-sponsored) | 7.6 | 5.7 | 5.2 | 8.5 | 8.7 | 9.5 | 23.8 | 17.7 | 21.6 | 25.4 |
| Make at least a "B" average | 61.9 | 67.4 | 70.4 | 71.0 | 75.3 | 75.5 | 63.3 | 66.3 | 70.6 | 73.6 |
| Need extra time to complete your degree | | | | | | | | | | |
| requirements | 7.7 | 5.1 | 5.8 | 5.1 | 4.2 | 3.0 | 5.9 | 5.8 | 5.3 | 3.1 |
| Participate in student protests or demonstrations | 5.4 | 4.7 | 6.8 | 7.0 | 8.8 | 8.2 | 6.8 | 5.3 | 6.6 | 12.8 |
| Transfer to another college before graduating | 8.8 | 4.0 | 3.0 | 4.6 | 2.9 | 1.9 | 7.4 | 5.5 | 5.0 | 2.3 |
| Be satisfied with your college | 48.9 | 59.1 | 65.2 | 54.6 | 67.7 | 75.2 | 55.0 | 54.3 | 60.6 | 71.2 |
| Participate in volunteer or community service work | 26.8 | 24.6 | 37.6 | 36.2 | 50.3 | 52.4 | 27.3 | 25.0 | 32.8 | 44.2 |
| Seek personal counseling | 11.3 | 6.0 | 9.3 | 7.6 | 8.3 | 7.8 | 8.4 | 7.3 | 8.6 | 9.8 |
| Communicate regularly with your professors | 32.4 | 31.2 | 38.5 | 37.4 | 50.4 | 51.9 | 38.1 | 37.8 | 44.9 | 59.8 |
| Socialize with someone of another racial/ethnic group | 63.2 | 61.7 | 73.5 | 68.7 | 75.1 | 81.2 | 60.5 | 62.5 | 67.3 | 80.7 |
| Participate in student clubs/groups | 40.9 | 43.5 | 57.0 | 54.3 | 61.9 | 72.2 | 40.3 | 39.6 | 47.8 | 64.3 |
| Participate in a study abroad program | 22.0 | 29.3 | 36.3 | 38.3 | 45.9 | 51.4 | 25.3 | 28.2 | 38.0 | 59.9 |
| Have a roommate of different race/ethnicity | 29.3 | 17.7 | 34.8 | 33.6 | 37.2 | 45.9 | 24.5 | 27.5 | 32.1 | 43.2 |
| Discuss course content with students outside of class | 43.1 | 45.8 | 57.6 | 50.7 | 60.5 | 70.9 | 40.5 | 41.1 | 52.8 | 71.1 |
| Work on a professor's research project | 29.0 | 24.0 | 30.8 | 30.8 | 31.0 | 35.7 | 36.1 | 33.2 | 31.7 | 29.0 |
| | 23.0 | 24.0 | 30.0 | 30.0 | 31.0 | 33.1 | 30.1 | JJ.2 | 31.7 | 23.0 |
| Do you give the Higher Education Research | | | | | | | | | | |
| Institute (HERI) permission to include your ID | | | | | | | | | | |
| number should your college request the data for | | | | | | | | | | |
| additional research analyses? | | 75.4 | F.C | 66.5 | F.C | c4 = | | 66.5 | c= - | 66.5 |
| Yes | 67.2 | 75.1 | 59.4 | 60.3 | 56.4 | 61.7 | 58.5 | 66.6 | 67.6 | 66.2 |
| No | 32.8 | 24.9 | 40.6 | 39.7 | 43.6 | 38.3 | 41.5 | 33.4 | 32.4 | 33.8 |


2009 CIRP Freshman Survey
Weighted National Norms—Public/Private Universities and Nonsectarian 4-year Colleges by Selectivity

| | Р | ublic Universitie | es | Pri | ivate Univers | ities | Pri | ivate/Nonsectar | ian 4-year C | olleges |
|---|------|-------------------|------|--------|---------------|-----------|------|-----------------|--------------|-----------|
| | Low | Medium | High | Medium | High | Very High | Low | Medium | High | Very High |
| CIRP Construct: Habits of Mind | | | | | | | | | | |
| High Construct Score Group | 24.1 | 24.8 | 33.3 | 30.0 | 38.6 | 48.2 | 25.1 | 24.6 | 30.1 | 42.8 |
| Average Construct Score Group | 38.8 | 41.7 | 41.1 | 40.1 | 38.8 | 36.2 | 34.3 | 37.6 | 39.3 | 39.4 |
| Low Construct Score Group | 37.1 | 33.5 | 25.6 | 29.8 | 22.6 | 15.6 | 40.6 | 37.7 | 30.6 | 17.9 |
| Mean Score | 49.5 | 49.9 | 51.7 | 50.9 | 52.7 | 54.6 | 49.2 | 49.4 | 50.8 | 53.7 |
| CIRP Construct: Academic Self-Concept | | | | | | | | | | |
| High Construct Score Group | 19.3 | 21.4 | 39.5 | 28.7 | 37.4 | 59.5 | 16.5 | 15.7 | 22.9 | 36.8 |
| Average Construct Score Group | 40.7 | 45.9 | 44.6 | 44.7 | 44.7 | 33.3 | 33.7 | 38.3 | 43.8 | 43.9 |
| Low Construct Score Group | 40.1 | 32.7 | 16.0 | 26.6 | 18.0 | 7.2 | 49.8 | 46.0 | 33.3 | 19.3 |
| Mean Score | 48.0 | 49.0 | 52.9 | 50.5 | 52.4 | 56.4 | 46.3 | 46.8 | 49.0 | 52.1 |
| CIRP Construct: Social Self-Concept | | | | | | | | | | |
| High Construct Score Group | 27.5 | 26.9 | 31.7 | 30.7 | 35.7 | 40.8 | 27.2 | 25.1 | 26.3 | 31.2 |
| Average Construct Score Group | 37.8 | 40.2 | 38.9 | 37.6 | 38.0 | 37.2 | 35.6 | 38.1 | 37.6 | 39.1 |
| Low Construct Score Group | 34.7 | 32.9 | 29.4 | 31.8 | 26.3 | 22.0 | 37.1 | 36.7 | 36.1 | 29.6 |
| Mean Score | 48.9 | 49.0 | 50.1 | 49.7 | 51.0 | 52.0 | 48.5 | 48.3 | 48.6 | 49.9 |
| CIRP Construct: Pluralistic Orientation | | | | | | | | | | |
| High Construct Score Group | 27.0 | 23.7 | 32.6 | 32.1 | 34.6 | 39.8 | 26.0 | 26.5 | 29.8 | 36.1 |
| Average Construct Score Group | 36.5 | 38.3 | 39.0 | 38.0 | 37.3 | 38.0 | 33.4 | 34.9 | 36.4 | 39.7 |
| Low Construct Score Group | 36.6 | 38.1 | 28.4 | 29.9 | 28.0 | 22.3 | 40.7 | 38.6 | 33.8 | 24.2 |
| Mean Score | 49.8 | 49.2 | 51.4 | 51.1 | 51.7 | 53.0 | 49.1 | 49.5 | 50.5 | 52.3 |
| CIRP Construct: Social Agency | | | | | | | | | | |
| High Construct Score Group | 27.6 | 21.3 | 30.6 | 30.8 | 39.4 | 38.4 | 29.8 | 24.0 | 26.3 | 36.1 |
| Average Construct Score Group | 40.1 | 41.1 | 41.4 | 40.2 | 39.6 | 39.2 | 36.0 | 40.8 | 40.7 | 39.8 |
| Low Construct Score Group | 32.2 | 37.6 | 28.0 | 29.0 | 21.0 | 22.4 | 34.2 | 35.2 | 33.0 | 24.1 |
| Mean Score | 48.2 | 46.7 | 49.0 | 49.0 | 51.0 | 50.8 | 48.3 | 47.3 | 48.0 | 50.3 |
| CIRP Construct: College Reputation Orientation | | | | | | | | | | |
| High Construct Score Group | 26.2 | 26.4 | 45.7 | 40.5 | 45.4 | 58.7 | 30.0 | 30.3 | 40.0 | 40.4 |
| Average Construct Score Group | 25.3 | 30.6 | 23.4 | 29.2 | 22.9 | 17.7 | 29.9 | 32.5 | 29.4 | 18.6 |
| Low Construct Score Group | 48.5 | 43.0 | 30.9 | 30.2 | 31.7 | 23.7 | 40.0 | 37.2 | 30.6 | 41.1 |
| Mean Score | 47.3 | 48.3 | 51.2 | 50.5 | 51.0 | 52.9 | 48.5 | 49.0 | 50.4 | 49.8 |
| CIRP Construct: Likelihood of College Involvement | | | | | | | | | | |
| High Construct Score Group | 22.4 | 23.3 | 37.2 | 35.2 | 47.6 | 55.5 | 23.5 | 23.2 | 31.7 | 52.6 |
| Average Construct Score Group | 38.2 | 39.4 | 40.2 | 37.9 | 35.7 | 32.7 | 35.7 | 38.2 | 38.7 | 34.2 |
| Low Construct Score Group | 39.4 | 37.3 | 22.6 | 26.9 | 16.7 | 11.8 | 40.8 | 38.6 | 29.6 | 13.3 |
| Mean Score | 44.8 | 45.2 | 47.9 | 47.3 | 49.3 | 50.5 | 44.7 | 45.0 | 46.7 | 50.1 |

Note: CIRP Constructs are scored on a normal curve, a "Low" score represents students who are one-half standard deviation or more below the mean, a "High" score represents students who are one-half standard deviation or more above the mean, and an "Average" score represents students whose scores are within one-half standard deviation of the mean.

2009 National Norms

First-Time Full-Time Freshmen
Public Four-Year Colleges
Catholic Four-Year Colleges
Other Religious Four-Year Colleges
By Selectivity Levels



2009 CIRP Freshman Survey
Weighted National Norms—Public, Catholic, and Other Religious 4-year Colleges by Selectivity

| _ | Pub | lic 4-year Colle | ges | Cat | tholic 4-year Col | leges | Other Religious 4-year Colleges | | | |
|---|--------------|------------------|--------------|--------------|-------------------|-------------|---------------------------------|--------------|--------------|-------------|
| | Low | Medium | High | Low | Medium | High | Very Low | Low | Medium | High |
| First-time, Full-time Freshmen | 11,126 | 10,728 | 21,085 | 3,242 | 3,601 | 13,112 | 2,686 | 5,017 | 5,357 | 14,490 |
| How old will you be on December 31 of this year? | | | | | | | | | | |
| 17 or younger | 1.9 | 1.8 | 1.6 | 2.5 | 1.8 | 1.6 | 2.3 | 1.3 | 1.6 | 1.4 |
| 18 | 71.3 | 73.0 | 66.6 | 72.7 | 64.3 | 70.5 | 64.4 | 61.4 | 62.7 | 63.3 |
| 19 | 24.2 | 23.7 | 29.9 | 22.5 | 32.6 | 27.1 | 29.8 | 35.3 | 33.8 | 34.2 |
| 20 or older | 2.7 | 1.5 | 1.9 | 2.3 | 1.3 | 0.7 | 3.6 | 2.0 | 1.9 | 1.2 |
| Is English your native language? | | | | | | | | | | |
| Yes | 86.0 | 94.7 | 96.3 | 88.4 | 90.5 | 95.6 | 96.5 | 96.7 | 96.0 | 94.9 |
| No | 14.0 | 5.3 | 3.7 | 11.6 | 9.5 | 4.4 | 3.5 | 3.3 | 4.0 | 5.1 |
| In what year did you graduate from high school? | | | | | | | | | | |
| 2009 | 96.3 | 98.2 | 97.2 | 97.9 | 98.8 | 99.2 | 96.4 | 97.7 | 97.4 | 98.4 |
| 2008 | 2.1 | 1.1 | 1.7 | 0.9 | 0.8 | 0.7 | 2.3 | 1.4 | 1.5 | 1.3 |
| 2007 or earlier | 1.1 | 0.5 | 0.8 | 0.9 | 0.4 | 0.1 | 0.9 | 0.6 | 0.6 | 0.3 |
| Passed G.E.D./Never completed high school | 0.5 | 0.1 | 0.2 | 0.2 | 0.0 | 0.0 | 0.4 | 0.2 | 0.4 | 0.1 |
| How many miles is this college from your | | | | | | | | | | |
| permanent home? | 12.0 | 6.3 | 4.2 | 12.4 | 0.6 | 2.6 | 4.0 | 4.0 | F 0 | 2.4 |
| 5 or less | 12.0 | 6.3 | 4.2 | 12.4 | 9.6 | 3.6 5.7 | 4.8 5.4 | 4.8 | 5.0 | 3.4 3.1 |
| 6 to 10 11 to 50 | 10.8 33.4 | 11.7 | 6.2 | 14.3 39.5 | 12.9 36.9 | 5.7 24.0 | 15.3 | 4.5 | 5.4 | 3.1 16.4 |
| 51 to 100 | 16.6 | 37.7 18.1 | 23.5 19.5 | 39.5 12.8 | 36.9 15.5 | 24.0 | 19.0 | 26.7 23.3 | 22.8 20.2 | 16.4 |
| 101 to 500 | 21.7 | 22.1 | 30.9 | 12.6 | 20.6 | 35.3 | 41.1 | 23.3 32.0 | 30.2 | 37.1 |
| Over 500 | 5.5 | 4.2 | 15.7 | 8.8 | 4.6 | 11.0 | 14.4 | 8.6 | 16.4 | 26.0 |
| What was your average grade in high school? | 3.3 | 7.2 | 15.7 | 0.0 | 7.0 | 11.0 | 14.4 | 0.0 | 10.4 | 20.0 |
| A or A+ | 10.1 | 9.7 | 22.3 | 12.3 | 20.6 | 20.7 | 8.4 | 19.9 | 23.4 | 32.0 |
| A- | 14.7 | 19.0 | 27.6 | 15.1 | 23.7 | 29.2 | 8.7 | 21.4 | 24.1 | 30.1 |
| B+ | 22.7 | 26.0 | 22.5 | 24.7 | 21.2 | 24.5 | 17.7 | 21.9 | 20.4 | 19.4 |
| B | 28.9 | 30.2 | 18.2 | 27.1 | 22.0 | 19.1 | 23.4 | 21.9 | 19.4 | 13.5 |
| B- | 12.4 | 10.3 | 5.9 | 10.5 | 7.9 | 4.6 | 17.7 | 8.3 | 7.6 | 3.5 |
| C+ | 8.1 | 3.6 | 2.5 | 7.7 | 3.3 | 1.4 | 15.9 | 4.2 | 3.5 | 1.1 |
| C | 3.1 | 1.1 | 0.8 | 2.5 | 1.2 | 0.5 | 7.8 | 2.3 | 1.6 | 0.4 |
| D | 0.1 | 0.0 | 0.1 | 0.1 | 0.1 | 0.0 | 0.4 | 0.1 | 0.1 | 0.0 |
| From what kind of high school did you graduate? | | | | | | | | | | |
| Public school (not charter or magnet) | 81.8 | 86.8 | 81.9 | 60.2 | 71.4 | 59.8 | 83.8 | 81.5 | 76.6 | 67.5 |
| Public charter school | 4.5 | 1.6 | 1.5 | 4.8 | 1.1 | 8.0 | 2.6 | 1.2 | 1.3 | 1.2 |
| Public magnet school | 5.0 | 1.0 | 2.6 | 4.5 | 1.1 | 1.1 | 4.6 | 1.3 | 2.1 | 2.4 |
| Private religious/parochial school | 6.3 | 7.5 | 9.2 | 25.5 | 20.1 | 28.0 | 5.2 | 10.8 | 13.1 | 16.0 |
| Private independent college-prep school | 2.1 | 2.7 | 3.9 | 4.8 | 5.9 | 9.6 | 3.1 | 3.3 | 3.9 | 11.1 |
| Home school | 0.3 | 0.4 | 0.9 | 0.2 | 0.4 | 0.7 | 0.7 | 1.9 | 3.0 | 1.8 |
| Prior to this term, have you ever taken courses for | | | | | | | | | | |
| credit at this institution? | 02.4 | 07.1 | 06.3 | 02.5 | 05.3 | 06.5 | 04.5 | 06.4 | 07.3 | 06.3 |
| No You | 93.4 | 97.1 | 96.2 | 92.5 | 95.3 | 96.5 | 94.5 | 96.4 | 97.3 | 96.3 |
| Yes | 6.6 | 2.9 | 3.8 | 7.5 | 4.7 | 3.5 | 5.5 | 3.6 | 2.7 | 3.7 |

2009 CIRP Freshman Survey
Weighted National Norms—Public, Catholic, and Other Religious 4-year Colleges by Selectivity

| | Pub | lic 4-year Colleg | jes | Cat | tholic 4-year Co | lleges | 01 | Other Religious 4-year Colleges | | |
|---|---|---|--|--|---|--|---|--|--|--|
| | Low | Medium | High | Low | Medium | High | Very Low | Low | Medium | High |
| Since leaving high school, have you ever taken courses, whether for credit or not for credit, at any other institution (university, 4- or 2-year college, technical, vocational, or business school)? | | | | | | | | | | |
| No | 85.6 | 91.6 | 91.8 | 87.7 | 87.5 | 91.5 | 88.3 | 88.8 | 88.5 | 88.4 |
| Yes | 14.4 | 8.4 | 8.2 | 12.3 | 12.5 | 8.5 | 11.7 | 11.2 | 11.5 | 11.6 |
| Where do you plan to live during the fall term? With my family or other relatives Other private home, apartment, or room College residence hall Fraternity or sorority house Other campus student housing Other | 35.5 | 31.8 | 12.9 | 31.1 | 26.4 | 7.3 | 10.6 | 9.1 | 9.3 | 3.6 |
| | 6.5 | 2.2 | 2.2 | 2.4 | 1.0 | 0.5 | 2.0 | 0.7 | 0.6 | 0.3 |
| | 50.7 | 64.2 | 80.9 | 64.6 | 71.6 | 91.1 | 84.1 | 86.6 | 88.6 | 95.1 |
| | 0.1 | 0.0 | 0.1 | 0.0 | 0.0 | 0.0 | 0.1 | 0.1 | 0.1 | 0.0 |
| | 6.4 | 1.6 | 3.7 | 1.6 | 1.0 | 0.9 | 2.7 | 3.2 | 1.1 | 0.8 |
| | 0.7 | 0.2 | 0.3 | 0.2 | 0.1 | 0.1 | 0.5 | 0.3 | 0.2 | 0.1 |
| To how many colleges other than this one did you apply for admission this year? None One Two Three Four Five Six Seven to ten Eleven or more | 17.5 10.8 13.8 18.5 15.6 9.6 5.4 7.4 | 13.5 12.0 16.3 18.4 14.7 10.0 6.0 7.7 1.4 | 17.0 13.9 17.1 18.1 12.9 8.5 4.7 6.6 1.2 | 9.6 7.2 11.0 16.4 17.4 12.9 9.5 12.4 3.7 | 12.2 11.5 15.3 19.7 15.9 10.2 6.2 7.2 2.0 | 7.9 5.9 8.4 12.8 13.2 12.7 11.3 21.9 5.7 | 12.4 10.7 14.6 18.7 16.3 10.9 6.2 7.5 2.7 | 16.8 12.2 16.3 20.0 13.0 8.7 4.7 6.8 1.5 | 17.5 12.5 15.6 17.9 14.4 8.4 5.4 6.4 1.9 | 12.3 10.3 13.1 15.1 13.0 10.0 7.7 14.6 4.0 |
| Were you accepted by your first choice college? Yes No | 76.6 | 82.1 | 85.3 | 78.2 | 89.9 | 77.9 | 71.8 | 89.2 | 89.2 | 84.6 |
| | 23.4 | 17.9 | 14.7 | 21.8 | 10.1 | 22.1 | 28.2 | 10.8 | 10.8 | 15.4 |
| Is this college your: First choice? Second choice? Third choice? Less than third choice? | 52.1 | 57.1 | 67.7 | 51.2 | 63.1 | 59.9 | 38.9 | 65.1 | 68.7 | 70.3 |
| | 31.2 | 30.1 | 24.4 | 32.0 | 26.1 | 28.0 | 31.0 | 24.6 | 21.8 | 20.2 |
| | 11.2 | 8.7 | 5.6 | 11.2 | 8.0 | 8.3 | 17.2 | 7.2 | 6.1 | 6.4 |
| | 5.5 | 4.1 | 2.3 | 5.6 | 2.8 | 3.8 | 12.9 | 3.1 | 3.3 | 3.1 |
| Citizenship status: U.S. citizen Permanent resident (green card) Neither | 97.1 | 97.8 | 98.3 | 96.8 | 97.6 | 98.1 | 98.2 | 97.9 | 97.8 | 96.4 |
| | 2.0 | 1.9 | 1.2 | 2.4 | 1.5 | 1.2 | 1.0 | 0.5 | 0.7 | 1.0 |
| | 0.9 | 0.4 | 0.5 | 0.9 | 0.8 | 0.7 | 0.8 | 1.6 | 1.5 | 2.6 |
| Are you a veteran? No Yes | 99.5 0.5 | 99.6 0.4 | 99.6 0.4 | 99.4 0.6 | 99.8 0.2 | 99.7 0.3 | 99.1 0.9 | 99.6 0.4 | 99.7 0.3 | 99.8 0.2 |
| Are your parents: Both alive and living with each other? Both alive, divorced or living apart? One or both deceased? | 55.9 | 66.6 | 71.6 | 55.0 | 71.3 | 77.3 | 46.0 | 69.2 | 71.8 | 78.5 |
| | 38.7 | 29.2 | 25.1 | 39.5 | 24.5 | 19.6 | 46.7 | 26.5 | 24.4 | 18.4 |
| | 5.4 | 4.2 | 3.3 | 5.5 | 4.2 | 3.1 | 7.3 | 4.3 | 3.7 | 3.1 |

2009 CIRP Freshman Survey
Weighted National Norms—Public, Catholic, and Other Religious 4-year Colleges by Selectivity

| | Pub | lic 4-year Colleg | jes | Cat | holic 4-year Col | leges | Other Religious 4-year Colleges | | | |
|--|--------------|-------------------|--------------|--------------|------------------|--------------|---------------------------------|--------------|--------------|--------------|
| | Low | Medium | High | Low | Medium | High | Very Low | Low | Medium | High |
| Have you had any special tutoring or remedial work in any of the following subjects? | | | | | | | | | | |
| English | 10.1 | 7.7 | 5.6 | 10.8 | 8.6 | 6.5 | 12.0 | 8.7 | 6.7 | 6.3 |
| Reading | 9.3 | 7.1 | 5.1 | 10.2 | 8.2 | 5.8 | 10.9 | 7.4 | 6.7 | 5.5 |
| Mathematics | 16.2 | 16.8 | 13.5 | 19.6 | 15.2 | 18.0 | 17.3 | 15.7 | 15.1 | 15.3 |
| Social Studies Science | 7.1 7.7 | 4.7 6.1 | 3.4 4.9 | 7.6 8.7 | 5.5 7.0 | 3.6 6.2 | 8.7 9.3 | 5.1 6.8 | 4.8 6.5 | 3.9 6.5 |
| Foreign Language | 7.7 | 5.9 | 5.2 | 7.7 | 7.0 7.4 | 6.3 | 8.8 | 6.8 | 6.2 | 6.3 |
| Writing | 7.4 | 6.2 | 4.7 | 8.0 | 6.8 | 5.4 | 9.4 | 6.3 | 5.4 | 5.5 |
| Do you feel you will need any special tutoring or | | | | | | | | | | |
| remedial work in any of the following subjects? | | | | | | | | | | |
| English | 16.6 | 8.7 | 7.6 | 11.0 | 9.7 | 6.7 | 16.8 | 10.8 | 9.5 | 7.3 |
| Reading | 8.7 | 5.0 | 3.9 | 6.7 | 5.2 | 3.9 | 7.1 | 5.2 | 4.7 | 4.1 |
| Mathematics | 38.7 | 26.8 | 22.8 | 29.8 | 27.8 | 23.5 | 41.6 | 26.8 | 23.0 | 19.7 |
| Social Studies | 7.8 | 3.6 | 3.3 | 5.2 | 4.3 | 2.7 | 10.5 | 4.2 | 4.1 | 2.6 |
| Science Foreign Language | 17.6 14.6 | 10.7 9.9 | 11.4 12.7 | 17.2 12.4 | 17.2 15.8 | 11.2 11.6 | 19.9 20.6 | 15.4 15.5 | 11.9 12.9 | 10.7 13.7 |
| Writing | 18.4 | 11.3 | 10.0 | 14.2 | 14.3 | 9.8 | 19.8 | 13.5 | 12.3 | 11.0 |
| How many Advanced Placement courses did you | 10.4 | 11.5 | 10.0 | 17.2 | 14.5 | 5.0 | 15.0 | 13.0 | 12.2 | 11.0 |
| take in high school? | | | | | | | | | | |
| Not offered at my high school | 5.5 | 4.1 | 4.9 | 6.6 | 5.9 | 4.2 | 7.9 | 8.0 | 9.5 | 7.7 |
| None | 37.7 | 46.3 | 25.2 | 48.7 | 38.3 | 26.9 | 52.9 | 37.2 | 33.5 | 17.4 |
| 1 to 4 | 48.4 | 45.9 | 54.3 | 39.8 | 48.4 | 56.4 | 35.4 | 47.6 | 48.6 | 53.7 |
| 5 to 9 | 7.1 | 3.4 | 14.5 | 4.3 | 6.8 | 11.8 | 3.2 | 6.5 | 7.7 | 19.0 |
| 10 to 14 | 0.9 0.3 | 0.3 0.0 | 1.0 0.1 | 0.3 0.2 | 0.6 | 0.5 0.1 | 0.4 0.1 | 0.4 0.2 | 0.4 0.3 | 1.9 0.3 |
| 15+ | 0.3 | 0.0 | 0.1 | 0.2 | 0.1 | 0.1 | 0.1 | 0.2 | 0.3 | 0.3 |
| How many Advanced Placement <u>exams</u> did you take in high school? | | | | | | | | | | |
| Not offered at my high school | 6.5 | 4.7 | 5.3 | 7.1 | 6.8 | 4.3 | 9.2 | 9.2 | 10.7 | 7.7 |
| None None | 47.6 | 55.6 | 33.2 | 56.5 | 49.1 | 34.5 | 60.8 | 48.3 | 42.5 | 25.0 |
| 1 to 4 | 40.6 | 37.3 | 49.6 | 32.8 | 39.3 | 51.5 | 27.9 | 38.7 | 40.6 | 50.5 |
| 5 to 9 | 4.8 | 2.2 | 11.2 | 3.2 | 4.3 | 9.4 | 1.8 | 3.6 | 5.8 | 15.4 |
| 10 to 14 | 0.3 | 0.1 | 0.6 | 0.3 | 0.3 | 0.3 | 0.2 | 0.1 | 0.3 | 1.2 |
| 15+ | 0.1 | 0.1 | 0.1 | 0.1 | 0.1 | 0.0 | 0.1 | 0.1 | 0.2 | 0.1 |
| What is the highest academic degree that you intend to obtain?—Highest Planned | | | | | | | | | | |
| None | 1.6 | 0.9 | 0.7 | 1.5 | 0.8 | 8.0 | 2.7 | 1.4 | 0.7 | 0.5 |
| Vocational certificate | 0.1 | 0.1 | 0.1 | 0.1 | 0.3 | 0.1 | 0.5 | 0.1 | 0.3 | 0.1 |
| Associate (A.A. or equivalent) | 0.7 | 0.6 | 0.5 | 1.2 | 0.3 | 0.4 | 1.8 | 0.6 | 1.0 | 0.3 |
| Bachelor's degree (B.A., B.S., etc.) | 26.5 | 28.8 | 23.6 | 21.2 | 19.4 | 18.3 | 21.8 | 29.5 | 25.9 | 21.2 |
| Master's degree (M.A., M.S., etc.) Ph.D. or Ed.D. | 41.4 18.4 | 46.7 13.8 | 46.7 16.4 | 36.9 20.0 | 45.5 17.9 | 46.4 16.2 | 38.4 19.6 | 39.9 16.1 | 42.1 16.2 | 40.2 20.3 |
| M.D., D.O., D.D.S., or D.V.M. | 6.1 | 5.1 | 7.1 | 20.0 14.1 | 10.6 | 9.8 | 6.9 | 7.8 | 7.9 | 10.7 |
| J.D. (Law) | 3.0 | 2.8 | 3.5 | 2.9 | 3.2 | 6.5 | 4.9 | 2.5 | 3.8 | 5.0 |
| B.D. or M.DIV. (Divinity) | 0.4 | 0.2 | 0.2 | 0.2 | 0.2 | 0.2 | 1.0 | 0.6 | 0.5 | 0.5 |
| Other | 1.7 | 1.1 | 1.2 | 1.8 | 1.8 | 1.2 | 2.4 | 1.5 | 1.7 | 1.2 |

2009 CIRP Freshman Survey
Weighted National Norms—Public, Catholic, and Other Religious 4-year Colleges by Selectivity

| | Pub | lic 4-year Colleg | ges | Cat | tholic 4-year Col | lleges | Other Religious 4-year Colleges | | | es |
|--|--------------|-------------------|--------------|--------------|-------------------|--------------|---------------------------------|--------------|--------------|--------------|
| | Low | Medium | High | Low | Medium | High | Very Low | Low | Medium | High |
| What is the highest academic degree that you intend to obtain?—Highest Planned at This College | | | | | | | | | | |
| None | 2.5 | 1.8 | 1.6 | 1.1 | 1.3 | 0.9 | 4.0 | 1.3 | 1.5 | 0.7 |
| Vocational certificate | 0.4 | 0.2 | 0.2 | 0.3 | 0.3 | 0.1 | 0.6 | 0.2 | 0.3 | 0.2 |
| Associate (A.A. or equivalent) | 3.0 | 3.5 | 2.1 | 4.4 | 1.5 | 1.3 | 4.9 | 2.0 | 4.1 | 0.9 |
| Bachelor's degree (B.A., B.S., etc.) Master's degree (M.A., M.S., etc.) | 64.5 22.7 | 67.8 22.2 | 74.6 18.3 | 66.6 17.3 | 59.0 29.7 | 71.0 21.6 | 68.0 14.8 | 75.1 16.0 | 71.9 16.6 | 85.4 10.0 |
| Ph.D. or Ed.D. | 3.7 | 2.0 | 1.8 | 5.8 | 5.2 | 2.6 | 3.0 | 2.8 | 2.8 | 1.3 |
| M.D., D.O., D.D.S., or D.V.M. | 1.0 | 0.9 | 0.4 | 2.1 | 1.6 | 0.8 | 0.9 | 0.6 | 0.6 | 0.5 |
| J.D. (Law) | 0.5 | 0.2 | 0.2 | 0.6 | 0.1 | 0.5 | 0.8 | 0.2 | 0.6 | 0.3 |
| B.D. or M.DIV. (Divinity) | 0.3 | 0.1 | 0.1 | 0.0 | 0.0 | 0.1 | 0.6 | 0.2 | 0.2 | 0.1 |
| Other | 1.5 | 1.2 | 0.8 | 1.8 | 1.3 | 0.9 | 2.4 | 1.6 | 1.3 | 0.7 |
| How would you describe the racial composition of the high school you last attended? | | | | | | | | | | |
| Completely non-White | 9.8 | 2.2 | 1.2 | 8.8 | 2.8 | 1.4 | 8.9 | 1.4 | 1.5 | 1.7 |
| Mostly non-White | 27.0 28.7 | 9.7 24.5 | 7.8 26.9 | 22.3 27.1 | 8.9 21.0 | 6.1 | 23.6 35.4 | 8.4 | 8.1 | 7.6 20.9 |
| Roughly half non-White Mostly White | 30.8 | 24.5 55.4 | 26.9 56.7 | 37.2 | 58.7 | 16.9 66.1 | 28.6 | 25.9 55.8 | 25.7 55.2 | 61.3 |
| Completely White | 30.8 | 8.2 | 7.4 | 4.6 | 8.6 | 9.6 | 3.5 | 8.5 | 9.5 | 8.5 |
| How would you describe the racial composition of | 3., | 0.2 | 711 | | 0.0 | 3.0 | 3.3 | 0.5 | 3.3 | |
| the neighborhood where you grew up? | | | | | | | | | | |
| Completely non-White | 16.9 | 3.9 | 2.2 | 15.9 | 5.1 | 2.4 | 18.7 | 3.6 | 3.2 | 3.3 |
| Mostly non-White | 23.0 | 9.1 | 7.0 | 22.1 | 9.1 | 6.2 | 23.1 | 8.0 | 8.0 | 6.2 |
| Roughly half non-White | 19.0 | 14.0 | 12.5 | 17.9 | 12.4 | 10.3 | 17.4 | 13.5 | 13.7 | 10.7 |
| Mostly White | 31.1 | 52.0 | 57.4 | 32.4 | 51.3 | 55.8 | 29.4 | 52.7 | 52.1 | 56.2 |
| Completely White | 10.0 | 20.9 | 20.8 | 11.8 | 22.1 | 25.2 | 11.4 | 22.3 | 23.0 | 23.7 |
| HOW MUCH OF YOUR FIRST YEAR'S EDUCATIONAL EXPENSES (ROOM, BOARD, TUITION, AND FEES) DO YOU EXPECT TO COVER FROM: | | | | | | | | | | |
| Family resources (parents, relatives, spouse, etc.) | | | | | | | | | | |
| None | 33.8 | 23.6 | 30.8 | 26.1 | 20.2 | 15.9 | 29.7 | 22.9 | 21.8 | 13.1 |
| Less than \$1,000 \$1,000–\$2,999 | 19.9 17.3 | 12.1 15.6 | 11.2 13.5 | 16.1 17.5 | 13.5 16.2 | 7.4 9.6 | 20.2 18.2 | 14.2 16.1 | 12.9 15.8 | 7.3 10.0 |
| \$3,000-\$5,999 | 11.0 | 14.1 | 13.3 | 14.2 | 16.8 | 10.5 | 13.0 | 14.6 | 13.9 | 11.6 |
| \$6,000-\$9,999 | 6.5 | 12.1 | 11.3 | 8.9 | 12.5 | 10.7 | 7.7 | 12.5 | 12.1 | 12.3 |
| \$10,000 + | 11.5 | 22.5 | 19.9 | 17.1 | 20.8 | 46.0 | 11.2 | 19.6 | 23.4 | 45.7 |
| My own resources (savings from work, work- study, other income) | | | | | | | | | | |
| None | 44.6 | 34.0 | 46.5 | 38.4 | 30.4 | 33.6 | 41.4 | 35.1 | 35.2 | 32.4 |
| Less than \$1,000 | 30.4 | 28.0 | 26.1 | 28.2 | 27.6 | 22.9 | 27.5 | 28.7 | 26.8 | 24.8 |
| \$1,000-\$2,999 | 17.0 | 24.2 | 17.7 | 22.2 | 26.6 | 25.7 | 20.9 | 23.2 | 23.8 | 24.9 |
| \$3,000-\$5,999 | 5.7 | 8.8 | 6.3 | 6.8 | 10.0 | 10.3 | 6.5 | 8.3 | 8.2 | 10.6 |
| \$6,000-\$9,999 \$10,000 + | 1.3 1.0 | 2.6 2.3 | 1.8 1.6 | 2.0 2.3 | 3.0 2.5 | 4.0 3.6 | 2.4 1.2 | 2.2 2.5 | 3.1 2.8 | 3.8 3.4 |
| \$10,000 ± | 1.0 | 2.5 | 0.1 | 2.5 | 2.5 | 5.0 | 1.2 | 2.5 | 2.0 | 5.4 |

2009 CIRP Freshman Survey Weighted National Norms—Public, Catholic, and Other Religious 4-year Colleges by Selectivity

| | Public 4-year Colleges | | | Catholic 4-year Colleges | | | Other Religious 4-year Colleges | | | |
|---|---|---|---|--|--|---|---|---|--|--|
| | Low | Medium | High | Low | Medium | High | Very Low | Low | Medium | High |
| HOW MUCH OF YOUR FIRST YEAR'S EDUCATIONAL EXPENSES (ROOM, BOARD, TUITION, AND FEES) DO YOU EXPECT TO COVER FROM: Aid which need not be repaid (grants, | | | | | | | | | | |
| scholarships, military funding, etc.) None Less than \$1,000 \$1,000-\$2,999 \$3,000-\$5,999 \$6,000-\$9,999 | 35.7 7.3 15.1 18.4 11.0 | 37.2 10.5 16.8 16.5 9.2 | 33.0 7.1 14.9 15.2 9.3 | 20.7 4.2 10.5 13.3 15.1 | 12.9 2.9 8.6 11.6 15.5 | 21.9 3.1 6.7 9.1 11.3 | 18.7 4.8 9.5 16.3 15.6 | 15.5 3.3 9.2 13.1 16.1 | 13.7 2.7 8.5 12.8 15.5 | 17.9 2.6 7.0 8.8 11.6 |
| \$10,000 + | 12.5 | 9.8 | 20.6 | 36.2 | 48.5 | 47.9 | 35.1 | 42.8 | 46.9 | 52.0 |
| Aid which <u>must</u> be repaid (loans, etc.) None Less than \$1,000 \$1,000-\$2,999 \$3,000-\$5,999 \$6,000-\$9,999 \$10,000 + | 55.8 5.7 11.8 16.0 5.7 5.0 | 42.6 4.7 12.1 18.8 10.4 11.4 | 57.2 3.5 9.4 13.9 8.1 7.9 | 31.1 4.9 10.6 21.1 14.6 17.7 | 29.8 4.1 12.2 24.3 15.4 14.3 | 38.5 2.6 8.5 19.2 12.7 18.4 | 30.6 7.1 14.4 22.5 13.2 12.1 | 31.4 3.5 11.6 22.4 15.2 16.0 | 33.4 3.8 10.1 20.7 14.2 17.8 | 41.9 2.4 8.7 18.7 13.1 15.2 |
| Other than above None Less than \$1,000 \$1,000-\$2,999 \$3,000-\$5,999 \$6,000-\$9,999 \$10,000 + | 93.2 2.8 1.6 1.2 0.5 0.7 | 92.8 3.1 1.7 1.0 0.6 0.8 | 94.9 2.0 1.0 0.7 0.4 1.0 | 91.9 2.9 1.7 1.3 0.9 1.2 | 90.2 3.3 2.1 1.4 1.1 2.0 | 92.2 2.2 1.7 1.2 0.9 1.8 | 89.6 3.6 2.7 1.7 0.9 1.5 | 91.7 2.8 2.0 1.0 1.0 | 92.1 2.8 1.6 1.2 0.9 1.4 | 93.3 2.3 1.4 0.9 0.7 1.5 |
| What is your <u>best estimate</u> of your parents' total income last year? Less than \$10,000 \$10,000 to \$14,999 \$15,000 to \$14,999 \$20,000 to \$24,999 \$25,000 to \$24,999 \$25,000 to \$29,999 \$30,000 to \$39,999 \$40,000 to \$49,999 \$50,000 to \$59,999 \$60,000 to \$74,999 \$75,000 to \$99,999 \$100,000 to \$149,999 \$150,000 to \$149,999 \$200,000 to \$149,999 \$250,000 to \$249,999 \$250,000 to \$249,999 \$250,000 to \$249,999 | 9.6 7.0 5.2 7.4 5.6 9.4 8.9 8.4 9.7 10.7 9.7 3.8 1.8 2.8 | 3.9 2.9 2.9 3.9 4.0 6.5 8.6 9.7 12.0 15.7 17.5 6.5 2.9 3.0 | 2.5 2.1 2.0 2.7 3.0 5.0 6.5 8.5 11.9 16.0 21.0 8.9 4.5 5.3 | 8.7 4.9 4.8 6.9 6.2 9.9 10.5 8.7 10.5 11.5 9.6 3.9 1.9 | 4.5 2.4 3.0 3.9 3.7 6.7 8.6 11.6 14.0 15.2 14.4 6.5 2.3 3.2 | 2.2 1.4 1.5 2.3 2.3 4.4 6.1 7.6 10.4 14.3 19.8 10.2 6.6 11.0 | 12.6 6.9 4.7 7.3 5.8 10.2 9.2 11.1 11.1 9.6 6.2 2.8 1.2 | 4.6 3.4 2.6 4.5 4.0 8.1 9.3 11.5 13.3 14.8 2.2 3.4 | 3.7 3.0 3.0 3.9 4.4 7.3 9.5 10.5 13.4 14.6 14.6 5.4 2.6 4.1 | 2.5 1.8 1.6 2.6 2.5 4.9 6.6 8.2 11.7 14.8 18.3 8.6 5.8 |
| finance your college education? None (I am confident that I will have sufficient funds) Some (but I probably will have enough funds) Major (not sure I will have enough funds to complete college) | 28.6 56.0 15.4 | 29.3 58.8 11.9 | 44.0 47.9 8.1 | 23.9 58.1 18.0 | 29.3 58.2 12.5 | 34.4 55.9 9.7 | 29.6 53.4 17.0 | 30.8 55.8 13.4 | 31.5 56.9 11.6 | 33.1 57.0 10.0 |

2009 CIRP Freshman Survey
Weighted National Norms—Public, Catholic, and Other Religious 4-year Colleges by Selectivity

| | Pub | lic 4-year Colleg | jes | Cat | tholic 4-year Col | leges | Other Religious 4-year Colleges | | | |
|--|------|-------------------|------|------|-------------------|-------|---------------------------------|------|--------|------|
| | Low | Medium | High | Low | Medium | High | Very Low | Low | Medium | High |
| Your current religious preference: | | | | | | | | | | |
| Baptist | 22.5 | 7.5 | 14.3 | 16.3 | 4.8 | 2.8 | 43.7 | 24.4 | 16.1 | 8.6 |
| Buddhist | 0.8 | 0.7 | 0.6 | 0.9 | 0.4 | 0.5 | 0.3 | 0.2 | 0.3 | 0.7 |
| Church of Christ | 8.6 | 5.8 | 3.9 | 5.0 | 4.0 | 3.0 | 7.4 | 5.2 | 12.2 | 2.9 |
| Eastern Orthodox | 0.4 | 0.8 | 0.5 | 0.5 | 0.7 | 0.9 | 0.0 | 0.3 | 0.4 | 0.4 |
| Episcopalian | 0.6 | 1.0 | 1.7 | 0.8 | 0.4 | 1.2 | 0.9 | 0.8 | 0.6 | 2.5 |
| Hindu | 0.2 | 0.4 | 0.3 | 0.3 | 0.5 | 0.2 | 0.1 | 0.1 | 0.2 | 0.4 |
| Jewish | 1.0 | 2.0 | 1.8 | 0.3 | 0.2 | 0.5 | 0.2 | 0.5 | 0.5 | 1.8 |
| LDS (Mormon) | 0.3 | 0.1 | 0.6 | 0.1 | 0.0 | 0.1 | 0.1 | 0.2 | 0.2 | 0.3 |
| Lutheran | 1.3 | 2.7 | 4.2 | 1.2 | 2.9 | 2.7 | 0.5 | 3.4 | 8.5 | 8.6 |
| Methodist | 3.2 | 2.5 | 7.1 | 2.1 | 4.3 | 1.8 | 6.8 | 7.9 | 8.0 | 6.4 |
| Muslim | 0.6 | 1.1 | 0.5 | 1.2 | 3.2 | 0.4 | 0.4 | 0.1 | 0.4 | 0.7 |
| Presbyterian | 1.2 | 2.1 | 3.5 | 0.7 | 1.8 | 1.7 | 2.4 | 4.5 | 3.2 | 7.0 |
| Ouaker | 0.1 | 0.1 | 0.2 | 0.1 | 0.2 | 0.2 | 0.0 | 0.4 | 0.2 | 0.5 |
| Roman Catholic | 23.4 | 30.8 | 24.3 | 44.9 | 52.2 | 61.9 | 5.7 | 15.5 | 16.5 | 14.0 |
| Seventh Day Adventist | 0.4 | 0.2 | 0.2 | 0.7 | 0.2 | 0.2 | 0.6 | 0.2 | 0.3 | 0.1 |
| United Church of Christ/Congregational | 0.3 | 1.1 | 0.6 | 0.6 | 0.9 | 0.7 | 0.8 | 0.9 | 1.0 | 1.1 |
| Other Christian | 15.4 | 11.4 | 14.5 | 9.4 | 9.6 | 6.7 | 18.6 | 22.7 | 18.5 | 23.6 |
| Other Religion | 3.0 | 3.1 | 2.4 | 2.5 | 2.3 | 1.7 | 2.9 | 2.0 | 2.4 | 2.7 |
| None | 16.6 | 26.4 | 18.9 | 12.5 | 11.3 | 12.8 | 8.8 | 10.8 | 10.5 | 17.5 |
| Father's current religious preference: | | | | | - | | | | | |
| Baptist | 20.5 | 7.8 | 15.4 | 16.2 | 5.1 | 3.3 | 42.5 | 23.3 | 15.5 | 9.4 |
| Buddhist | 1.3 | 0.6 | 0.6 | 0.8 | 0.3 | 0.6 | 0.5 | 0.2 | 0.3 | 0.7 |
| Church of Christ | 7.8 | 6.5 | 4.1 | 4.4 | 3.9 | 3.1 | 6.0 | 4.8 | 11.2 | 2.7 |
| Eastern Orthodox | 0.7 | 0.9 | 0.7 | 0.7 | 1.1 | 1.0 | 0.2 | 0.4 | 0.5 | 0.6 |
| Episcopalian | 0.6 | 1.2 | 1.8 | 0.7 | 0.6 | 1.5 | 0.8 | 0.9 | 0.7 | 3.0 |
| Hindu | 0.2 | 0.5 | 0.3 | 0.4 | 0.6 | 0.3 | 0.0 | 0.2 | 0.3 | 0.5 |
| Jewish | 1.5 | 2.6 | 2.5 | 0.6 | 0.4 | 1.4 | 0.2 | 0.6 | 0.7 | 2.6 |
| LDS (Mormon) | 0.3 | 0.2 | 0.6 | 0.0 | 0.1 | 0.2 | 0.2 | 0.2 | 0.1 | 0.2 |
| Lutheran | 1.7 | 3.1 | 4.9 | 1.4 | 3.3 | 3.4 | 0.6 | 4.5 | 9.6 | 9.3 |
| Methodist | 3.1 | 3.3 | 7.7 | 2.5 | 4.7 | 2.1 | 6.3 | 7.7 | 7.9 | 6.9 |
| Muslim | 1.3 | 1.5 | 0.7 | 2.3 | 3.4 | 0.7 | 1.3 | 0.3 | 0.6 | 1.0 |
| Presbyterian | 1.3 | 2.6 | 4.2 | 0.9 | 2.3 | 2.3 | 2.8 | 4.7 | 3.6 | 7.6 |
| Quaker | 0.1 | 0.1 | 0.2 | 0.2 | 0.2 | 0.3 | 0.1 | 0.3 | 0.2 | 0.4 |
| Roman Catholic | 27.8 | 35.6 | 27.7 | 45.2 | 52.6 | 61.3 | 7.1 | 17.4 | 19.3 | 17.5 |
| Seventh Day Adventist | 0.6 | 0.3 | 0.3 | 0.8 | 0.3 | 0.3 | 0.4 | 0.3 | 0.3 | 0.3 |
| United Church of Christ/Congregational | 0.4 | 1.1 | 0.6 | 0.6 | 0.7 | 0.6 | 0.7 | 0.8 | 1.0 | 1.2 |
| Other Christian | 14.1 | 11.7 | 13.1 | 8.8 | 8.9 | 6.6 | 15.5 | 20.5 | 15.8 | 21.0 |
| Other Religion | 2.6 | 2.3 | 1.5 | 2.3 | 1.8 | 1.3 | 2.0 | 1.3 | 1.8 | 1.8 |
| None | 13.9 | 18.2 | 13.1 | 11.3 | 9.6 | 9.8 | 12.6 | 11.6 | 10.5 | 13.1 |

2009 CIRP Freshman Survey
Weighted National Norms—Public, Catholic, and Other Religious 4-year Colleges by Selectivity

| | Public 4-year Colleges Catholic 4-year Colleges | | | | | leges | Other Religious 4-year Colleges | | | |
|---|---|--------|------|------|--------|-------|---------------------------------|------|--------|------|
| | Low | Medium | High | Low | Medium | High | Very Low | Low | Medium | High |
| Mother's current religious preference: | | | | | | | | | | |
| Baptist | 22.0 | 8.4 | 15.5 | 17.3 | 5.1 | 3.5 | 45.2 | 24.5 | 16.6 | 9.8 |
| Buddhist | 1.3 | 0.7 | 0.6 | 1.1 | 0.3 | 0.5 | 0.2 | 0.3 | 0.2 | 8.0 |
| Church of Christ | 8.6 | 7.1 | 4.4 | 5.2 | 4.4 | 3.6 | 7.2 | 5.2 | 12.2 | 3.0 |
| Eastern Orthodox | 0.6 | 0.9 | 0.6 | 0.5 | 0.7 | 0.9 | 0.1 | 0.4 | 0.5 | 0.5 |
| Episcopalian | 0.8 | 1.6 | 2.1 | 1.0 | 0.5 | 1.5 | 0.9 | 0.9 | 1.0 | 3.4 |
| Hindu | 0.2 | 0.5 | 0.3 | 0.4 | 0.6 | 0.2 | 0.0 | 0.2 | 0.3 | 0.5 |
| Jewish | 1.5 | 2.5 | 2.2 | 0.5 | 0.3 | 8.0 | 0.2 | 0.4 | 0.6 | 2.3 |
| LDS (Mormon) | 0.5 | 0.3 | 0.7 | 0.1 | 0.1 | 0.1 | 0.2 | 0.3 | 0.2 | 0.3 |
| Lutheran | 1.6 | 3.7 | 5.3 | 1.5 | 3.7 | 3.1 | 0.7 | 4.4 | 10.0 | 9.8 |
| Methodist | 3.6 | 3.3 | 8.8 | 2.5 | 4.8 | 2.5 | 6.7 | 8.8 | 8.8 | 7.6 |
| Muslim | 0.8 | 1.2 | 0.6 | 1.2 | 3.3 | 0.5 | 0.7 | 0.2 | 0.4 | 0.7 |
| Presbyterian | 1.6 | 2.7 | 4.5 | 1.1 | 2.3 | 2.4 | 2.9 | 5.0 | 3.9 | 8.2 |
| Quaker | 0.1 | 0.1 | 0.2 | 0.1 | 0.2 | 0.3 | 0.1 | 0.3 | 0.2 | 0.4 |
| Roman Catholic | 28.7 | 37.3 | 28.7 | 48.5 | 55.6 | 65.2 | 7.3 | 17.8 | 19.7 | 18.4 |
| Seventh Day Adventist | 0.5 | 0.3 | 0.3 | 0.8 | 0.3 | 0.3 | 0.5 | 0.3 | 0.4 | 0.2 |
| United Church of Christ/Congregational | 0.4 | 1.4 | 0.7 | 0.6 | 8.0 | 8.0 | 0.9 | 0.9 | 1.1 | 1.4 |
| Other Christian | 16.0 | 12.7 | 14.1 | 9.5 | 9.4 | 6.9 | 17.7 | 21.6 | 16.8 | 22.1 |
| Other Religion | 2.6 | 2.2 | 1.6 | 2.2 | 1.7 | 1.4 | 2.5 | 1.4 | 1.7 | 2.0 |
| None | 8.5 | 13.2 | 8.7 | 5.9 | 5.9 | 5.6 | 6.1 | 7.1 | 5.2 | 8.5 |
| For the activities below, indicate which ones you | | | | | | | | | | |
| "frequently" or "occasionally" did during the | | | | | | | | | | |
| past year: | | | | | | | | | | |
| Attended a religious service | 75.6 | 67.4 | 78.0 | 81.7 | 82.9 | 84.8 | 88.4 | 85.3 | 86.5 | 83.1 |
| Was bored in class* | 35.0 | 38.0 | 42.9 | 27.3 | 35.1 | 36.1 | 35.1 | 38.1 | 38.0 | 36.1 |
| Participated in political demonstrations | 27.7 | 24.3 | 22.4 | 27.9 | 27.0 | 26.2 | 33.3 | 24.8 | 24.9 | 27.1 |
| Tutored another student | 50.7 | 43.3 | 54.4 | 52.7 | 51.6 | 52.5 | 48.6 | 49.9 | 51.4 | 54.8 |
| Studied with other students | 85.9 | 84.2 | 86.6 | 85.8 | 87.4 | 89.7 | 84.5 | 85.9 | 85.8 | 89.1 |
| Was a guest in a teacher's home | 19.7 | 17.4 | 21.3 | 15.6 | 18.5 | 19.0 | 24.0 | 27.1 | 27.0 | 29.6 |
| Smoked cigarettes* | 4.8 | 5.9 | 4.6 | 4.8 | 4.6 | 3.2 | 5.4 | 3.1 | 3.1 | 3.1 |
| Drank beer | 32.0 | 42.5 | 39.6 | 30.7 | 38.1 | 51.6 | 24.7 | 28.7 | 28.1 | 34.4 |
| Drank wine or liquor | 39.8 | 46.8 | 43.9 | 39.7 | 42.4 | 54.2 | 37.1 | 32.7 | 33.0 | 40.3 |
| Felt overwhelmed by all I had to do* | 25.7 | 27.7 | 26.5 | 28.0 | 31.0 | 29.0 | 26.6 | 29.1 | 29.3 | 31.0 |
| Felt depressed* | 7.4 | 7.3 | 5.0 | 6.8 | 6.9 | 5.1 | 10.4 | 6.8 | 6.7 | 6.5 |
| Performed volunteer work | 78.3 | 80.3 | 84.8 | 84.0 | 84.5 | 90.4 | 81.2 | 84.4 | 87.2 | 90.9 |
| Played a musical instrument | 39.6 | 39.0 | 42.8 | 34.6 | 37.7 | 38.7 | 37.5 | 43.3 | 45.0 | 55.6 |
| Asked a teacher for advice after class* | 28.3 | 24.7 | 25.2 | 30.3 | 25.6 | 29.0 | 27.2 | 26.5 | 26.7 | 32.3 |
| Voted in a student election* | 21.8 | 19.8 | 19.8 | 24.5 | 20.2 | 24.7 | 28.6 | 21.8 | 21.0 | 23.2 |
| Socialized with someone of another racial/ethnic | | | | | | | | | | |
| group* | 68.1 | 65.9 | 69.9 | 74.6 | 61.6 | 63.4 | 74.3 | 66.8 | 66.5 | 67.4 |
| Came late to class | 59.4 | 60.0 | 57.2 | 52.4 | 49.3 | 54.8 | 57.3 | 53.4 | 54.7 | 55.4 |
| Used the Internet: | | | | | | | | | | |
| For research or homework* | 69.8 | 72.7 | 75.8 | 76.9 | 78.3 | 81.8 | 71.1 | 71.7 | 72.9 | 79.5 |
| To read news sites* | 39.1 | 40.2 | 40.4 | 47.3 | 41.5 | 44.7 | 40.1 | 34.4 | 36.7 | 41.5 |
| To read blogs* | 25.3 | 25.2 | 22.9 | 30.5 | 26.6 | 23.7 | 27.4 | 23.2 | 24.5 | 23.4 |
| To blog* | 15.6 | 14.9 | 13.0 | 18.2 | 15.6 | 12.7 | 18.2 | 15.2 | 15.4 | 13.1 |
| *responses for "frequently" only | | | | | | | | | | |
| | | | | | | | 1 | | | |

2009 CIRP Freshman Survey
Weighted National Norms—Public, Catholic, and Other Religious 4-year Colleges by Selectivity

| | Pub | lic 4-year Colleg | jes | Cat | tholic 4-year Co | lleges | Other Religious 4-year Colleges | | | es . |
|--|--------------|-------------------|--------------|--------------|------------------|--------------|---------------------------------|--------------|--------------|--------------|
| | Low | Medium | High | Low | Medium | High | Very Low | Low | Medium | High |
| For the activities below, indicate which ones you "frequently" or "occasionally" did during the past year: | | | | | | | | | | |
| Performed community service as part of a class | 56.9 | 56.5 | 57.0 | 65.7 | 64.4 | 68.3 | 58.4 | 57.8 | 62.0 | 62.5 |
| Discussed religion* | 25.9 | 23.2 | 32.4 | 29.9 | 30.1 | 34.3 | 32.2 | 35.3 | 38.5 | 43.6 |
| Discussed politics* | 23.9 3.4 | 26.9 2.5 | 34.0 2.4 | 25.7 1.9 | 29.9 2.3 | 36.0 2.0 | 26.2 3.2 | 27.1 2.5 | 29.6 2.7 | 39.8 |
| Skipped school/class* | 3.4 | 2.5 | 2.4 | 1.9 | 2.3 | 2.0 | 3.2 | 2.5 | 2.7 | 2.3 |
| *responses for "frequently" only | | | | | | | | | | |
| Student rated self as "Highest 10%" or "Above Average" as compared with the average person their age: | | | | | | | | | | |
| Academic ability | 52.5 | 55.7 | 71.6 | 52.3 | 64.2 | 70.3 | 47.7 | 59.7 | 64.4 | 77.9 |
| Artistic ability | 26.9 39.0 | 28.2 38.6 | 26.6 37.3 | 22.5 39.5 | 23.6 36.2 | 23.5 35.5 | 22.7 39.9 | 24.3 34.4 | 26.4 35.0 | 34.2 33.6 |
| Computer skills | 67.3 | 38.6 73.5 | 37.3 75.7 | 73.6 | 36.2 74.7 | 35.5 77.7 | 69.9 | 73.8 | 74.3 | 77.0 |
| Cooperativeness Creativity | 52.7 | 73.5 55.7 | 53.0 | 73.6 51.6 | 74.7 51.3 | 52.1 | 55.9 | 73.6 50.7 | 74.3 52.8 | 59.8 |
| Drive to achieve | 71.4 | 68.2 | 75.1 | 76.4 | 76.5 | 76.4 | 74.1 | 74.4 | 74.3 | 76.7 |
| Emotional health | 49.3 | 50.8 | 57.4 | 50.3 | 52.8 | 56.7 | 51.8 | 54.7 | 54.0 | 56.4 |
| Leadership ability | 57.1 | 56.5 | 64.2 | 57.3 | 60.0 | 64.0 | 63.7 | 61.6 | 62.3 | 63.7 |
| Mathematical ability | 32.3 | 32.3 | 45.5 | 31.9 | 37.3 | 39.8 | 30.6 | 36.4 | 38.9 | 43.3 |
| Physical health | 49.0 | 52.8 | 58.5 | 52.0 | 55.4 | 61.1 | 53.2 | 58.8 | 54.7 | 56.3 |
| Popularity | 37.1 | 37.1 | 38.2 | 36.7 | 36.8 | 41.6 | 44.4 | 37.9 | 36.5 | 36.8 |
| Public speaking ability | 33.0 | 32.6 | 36.7 | 30.6 | 34.2 | 38.2 | 33.2 | 34.1 | 36.2 | 42.2 |
| Self-confidence (intellectual) | 57.2 | 51.8 | 60.2 | 55.8 | 55.1 | 57.1 | 64.0 | 56.3 | 57.8 | 62.6 |
| Self-confidence (social) | 55.0 | 49.6 | 52.6 | 51.8 | 50.4 | 51.8 | 60.7 | 50.9 | 50.8 | 49.9 |
| Self-understanding | 57.2 | 54.2 | 58.6 | 56.1 | 54.0 | 55.8 | 61.6 | 55.4 | 55.9 | 61.6 |
| Spirituality | 42.6 | 32.2 | 40.9 | 39.3 | 39.2 | 38.0 | 49.2 | 47.2 | 48.9 | 48.1 |
| Understanding of others | 64.0 | 67.2 | 66.9 | 65.6 | 67.3 | 68.4 | 65.6 | 67.0 | 66.8 | 70.5 |
| Writing ability | 38.6 | 43.0 | 45.6 | 39.2 | 42.1 | 47.6 | 39.3 | 40.2 | 42.7 | 53.7 |
| Ability to see the world from someone else's | | | | | | | | | | |
| perspective | 59.6 | 63.1 | 65.0 | 59.2 | 60.7 | 64.9 | 57.4 | 58.8 | 61.0 | 69.6 |
| Tolerance of others with different beliefs | 64.9 57.2 | 69.6 56.3 | 72.6 | 68.9 56.6 | 69.7 | 72.9 | 61.9 | 63.5 | 66.2 | 75.5 59.4 |
| Openness to having my own views challenged Ability to discuss and negotiate controversial issues | 57.2 | 56.3 60.4 | 56.6 63.6 | 56.6 57.2 | 56.6 58.8 | 57.3 61.9 | 54.9 57.9 | 51.5 55.0 | 52.6 56.8 | 63.7 |
| Ability to work cooperatively with diverse people | 72.8 | 76.5 | 78.8 | 75.3 | 76.0 | 78.6 | 75.0 | 72.8 | 73.9 | 79.9 |
| What is the highest level of formal education obtained by your <u>father</u> ? | 72.0 | 70.5 | 70.0 | 75.5 | 70.0 | 70.0 | 73.0 | 72.0 | 75.5 | 75.5 |
| Grammar school or less | 11.7 | 3.6 | 2.2 | 8.9 | 4.7 | 2.5 | 6.4 | 2.9 | 3.0 | 1.6 |
| Some high school | 11.4 | 5.8 | 3.8 | 9.4 | 6.1 | 3.2 | 13.4 | 4.9 | 4.3 | 2.4 |
| High school graduate | 26.5 | 26.8 | 18.3 | 30.4 | 26.7 | 15.7 | 36.3 | 28.3 | 24.2 | 12.4 |
| Postsecondary school other than college | 3.0 | 4.2 | 3.8 | 3.9 | 5.0 | 3.3 | 3.1 | 4.4 | 4.5 | 3.0 |
| Some college | 18.1 | 16.3 | 15.1 | 16.0 | 15.5 | 14.0 | 15.6 | 17.7 | 17.3 | 12.0 |
| College degree | 17.9 | 27.3 | 31.8 | 19.2 | 26.3 | 32.1 | 16.7 | 26.9 | 27.1 | 31.7 |
| Some graduate school | 0.9 | 1.4 | 2.2 | 1.3 | 1.4 | 2.8 | 1.2 | 1.4 | 2.0 | 3.1 |
| Graduate degree | 10.5 | 14.6 | 22.8 | 10.9 | 14.4 | 26.3 | 7.3 | 13.5 | 17.6 | 33.8 |

2009 CIRP Freshman Survey
Weighted National Norms—Public, Catholic, and Other Religious 4-year Colleges by Selectivity

| | Pub | lic 4-year Colleg | jes | Cat | holic 4-year Col | leges | Other Religious 4-year Colleges | | | |
|--|------|-------------------|------|------|------------------|-------|---------------------------------|------|--------|------|
| | Low | Medium | High | Low | Medium | High | Very Low | Low | Medium | High |
| What is the highest level of formal education | | | | | | | | | | |
| obtained by your mother? | | | | | | | | | | |
| Grammar school or less | 10.7 | 3.1 | 1.9 | 7.2 | 4.7 | 2.4 | 5.9 | 2.7 | 2.6 | 1.5 |
| Some high school | 8.9 | 4.1 | 2.6 | 7.0 | 3.8 | 1.8 | 6.7 | 3.3 | 2.8 | 1.6 |
| High school graduate | 22.8 | 22.9 | 16.9 | 25.6 | 25.5 | 14.9 | 28.4 | 24.5 | 21.3 | 11.3 |
| Postsecondary school other than college | 3.2 | 4.4 | 3.5 | 4.9 | 4.8 | 3.8 | 3.7 | 4.8 | 3.7 | 3.1 |
| Some college | 21.3 | 18.3 | 18.1 | 16.7 | 17.0 | 15.4 | 21.6 | 20.0 | 19.6 | 14.1 |
| College degree | 21.2 | 30.6 | 36.0 | 24.6 | 28.8 | 37.4 | 22.5 | 30.6 | 33.3 | 39.6 |
| Some graduate school | 1.5 | 2.2 | 2.7 | 2.1 | 2.3 | 3.4 | 2.2 | 2.1 | 2.3 | 4.0 |
| Graduate degree | 10.5 | 14.4 | 18.3 | 11.9 | 13.2 | 20.9 | 9.1 | 12.1 | 14.2 | 24.9 |
| During the past year, did you "frequently": | | | | | | | | | | |
| Ask questions in class | 48.6 | 50.2 | 54.6 | 52.4 | 51.6 | 57.3 | 52.1 | 48.6 | 51.5 | 58.4 |
| Support your opinions with a logical argument | 45.3 | 52.5 | 59.5 | 46.6 | 52.1 | 58.8 | 47.8 | 47.0 | 51.6 | 63.4 |
| Seek solutions to problems and explain them to others | 42.8 | 45.7 | 51.7 | 45.8 | 46.8 | 50.8 | 44.2 | 41.6 | 45.7 | 56.4 |
| Revise your papers to improve your writing | 40.8 | 41.9 | 44.8 | 48.6 | 48.0 | 50.0 | 45.0 | 42.3 | 45.0 | 53.6 |
| Evaluate the quality or reliability of information you | | | | | | | | | | |
| received | 31.4 | 31.7 | 36.0 | 34.9 | 34.3 | 36.0 | 32.5 | 30.2 | 34.0 | 41.8 |
| Take a risk because you feel you have more to gain | 38.9 | 39.0 | 39.8 | 39.0 | 39.3 | 39.6 | 41.8 | 38.0 | 36.1 | 38.3 |
| Seek alternative solutions to a problem | 42.1 | 42.0 | 44.1 | 45.4 | 42.1 | 43.4 | 42.9 | 38.7 | 41.8 | 45.6 |
| Look up scientific research articles and resources | 19.0 | 18.0 | 20.6 | 22.6 | 21.0 | 21.7 | 18.8 | 17.2 | 18.1 | 22.4 |
| Explore topics on your own, even though it was not | | | | | | | | | | |
| required for a class | 27.2 | 27.9 | 30.2 | 29.2 | 26.7 | 27.4 | 26.5 | 23.0 | 27.8 | 34.0 |
| Accept mistakes as part of the learning process | 52.2 | 50.1 | 51.5 | 54.1 | 48.7 | 49.8 | 56.0 | 48.1 | 48.8 | 51.5 |
| Seek feedback on your academic work | 44.5 | 43.3 | 46.2 | 49.0 | 47.6 | 49.1 | 48.1 | 42.6 | 44.6 | 51.1 |
| Take notes during class | 62.8 | 63.2 | 64.9 | 74.9 | 73.9 | 73.2 | 71.4 | 67.4 | 66.2 | 69.1 |
| Work with other students on class assignments | 53.3 | 54.3 | 53.9 | 55.6 | 54.8 | 56.0 | 52.5 | 52.1 | 51.0 | 52.9 |

2009 CIRP Freshman Survey
Weighted National Norms—Public, Catholic, and Other Religious 4-year Colleges by Selectivity

| | Puk | olic 4-year Colleg | ges | Cat | tholic 4-year Col | lleges | Other Religious 4-year Colleges | | | !S |
|--|------|--------------------|------|------|-------------------|--------|---------------------------------|------|--------|------|
| | Low | Medium | High | Low | Medium | High | Very Low | Low | Medium | High |
| Your probable career occupation: | | | | | | | | | | |
| Accountant or actuary | 2.5 | 1.9 | 2.2 | 2.5 | 3.0 | 3.9 | 2.3 | 3.2 | 2.8 | 1.6 |
| Actor or entertainer | 1.7 | 1.9 | 1.2 | 0.6 | 0.6 | 0.7 | 1.7 | 1.3 | 1.2 | 2.4 |
| Architect or urban planner | 0.6 | 0.8 | 0.3 | 0.2 | 1.2 | 0.1 | 0.6 | 0.4 | 0.3 | 0.3 |
| Artist | 2.0 | 3.0 | 1.6 | 1.4 | 1.8 | 8.0 | 1.8 | 1.8 | 2.4 | 2.2 |
| Business (clerical) | 0.8 | 0.6 | 0.6 | 0.6 | 0.5 | 0.9 | 1.0 | 0.5 | 0.6 | 0.5 |
| Business executive (management, administrator) | 5.2 | 5.1 | 5.2 | 4.2 | 5.4 | 9.5 | 6.4 | 4.4 | 6.0 | 5.9 |
| Business owner or proprietor | 2.7 | 2.4 | 2.5 | 2.0 | 2.3 | 3.5 | 3.9 | 2.3 | 2.8 | 2.4 |
| Business salesperson or buyer | 0.6 | 0.7 | 0.9 | 0.8 | 1.0 | 1.4 | 0.2 | 0.8 | 0.6 | 0.4 |
| Clergy (minister, priest) | 0.1 | 0.1 | 0.1 | 0.0 | 0.1 | 0.1 | 0.7 | 1.0 | 1.3 | 0.5 |
| Clergy (other religious) | 0.0 | 0.0 | 0.1 | 0.1 | 0.0 | 0.1 | 0.4 | 0.4 | 0.5 | 0.3 |
| Clinical psychologist | 1.6 | 1.8 | 1.4 | 1.7 | 1.9 | 1.7 | 2.4 | 1.5 | 1.5 | 1.6 |
| College administrator/staff | 0.1 | 0.0 | 0.0 | 0.0 | 0.1 | 0.1 | 0.1 | 0.1 | 0.1 | 0.1 |
| College teacher | 0.3 | 0.3 | 0.4 | 0.1 | 0.4 | 0.3 | 0.4 | 0.4 | 0.6 | 1.1 |
| Computer programmer or analyst | 2.3 | 1.5 | 1.8 | 0.7 | 2.0 | 1.0 | 2.9 | 1.4 | 1.6 | 1.0 |
| Conservationist or forester | 0.2 | 0.3 | 0.3 | 0.1 | 0.1 | 0.1 | 0.5 | 0.2 | 0.2 | 0.4 |
| Dentist (including orthodontist) | 1.2 | 0.8 | 1.0 | 1.4 | 1.4 | 1.1 | 0.9 | 1.2 | 1.1 | 0.4 |
| Dietitian or nutritionist | 0.4 | 0.8 | 0.3 | 0.1 | 1.2 | 0.3 | 0.3 | 0.6 | 0.2 | 0.4 |
| Engineer | 5.2 | 3.1 | 7.9 | 1.0 | 1.3 | 4.3 | 1.6 | 2.2 | 2.2 | 3.7 |
| Farmer or rancher | 0.9 | 0.1 | 0.1 | 0.0 | 0.0 | 0.2 | 0.5 | 0.4 | 0.2 | 0.2 |
| Farrian convice worker (including diplomat) | 0.9 | | 0.1 | | | | 0.5 | | | |
| Foreign service worker (including diplomat) | | 0.2 | | 0.1 | 0.4 | 0.8 | | 0.5 | 0.6 | 1.8 |
| Homemaker (full-time) | 0.0 | 0.0 | 0.1 | 0.0 | 0.1 | 0.1 | 0.0 | 0.2 | 0.2 | 0.1 |
| Interior decorator (including designer) | 0.2 | 0.3 | 0.1 | 0.4 | 0.4 | 0.2 | 0.2 | 0.6 | 0.1 | 0.2 |
| Lab technician or hygienist | 0.2 | 0.2 | 0.2 | 0.3 | 0.2 | 0.1 | 0.4 | 0.2 | 0.3 | 0.1 |
| Law enforcement officer | 2.4 | 3.0 | 1.5 | 1.6 | 1.8 | 0.9 | 3.8 | 2.1 | 1.6 | 0.4 |
| Lawyer (attorney) or judge | 3.1 | 2.2 | 2.6 | 2.7 | 2.7 | 5.2 | 5.2 | 2.3 | 3.0 | 3.9 |
| Military service (career) | 0.5 | 0.4 | 9.5 | 0.1 | 0.3 | 0.7 | 0.5 | 0.5 | 0.8 | 0.4 |
| Musician (performer, composer) | 2.5 | 1.9 | 1.4 | 1.3 | 0.6 | 0.6 | 1.6 | 1.7 | 2.2 | 4.3 |
| Nurse | 7.4 | 5.0 | 6.6 | 22.2 | 11.1 | 5.0 | 4.7 | 5.7 | 5.4 | 3.2 |
| Optometrist | 0.5 | 0.2 | 0.3 | 0.4 | 0.4 | 0.2 | 0.2 | 0.2 | 0.2 | 0.3 |
| Pharmacist | 1.9 | 1.2 | 1.3 | 7.2 | 2.6 | 1.1 | 1.5 | 2.5 | 4.6 | 8.0 |
| Physician | 3.1 | 3.4 | 4.2 | 9.0 | 8.4 | 7.8 | 4.3 | 5.3 | 5.2 | 7.9 |
| Policymaker/Government | 0.5 | 0.6 | 0.9 | 0.6 | 0.7 | 1.4 | 0.6 | 1.0 | 0.7 | 1.5 |
| School counselor | 0.6 | 0.5 | 0.3 | 0.5 | 0.5 | 0.5 | 0.8 | 0.4 | 0.5 | 0.3 |
| School principal or superintendent | 0.1 | 0.1 | 0.1 | 0.0 | 0.0 | 0.0 | 0.2 | 0.1 | 0.1 | 0.0 |
| Scientific researcher | 1.1 | 1.3 | 2.1 | 0.9 | 1.5 | 1.5 | 0.9 | 1.3 | 1.8 | 2.9 |
| Social, welfare, or recreation worker | 2.1 | 1.3 | 0.9 | 1.3 | 1.3 | 1.2 | 2.2 | 1.4 | 1.2 | 1.3 |
| Therapist (physical, occupational, speech) | 4.1 | 4.2 | 3.5 | 2.7 | 7.1 | 4.3 | 4.2 | 5.5 | 4.1 | 3.6 |
| Teacher or administrator (elementary) | 5.4 | 8.9 | 5.2 | 3.9 | 6.1 | 5.2 | 7.8 | 8.1 | 7.7 | 3.9 |
| Teacher or administrator (secondary) | 5.2 | 8.1 | 5.3 | 2.7 | 6.0 | 4.6 | 5.2 | 8.0 | 7.7 | 5.4 |
| Veterinarian | 1.6 | 0.5 | 0.9 | 0.6 | 0.7 | 0.7 | 1.7 | 1.9 | 0.9 | 1.1 |
| Writer or journalist | 2.1 | 3.0 | 2.1 | 1.5 | 2.8 | 2.9 | 2.4 | 2.2 | 2.6 | 3.9 |
| Skilled trades | 0.2 | 0.5 | 0.2 | 0.1 | 0.3 | 0.2 | 0.6 | 0.3 | 0.1 | 0.2 |
| Laborer (unskilled) | 0.2 | 0.5 | 0.3 | 0.2 | 0.3 | 0.3 | 0.1 | 0.3 | 0.3 | 0.2 |
| Semi-skilled worker | 0.2 | 0.2 | 0.3 | 0.1 | 0.1 | 0.3 | 0.2 | 0.1 | 0.2 | 0.1 |
| Unemployed | 2.5 | 1.1 | 1.1 | 2.2 | 1.4 | 1.0 | 1.9 | 1.7 | 1.4 | 1.0 |
| Other | 10.3 | 10.3 | 7.1 | 9.5 | 8.3 | 6.8 | 11.0 | 10.6 | 9.3 | 8.3 |
| Undecided | 13.6 | 15.3 | 13.3 | 10.2 | 9.8 | 16.4 | 8.8 | 11.2 | 10.6 | 17.1 |
| Onucciaca | 13.0 | 13.3 | 13.3 | 10.2 | 5.0 | 10.7 | 0.0 | 11.4 | 10.0 | 17.1 |

2009 CIRP Freshman Survey
Weighted National Norms—Public, Catholic, and Other Religious 4-year Colleges by Selectivity

| | Puk | olic 4-year Collec | ges | Cat | tholic 4-year Col | lleges | Ot | Other Religious 4-year Colleges | | | |
|--|------|--------------------|------|------|-------------------|--------|----------|---------------------------------|--------|------|--|
| | Low | Medium | High | Low | Medium | High | Very Low | Low | Medium | High | |
| Your <u>father's</u> occupation: | | | | | | | | | | | |
| Accountant or actuary | 1.5 | 2.3 | 2.7 | 2.5 | 2.7 | 4.1 | 1.3 | 1.9 | 2.2 | 3.0 | |
| Actor or entertainer | 0.2 | 0.1 | 0.1 | 0.1 | 0.2 | 0.0 | 0.1 | 0.1 | 0.1 | 0.1 | |
| Architect or urban planner | 1.0 | 1.0 | 1.0 | 0.5 | 0.9 | 0.9 | 1.1 | 8.0 | 8.0 | 1.2 | |
| Artist | 0.3 | 0.4 | 0.3 | 0.1 | 0.1 | 0.2 | 0.3 | 0.1 | 0.4 | 0.6 | |
| Business (clerical) | 1.4 | 1.6 | 1.4 | 1.1 | 1.6 | 1.4 | 1.2 | 0.9 | 1.0 | 1.3 | |
| Business executive (management, administrator) | 6.2 | 9.0 | 11.6 | 6.8 | 9.1 | 15.0 | 5.5 | 9.1 | 8.9 | 12.6 | |
| Business owner or proprietor | 7.1 | 8.3 | 8.5 | 6.8 | 7.7 | 9.8 | 6.8 | 7.3 | 8.4 | 8.9 | |
| Business salesperson or buyer | 3.2 | 4.5 | 5.4 | 3.3 | 4.5 | 6.2 | 2.5 | 4.4 | 3.9 | 4.6 | |
| Clergy (minister, priest) | 0.4 | 0.2 | 0.7 | 0.4 | 0.3 | 0.2 | 1.3 | 1.9 | 2.4 | 2.6 | |
| Clergy (other religious) | 0.1 | 0.0 | 0.1 | 0.1 | 0.1 | 0.0 | 0.1 | 0.3 | 0.4 | 0.4 | |
| Clinical psychologist | 0.0 | 0.1 | 0.1 | 0.1 | 0.1 | 0.1 | 0.1 | 0.1 | 0.1 | 0.3 | |
| College administrator/staff | 0.2 | 0.2 | 0.4 | 0.4 | 0.5 | 0.4 | 0.3 | 0.4 | 0.4 | 0.7 | |
| College teacher | 0.2 | 0.2 | 0.4 | 0.3 | 0.6 | 0.5 | 0.4 | 0.5 | 0.6 | 1.6 | |
| Computer programmer or analyst | 2.3 | 3.6 | 4.7 | 2.4 | 3.1 | 3.2 | 2.1 | 3.0 | 3.7 | 3.8 | |
| Conservationist or forester | 0.1 | 0.1 | 0.2 | 0.0 | 0.1 | 0.1 | 0.1 | 0.0 | 0.2 | 0.2 | |
| Dentist (including orthodontist) | 0.2 | 0.3 | 0.4 | 0.2 | 0.3 | 0.7 | 0.1 | 0.2 | 0.2 | 0.6 | |
| Dietitian or nutritionist | 0.2 | 0.1 | 0.1 | 0.1 | 0.1 | 0.1 | 0.2 | 0.1 | 0.1 | 0.1 | |
| Engineer | 6.4 | 8.6 | 9.0 | 5.5 | 7.7 | 7.0 | 4.8 | 7.0 | 6.7 | 7.5 | |
| Farmer or rancher | 1.4 | 0.5 | 0.7 | 0.5 | 0.6 | 0.5 | 1.0 | 1.4 | 2.2 | 1.1 | |
| Foreign service worker (including diplomat) | 0.0 | 0.0 | 0.1 | 0.1 | 0.0 | 0.0 | 0.1 | 0.1 | 0.0 | 0.2 | |
| Homemaker (full-time) | 0.3 | 0.3 | 0.3 | 0.4 | 0.2 | 0.3 | 0.4 | 0.4 | 0.3 | 0.3 | |
| Interior decorator (including designer) | 0.1 | 0.0 | 0.0 | 0.1 | 0.0 | 0.1 | 0.0 | 0.0 | 0.0 | 0.1 | |
| Lab technician or hygienist | 0.3 | 0.3 | 0.3 | 0.4 | 0.3 | 0.3 | 0.2 | 0.3 | 0.4 | 0.2 | |
| Law enforcement officer | 2.1 | 2.7 | 2.3 | 2.8 | 2.2 | 2.1 | 2.0 | 2.3 | 2.1 | 1.2 | |
| Lawyer (attorney) or judge | 0.9 | 1.4 | 1.7 | 0.7 | 1.3 | 3.9 | 0.5 | 0.8 | 1.3 | 3.9 | |
| Military service (career) | 2.3 | 1.0 | 3.7 | 1.5 | 0.9 | 0.9 | 4.9 | 1.8 | 2.1 | 1.1 | |
| Musician (performer, composer) | 0.4 | 0.3 | 0.2 | 0.2 | 0.1 | 0.2 | 0.6 | 0.3 | 0.2 | 0.5 | |
| Nurse | 0.7 | 0.5 | 0.5 | 1.3 | 0.9 | 0.5 | 0.7 | 0.4 | 0.4 | 0.5 | |
| Optometrist | 0.1 | 0.1 | 0.1 | 0.0 | 0.1 | 0.1 | 0.0 | 0.1 | 0.1 | 0.1 | |
| Pharmacist | 0.2 | 0.3 | 0.4 | 0.6 | 0.6 | 0.3 | 0.2 | 0.3 | 0.4 | 0.4 | |
| Physician | 0.5 | 0.7 | 1.5 | 1.1 | 1.5 | 2.5 | 0.4 | 1.0 | 1.5 | 4.0 | |
| Policymaker/Government | 0.5 | 0.6 | 1.1 | 0.7 | 0.6 | 0.8 | 1.0 | 0.6 | 0.8 | 0.7 | |
| School counselor | 0.1 | 0.1 | 0.1 | 0.0 | 0.1 | 0.1 | 0.1 | 0.2 | 0.1 | 0.1 | |
| School principal or superintendent | 0.2 | 0.2 | 0.2 | 0.1 | 0.2 | 0.3 | 0.3 | 0.4 | 0.3 | 0.3 | |
| Scientific researcher | 0.1 | 0.4 | 0.7 | 0.2 | 0.2 | 0.4 | 0.1 | 0.4 | 0.2 | 1.0 | |
| Social, welfare, or recreation worker | 0.6 | 0.6 | 0.5 | 0.6 | 0.7 | 0.5 | 0.5 | 0.5 | 0.5 | 0.7 | |
| Therapist (physical, occupational, speech) | 0.3 | 0.3 | 0.3 | 0.3 | 0.3 | 0.3 | 0.1 | 0.4 | 0.3 | 0.5 | |
| Teacher or administrator (elementary) | 0.8 | 0.8 | 0.7 | 0.6 | 0.6 | 0.8 | 0.7 | 0.9 | 0.7 | 1.1 | |
| Teacher or administrator (secondary) | 1.5 | 1.6 | 2.2 | 1.2 | 1.7 | 1.7 | 1.2 | 2.3 | 2.4 | 2.8 | |
| Veterinarian | 0.2 | 0.1 | 0.2 | 0.0 | 0.1 | 0.1 | 0.1 | 0.1 | 0.1 | 0.2 | |
| Writer or journalist | 0.2 | 0.3 | 0.2 | 0.3 | 0.5 | 0.4 | 0.4 | 0.1 | 0.1 | 0.6 | |
| Skilled trades | 6.7 | 9.8 | 7.5 | 7.2 | 8.9 | 6.9 | 7.4 | 9.4 | 8.0 | 5.3 | |
| Laborer (unskilled) | 5.1 | 3.5 | 2.3 | 4.4 | 5.0 | 2.2 | 4.5 | 4.2 | 3.5 | 1.7 | |
| Semi-skilled worker | 4.1 | 2.8 | 2.3 | 3.3 | 3.7 | 1.9 | 3.5 | 3.8 | 3.0 | 1.7 | |
| Unemployed | 7.2 | 5.2 | 3.4 | 8.6 | 6.1 | 3.3 | 10.7 | 4.7 | 4.1 | 2.8 | |
| Other | 31.9 | 25.3 | 19.6 | 32.1 | 22.7 | 18.8 | 30.2 | 24.8 | 24.5 | 16.6 | |
| Vuici | 31.3 | ۷۵.۵ | 13.0 | JZ.1 | LL.1 | 10.0 | 30.2 | 24.0 | 24.3 | 10.0 | |

2009 CIRP Freshman Survey
Weighted National Norms—Public, Catholic, and Other Religious 4-year Colleges by Selectivity

| | Puk | olic 4-year Colleg | ges | Ca | tholic 4-year Co | lleges | Other Religious 4-year Colleges | | | |
|--|------|--------------------|------|------|------------------|--------|---------------------------------|------|--------|------|
| | Low | Medium | High | Low | Medium | High | Very Low | Low | Medium | High |
| Your mother's occupation: | | | | | | | | | | |
| Accountant or actuary | 5.1 | 5.1 | 5.9 | 4.8 | 4.4 | 4.5 | 5.0 | 5.1 | 4.5 | 4.3 |
| Actor or entertainer | 0.1 | 0.0 | 0.0 | 0.0 | 0.1 | 0.1 | 0.0 | 0.0 | 0.0 | 0.1 |
| Architect or urban planner | 0.1 | 0.1 | 0.2 | 0.1 | 0.1 | 0.2 | 0.1 | 0.1 | 0.1 | 0.3 |
| Artist | 0.4 | 0.5 | 0.7 | 0.2 | 0.2 | 0.5 | 0.4 | 0.3 | 0.7 | 1.1 |
| Business (clerical) | 3.4 | 4.5 | 4.5 | 3.8 | 5.1 | 3.9 | 3.8 | 4.4 | 4.6 | 3.4 |
| Business executive (management, administrator) | 5.0 | 5.8 | 6.2 | 6.2 | 5.5 | 6.4 | 6.2 | 5.0 | 5.2 | 5.6 |
| Business owner or proprietor | 2.9 | 2.7 | 2.8 | 2.4 | 2.4 | 3.0 | 3.4 | 3.0 | 2.9 | 3.1 |
| Business salesperson or buyer | 2.1 | 2.4 | 2.5 | 1.5 | 1.7 | 2.4 | 1.3 | 1.8 | 1.9 | 1.9 |
| Clergy (minister, priest) | 0.1 | 0.1 | 0.1 | 0.2 | 0.1 | 0.0 | 0.4 | 0.2 | 0.3 | 0.4 |
| Clergy (other religious) | 0.0 | 0.1 | 0.2 | 0.0 | 0.0 | 0.1 | 0.1 | 0.2 | 0.2 | 0.5 |
| Clinical psychologist | 0.1 | 0.1 | 0.2 | 0.2 | 0.1 | 0.2 | 0.1 | 0.1 | 0.2 | 0.3 |
| College administrator/staff | 0.5 | 0.4 | 0.4 | 0.5 | 0.9 | 1.0 | 0.5 | 1.1 | 0.7 | 1.0 |
| College teacher | 0.2 | 0.3 | 0.4 | 0.1 | 0.4 | 0.4 | 0.1 | 0.3 | 0.4 | 1.1 |
| Computer programmer or analyst | 0.9 | 1.3 | 1.5 | 1.0 | 1.2 | 1.2 | 1.2 | 1.2 | 1.0 | 1.2 |
| Conservationist or forester | 0.0 | 0.0 | 0.1 | 0.0 | 0.0 | 0.0 | 0.1 | 0.1 | 0.0 | 0.1 |
| Dentist (including orthodontist) | 0.5 | 0.5 | 0.6 | 0.6 | 0.5 | 0.5 | 0.4 | 0.5 | 0.4 | 0.5 |
| Dietitian or nutritionist | 0.3 | 0.2 | 0.4 | 0.5 | 0.3 | 0.4 | 0.5 | 0.2 | 0.4 | 0.5 |
| Engineer | 0.6 | 0.6 | 0.9 | 0.5 | 0.4 | 0.6 | 0.4 | 0.4 | 0.5 | 0.7 |
| Farmer or rancher | 0.2 | 0.1 | 0.5 | 0.5 | 0.1 | 0.1 | 0.2 | 0.4 | 0.2 | 0.7 |
| Foreign service worker (including diplomat) | 0.0 | 0.0 | 0.1 | 0.1 | 0.0 | 0.1 | 0.1 | 0.2 | 0.0 | 0.2 |
| Homemaker (full-time) | 5.6 | 4.9 | 7.7 | 4.4 | 7.9 | 10.3 | 4.4 | 7.6 | 9.1 | 11.8 |
| Interior decorator (including designer) | 0.3 | 0.3 | 0.5 | 0.2 | 0.2 | 0.6 | 0.1 | 0.3 | 0.4 | 0.6 |
| Lab technician or hygienist | 0.6 | 0.6 | 0.3 | 0.2 | 0.2 | 0.6 | 0.6 | 0.5 | 0.4 | 0.6 |
| Law enforcement officer | 0.5 | 0.3 | 0.8 | 0.5 | 0.7 | 0.0 | 1.1 | 0.8 | 0.8 | 0.0 |
| Lawyer (attorney) or judge | 0.5 | 0.6 | 0.3 | 0.3 | 0.4 | 1.3 | 0.6 | 0.3 | 0.4 | 1.6 |
| Military service (career) | 0.3 | 0.0 | 0.7 | 0.3 | 0.3 | 0.1 | 0.6 | 0.4 | 0.4 | 0.1 |
| | 0.3 | 0.1 | 0.4 | 0.3 | 0.1 | 0.1 | 0.8 | 0.3 | 0.3 | 0.1 |
| Musician (performer, composer) | 8.3 | 9.3 | 8.9 | 11.9 | 9.8 | 9.2 | 10.1 | 8.2 | 8.6 | 7.4 |
| Nurse | | 9.3 0.2 | | 0.3 | | 0.2 | 0.1 | 0.2 | | |
| Optometrist | 0.1 | | 0.1 | | 0.2 | | | | 0.1 | 0.2 |
| Pharmacist | 0.3 | 0.4 | 0.5 | 0.5 | 0.5 | 0.4 | 0.4 | 0.3 | 0.5 | 0.5 |
| Physician | 0.3 | 0.4 | 0.6 | 0.5 | 0.6 | 0.7 | 0.1 | 0.4 | 0.5 | 1.4 |
| Policymaker/Government | 0.5 | 0.4 | 0.7 | 0.4 | 0.4 | 0.5 | 1.4 | 0.3 | 0.5 | 0.6 |
| School counselor | 0.3 | 0.3 | 0.4 | 0.1 | 0.3 | 0.5 | 0.2 | 0.5 | 0.5 | 0.4 |
| School principal or superintendent | 0.3 | 0.2 | 0.2 | 0.4 | 0.2 | 0.3 | 0.3 | 0.2 | 0.3 | 0.3 |
| Scientific researcher | 0.1 | 0.2 | 0.4 | 0.1 | 0.3 | 0.3 | 0.0 | 0.2 | 0.2 | 0.4 |
| Social, welfare, or recreation worker | 2.1 | 1.9 | 1.5 | 2.3 | 1.8 | 1.8 | 2.3 | 1.6 | 1.6 | 1.9 |
| Therapist (physical, occupational, speech) | 1.1 | 1.6 | 1.9 | 1.1 | 1.4 | 1.9 | 0.8 | 1.2 | 1.4 | 2.1 |
| Teacher or administrator (elementary) | 6.4 | 7.5 | 8.9 | 6.6 | 6.9 | 8.5 | 6.4 | 9.6 | 8.9 | 9.1 |
| Teacher or administrator (secondary) | 3.2 | 3.4 | 4.7 | 2.4 | 3.2 | 4.0 | 3.2 | 4.5 | 4.3 | 4.9 |
| Veterinarian | 0.1 | 0.1 | 0.2 | 0.1 | 0.1 | 0.1 | 0.2 | 0.2 | 0.1 | 0.2 |
| Writer or journalist | 0.1 | 0.2 | 0.4 | 0.1 | 0.5 | 0.5 | 0.2 | 0.2 | 0.3 | 0.8 |
| Skilled trades | 1.5 | 2.1 | 1.3 | 1.0 | 1.7 | 1.4 | 1.8 | 1.6 | 1.3 | 1.0 |
| Laborer (unskilled) | 2.7 | 1.8 | 1.2 | 1.9 | 2.4 | 1.1 | 2.9 | 1.9 | 1.5 | 0.9 |
| Semi-skilled worker | 2.5 | 1.9 | 1.8 | 1.4 | 2.4 | 1.4 | 1.9 | 2.1 | 1.7 | 1.2 |
| Unemployed | 10.7 | 8.9 | 6.9 | 9.4 | 8.2 | 6.8 | 10.2 | 7.5 | 6.8 | 6.1 |
| Other | 28.9 | 27.5 | 21.5 | 30.1 | 26.0 | 21.5 | 25.3 | 25.0 | 25.1 | 19.1 |

2009 CIRP Freshman Survey
Weighted National Norms—Public, Catholic, and Other Religious 4-year Colleges by Selectivity

| | Pub | lic 4-year Colleg | jes | Cat | tholic 4-year Col | leges | Ot | her Religiou | s 4-year College | S |
|---|------|-------------------|------|------|-------------------|-------|----------|--------------|------------------|------|
| | Low | Medium | High | Low | Medium | High | Very Low | Low | Medium | High |
| Race/Ethnicity—mark all that apply | | | | | | | | | | |
| (total may add to more than 100%) | | | | | | | | | | |
| American Indian/Alaska Native | 5.3 | 2.1 | 2.7 | 2.0 | 2.0 | 1.6 | 3.9 | 3.1 | 3.2 | 2.3 |
| Asian American/Asian | 6.2 | 3.8 | 4.1 | 6.4 | 4.3 | 3.9 | 2.0 | 2.0 | 2.3 | 6.2 |
| Native Hawaiian/Pacific Islander | 1.9 | 0.8 | 0.8 | 1.8 | 0.7 | 0.9 | 0.8 | 0.5 | 0.6 | 0.8 |
| African American/Black | 26.6 | 8.9 | 7.1 | 33.6 | 8.5 | 4.7 | 56.0 | 10.6 | 10.2 | 5.1 |
| Mexican American/Chicano | 19.6 | 2.0 | 2.7 | 5.2 | 6.8 | 2.5 | 1.3 | 4.4 | 2.4 | 2.6 |
| Puerto Rican | 1.0 | 2.3 | 1.4 | 4.9 | 2.3 | 1.6 | 2.7 | 1.0 | 1.9 | 1.0 |
| Other Latino | 8.2 | 4.7 | 2.9 | 9.5 | 2.4 | 3.7 | 3.6 | 2.3 | 2.8 | 2.5 |
| White/Caucasian | 42.7 | 81.8 | 86.7 | 44.5 | 78.0 | 87.4 | 38.3 | 84.0 | 83.9 | 87.0 |
| Other | 5.0 | 4.0 | 2.7 | 4.5 | 3.6 | 2.9 | 4.1 | 2.7 | 3.0 | 2.9 |
| Student "agree strongly" or "agree somewhat": | | | | | | | | | | |
| There is too much concern in the courts for the rights of | | | | | | | | | | |
| criminals | 57.4 | 57.8 | 59.9 | 52.2 | 59.5 | 55.8 | 56.0 | 61.6 | 62.9 | 51.1 |
| Abortion should be legal | 50.9 | 63.3 | 53.2 | 47.9 | 45.9 | 52.3 | 43.0 | 35.9 | 37.9 | 50.2 |
| Marijuana should be legalized | 42.3 | 49.7 | 42.9 | 37.2 | 36.8 | 44.9 | 41.1 | 32.1 | 31.3 | 41.1 |
| Racial discrimination is no longer a major problem | | | | | | | | | | |
| in America | 23.6 | 24.0 | 27.2 | 19.0 | 22.5 | 22.5 | 18.4 | 24.4 | 23.7 | 20.5 |
| Realistically, an individual can do little to bring about | | | | | | | | | | |
| changes in our society | 35.8 | 30.1 | 26.9 | 32.5 | 30.3 | 24.1 | 34.8 | 28.8 | 26.7 | 21.6 |
| Same-sex couples should have the right to legal | | | | | | | | | | |
| marital status | 59.4 | 70.5 | 58.3 | 65.7 | 61.8 | 65.1 | 46.8 | 42.6 | 44.1 | 57.5 |
| Only volunteers should serve in the armed forces | 59.4 | 63.6 | 60.4 | 58.2 | 61.8 | 61.1 | 53.6 | 55.2 | 55.4 | 64.6 |
| Dissent is a critical component of the political process | 51.4 | 56.5 | 60.6 | 51.3 | 57.0 | 60.9 | 50.1 | 53.5 | 55.8 | 66.1 |
| Colleges have the right to ban extreme speakers from | | | | | | | | | | |
| campus | 38.4 | 39.0 | 43.8 | 38.4 | 42.5 | 42.7 | 42.2 | 49.1 | 47.8 | 43.9 |
| Students from disadvantaged social backgrounds | | | | | | | | | | |
| should be given preferential treatment in college | | | | | | | | | | |
| admissions | 49.1 | 39.1 | 31.8 | 47.6 | 38.5 | 33.1 | 53.1 | 40.5 | 37.6 | 35.3 |
| Colleges should prohibit racist/sexist speech | | | | | | | | | | |
| on campus | 64.5 | 68.9 | 69.8 | 65.2 | 69.0 | 71.3 | 63.3 | 70.2 | 71.7 | 70.6 |
| How would you characterize your political views? | | | | | | | | | | |
| Far left | 3.0 | 2.9 | 1.9 | 2.8 | 2.1 | 1.8 | 3.1 | 1.7 | 1.6 | 3.5 |
| Liberal | 26.5 | 29.1 | 21.5 | 27.8 | 25.3 | 25.5 | 21.8 | 15.7 | 17.7 | 28.0 |
| Middle-of-the-road | 49.6 | 48.7 | 43.9 | 53.8 | 48.2 | 45.2 | 49.4 | 46.8 | 41.7 | 36.8 |
| Conservative | 18.7 | 17.7 | 29.6 | 13.8 | 22.2 | 25.4 | 22.9 | 33.2 | 35.8 | 29.5 |
| Far right | 2.2 | 1.6 | 3.1 | 1.8 | 2.2 | 2.0 | 2.7 | 2.6 | 3.3 | 2.1 |
| The following reasons were "very important" in | | | | | | | | | | |
| deciding to go to college: | | | | | | | | | | |
| My parents wanted me to go | 55.5 | 44.9 | 39.9 | 50.0 | 48.1 | 43.0 | 54.1 | 42.5 | 41.0 | 36.7 |
| To be able to get a better job | 89.2 | 84.7 | 84.3 | 89.5 | 89.4 | 84.8 | 88.5 | 83.6 | 81.1 | 76.5 |
| To gain a general education and appreciation of ideas | 73.7 | 68.8 | 66.4 | 78.8 | 70.4 | 73.0 | 78.4 | 64.8 | 66.2 | 73.9 |
| To make me a more cultured person | 53.8 | 49.0 | 47.2 | 57.2 | 49.8 | 55.9 | 57.0 | 44.1 | 47.8 | 59.1 |
| To be able to make more money | 82.2 | 75.7 | 70.7 | 80.9 | 77.6 | 72.1 | 83.5 | 68.5 | 67.8 | 58.1 |
| To learn more about things that interest me | 82.8 | 80.8 | 80.3 | 82.7 | 79.9 | 81.6 | 81.9 | 78.3 | 79.9 | 86.5 |

2009 CIRP Freshman Survey
Weighted National Norms—Public, Catholic, and Other Religious 4-year Colleges by Selectivity

| | Pub | lic 4-year Collec | ges | Cat | tholic 4-year Co | lleges | Other Religious 4-year Colleges | | | |
|--|---|---|--|--|--|--|---|--|--|---|
| | Low | Medium | High | Low | Medium | High | Very Low | Low | Medium | High |
| DURING YOUR LAST YEAR IN HIGH SCHOOL, HOW MUCH TIME DID YOU SPEND DURING A TYPICAL WEEK DOING THE FOLLOWING ACTIVITIES? | | | | | | | | | | |
| Studying/homework None Less than one hour 1 to 2 hours 3 to 5 hours 6 to 10 hours 11 to 15 hours 16 to 20 hours | 3.5 17.0 31.4 28.2 12.5 4.2 | 2.9 16.5 26.7 29.1 15.7 5.5 | 2.5 13.8 24.0 28.6 18.1 7.6 3.2 | 2.1 14.0 26.5 28.1 16.1 6.8 3.2 | 2.1 10.6 24.5 29.3 18.3 8.3 3.9 | 1.5 9.0 19.9 26.8 22.5 11.3 5.5 | 3.4 17.9 31.8 27.8 11.8 4.1 | 2.4 14.0 26.1 28.6 18.1 6.2 2.8 | 3.0 12.6 25.5 27.4 18.6 7.0 3.6 | 1.6 7.8 16.1 26.6 24.0 12.6 6.5 |
| Over 20 hours | 1.7 | 1.4 | 2.2 | 3.1 | 2.9 | 3.4 | 1.7 | 1.8 | 2.3 | 4.9 |
| Socializing with friends None Less than one hour 1 to 2 hours 3 to 5 hours 6 to 10 hours 11 to 15 hours 16 to 20 hours Over 20 hours | 0.6 2.9 10.2 23.1 22.8 14.6 8.8 17.0 | 0.4 1.6 6.2 18.1 24.3 18.3 11.7 | 0.3 1.5 6.1 18.9 26.2 19.5 11.7 | 0.7 2.5 9.2 21.8 24.5 15.2 10.0 16.0 | 0.3 1.8 6.9 20.0 25.9 18.6 10.9 | 0.2 1.1 5.2 16.8 27.8 20.9 12.8 15.1 | 0.6 2.5 9.6 22.1 21.7 15.4 8.1 20.0 | 0.2 1.5 7.5 21.0 24.9 18.4 11.2 | 0.5 2.0 7.7 21.2 25.9 17.6 9.6 15.6 | 0.3 1.2 6.2 20.1 27.9 20.6 11.1 12.6 |
| Talking with teachers outside of class None Less than one hour 1 to 2 hours 3 to 5 hours 6 to 10 hours 11 to 15 hours 16 to 20 hours Over 20 hours | 11.6 40.6 28.7 12.0 4.2 1.5 0.6 | 11.4 44.1 28.5 11.0 3.2 1.0 0.5 0.3 | 10.4 44.7 30.8 10.3 2.5 0.8 0.3 | 10.3 38.1 30.1 13.0 4.8 2.1 0.8 | 10.3 43.5 28.9 12.5 3.2 0.8 0.3 0.5 | 7.7 42.0 33.2 12.4 3.2 0.9 0.4 0.3 | 12.4 37.0 29.3 13.4 4.5 1.8 0.6 1.1 | 10.0 44.6 29.5 10.4 3.5 1.1 0.4 0.4 | 10.0 42.8 29.2 12.4 3.4 1.0 0.6 0.5 | 6.8 39.8 34.8 13.2 3.6 1.1 0.3 0.4 |
| Exercise or sports None Less than one hour 1 to 2 hours 3 to 5 hours 6 to 10 hours 11 to 15 hours 16 to 20 hours Over 20 hours | 8.1 10.8 17.6 19.2 16.0 9.6 6.4 12.3 | 5.7 8.9 15.3 18.0 17.5 13.3 8.9 12.3 | 4.2 7.8 12.9 17.1 19.9 16.2 10.1 11.9 | 8.5 11.1 16.8 18.5 15.2 10.5 7.7 11.7 | 4.8 8.6 13.9 16.4 17.1 14.4 10.2 14.7 | 3.1 5.8 11.3 16.5 19.8 18.0 11.4 14.1 | 10.3 10.9 14.5 15.8 12.7 10.8 8.7 16.3 | 4.2 7.9 11.8 15.3 15.8 16.1 11.2 | 5.0 9.6 13.1 17.5 15.6 13.9 10.1 15.3 | 4.1 8.5 14.6 18.9 18.5 15.5 9.2 |
| Partying None Less than one hour 1 to 2 hours 3 to 5 hours 6 to 10 hours 11 to 15 hours 16 to 20 hours Over 20 hours | 27.8 13.5 17.8 19.7 11.2 4.7 2.3 3.1 | 26.8 14.8 16.6 19.8 12.3 4.9 2.1 2.7 | 32.5 16.2 17.2 16.9 9.9 4.1 1.6 | 25.3 14.7 19.6 19.8 11.0 4.6 2.5 2.4 | 29.6 14.9 18.0 19.4 9.9 4.6 1.9 | 24.4 13.9 17.3 21.8 13.9 5.0 2.0 1.7 | 30.6 13.4 15.3 19.2 10.6 4.8 2.3 3.8 | 42.1 15.2 14.6 14.1 7.8 2.6 1.6 2.0 | 41.9 16.4 14.6 13.4 7.3 3.5 1.5 | 40.7 17.0 15.6 14.2 7.4 2.8 1.2 |

2009 CIRP Freshman Survey
Weighted National Norms—Public, Catholic, and Other Religious 4-year Colleges by Selectivity

| | Pub | lic 4-year Colleg | jes | Cat | tholic 4-year Co | lleges | Other Religious 4-year Colleges | | | |
|--|--|--|---|--|---|--|---|---|--|--|
| | Low | Medium | High | Low | Medium | High | Very Low | Low | Medium | High |
| DURING YOUR LAST YEAR IN HIGH SCHOOL, HOW MUCH TIME DID YOU SPEND DURING A TYPICAL WEEK DOING THE FOLLOWING ACTIVITIES? | | | - | | | | | | | |
| Working (for pay) None Less than one hour 1 to 2 hours 3 to 5 hours 6 to 10 hours 11 to 15 hours 16 to 20 hours Over 20 hours | 40.3 3.0 4.0 7.1 10.8 9.3 10.8 14.7 | 26.0 2.9 3.9 8.2 14.3 15.0 15.0 | 33.6 3.3 4.5 7.8 12.8 13.7 12.8 11.6 | 35.5 2.6 3.6 7.6 12.6 11.3 12.2 | 31.8 2.7 4.1 8.1 13.1 13.2 13.6 13.4 | 32.7 3.3 5.1 9.2 15.5 14.0 11.1 9.1 | 35.7 2.9 3.0 8.2 13.0 10.0 10.3 16.9 | 36.3 3.3 4.9 8.3 12.2 11.4 11.4 12.1 | 33.6 3.6 5.3 9.3 12.8 13.3 10.9 | 40.6 4.0 6.1 9.6 12.7 11.4 8.6 7.0 |
| Volunteer work None Less than one hour 1 to 2 hours 3 to 5 hours 6 to 10 hours 11 to 15 hours 16 to 20 hours Over 20 hours | 33.2 18.8 20.2 13.8 6.6 2.7 1.5 3.1 | 31.9 22.4 22.2 13.0 5.0 2.2 1.2 2.0 | 27.8 25.3 24.7 13.2 5.0 1.7 1.0 | 26.1 18.3 22.0 16.7 7.4 3.3 2.1 4.0 | 28.6 22.2 22.5 14.6 6.3 2.3 1.1 2.5 | 19.6 22.1 28.5 16.9 7.0 2.7 1.1 2.1 | 31.1 16.2 21.2 14.0 7.4 3.9 1.8 4.3 | 27.9 21.5 25.0 14.3 6.0 2.2 1.0 2.1 | 25.5 22.9 25.5 14.8 6.1 2.2 0.9 2.2 | 20.5 23.5 28.7 16.1 6.1 2.2 1.0 |
| Student clubs/groups None Less than one hour 1 to 2 hours 3 to 5 hours 6 to 10 hours 11 to 15 hours 16 to 20 hours Over 20 hours | 37.0 12.7 19.3 14.5 7.7 3.5 1.8 3.4 | 36.5 15.2 21.3 13.8 6.4 2.7 1.5 2.6 | 28.2 15.9 25.9 16.2 7.0 3.1 1.7 | 27.7 13.8 23.8 17.4 9.0 3.7 1.9 2.7 | 28.4 13.2 25.4 17.9 7.7 3.6 1.5 2.2 | 22.8 15.2 27.0 19.7 8.2 3.8 1.5 | 33.0 13.6 21.2 15.8 7.8 4.5 1.1 3.0 | 32.6 14.4 23.8 15.9 6.8 3.0 1.6 | 29.6 15.2 24.2 16.1 7.5 3.5 1.6 2.2 | 22.6 14.4 26.3 19.4 9.1 4.1 1.8 2.3 |
| Watching TV None Less than one hour 1 to 2 hours 3 to 5 hours 6 to 10 hours 11 to 15 hours 16 to 20 hours Over 20 hours | 6.7 16.3 24.4 24.6 14.3 6.1 2.8 4.7 | 5.9 15.6 24.4 27.0 15.6 6.1 2.2 3.2 | 6.2 15.6 25.1 27.4 15.5 5.7 2.1 | 5.9 15.5 23.7 25.5 15.4 6.5 2.8 4.7 | 5.3 14.7 24.8 27.2 16.0 6.7 2.2 3.1 | 5.5 14.1 24.7 28.0 17.1 5.9 2.4 2.2 | 6.2 13.9 22.0 24.7 15.5 7.1 3.9 6.8 | 5.0 15.4 23.9 27.3 16.6 6.3 2.5 2.9 | 6.3 14.2 24.1 27.1 16.9 6.0 2.6 2.7 | 9.6 16.3 23.8 27.1 14.6 4.9 1.8 |

2009 CIRP Freshman Survey
Weighted National Norms—Public, Catholic, and Other Religious 4-year Colleges by Selectivity

| | Pub | lic 4-year Collec | ges | Cat | tholic 4-year Co | lleges | Other Religious 4-year Colleges | | | |
|---|---|--|--|--|--|--|--|--|--|--|
| | Low | Medium | High | Low | Medium | High | Very Low | Low | Medium | High |
| DURING YOUR LAST YEAR IN HIGH SCHOOL, HOW MUCH TIME DID YOU SPEND DURING A TYPICAL WEEK DOING THE FOLLOWING ACTIVITIES? | | | | | | | | | | |
| Household/childcare duties None Less than one hour 1 to 2 hours 3 to 5 hours 6 to 10 hours 11 to 15 hours | 21.3 17.2 25.9 18.8 8.3 3.7 | 17.8 19.0 29.9 19.9 7.6 3.0 | 17.9 21.4 31.7 18.9 6.2 2.1 | 17.1 16.6 26.3 21.3 9.5 3.8 | 16.6 18.2 30.7 21.4 7.5 2.9 | 17.7 20.7 31.6 19.2 6.8 2.1 | 19.3 14.9 25.0 20.9 10.3 3.6 | 19.3 19.3 29.6 19.4 7.2 2.8 | 17.7 19.5 30.2 19.8 7.6 2.4 | 19.3 22.0 31.6 18.4 5.5 |
| 16 to 20 hours Over 20 hours | 1.5 3.3 | 1.1 1.7 | 0.8 1.1 | 1.8 3.6 | 1.1 1.7 | 0.8 1.1 | 2.1 3.9 | 1.0 1.4 | 1.4 1.4 | 0.7 0.8 |
| Reading for pleasure None Less than one hour 1 to 2 hours 3 to 5 hours 6 to 10 hours 11 to 15 hours 16 to 20 hours Over 20 hours | 31.7 21.8 21.1 13.1 6.3 3.1 1.2 | 28.5 21.9 21.6 15.0 7.3 3.2 1.2 | 25.8 23.6 22.5 15.8 7.2 2.8 1.2 | 25.6 22.5 24.2 14.6 6.6 3.4 1.5 | 28.6 23.8 20.5 14.6 6.9 2.8 1.4 | 25.6 24.8 23.3 15.2 6.7 2.5 0.9 1.0 | 34.4 20.5 18.3 13.0 6.7 3.0 1.7 2.3 | 31.6 21.3 20.1 14.1 7.4 3.0 1.1 | 27.1 21.9 21.3 15.5 7.5 3.3 1.6 1.7 | 18.7 22.2 25.3 19.1 8.8 3.4 1.2 |
| Playing video/computer games None Less than one hour 1 to 2 hours 3 to 5 hours 6 to 10 hours 11 to 15 hours 16 to 20 hours Over 20 hours | 41.3 19.6 15.5 10.9 6.0 2.8 1.4 2.5 | 40.3 20.8 15.3 11.6 6.0 2.7 1.3 2.1 | 40.1 20.6 15.2 11.3 6.9 2.8 1.2 | 43.3 20.5 15.0 9.8 5.3 3.1 1.1 | 41.7 19.9 14.9 11.2 6.6 2.7 1.3 | 44.9 19.9 14.6 10.6 5.8 2.1 0.8 1.3 | 37.4 20.0 16.6 11.6 6.2 3.5 1.8 2.9 | 37.3 19.8 16.1 13.1 7.3 3.0 1.3 2.0 | 37.6 21.6 15.9 12.7 5.6 3.4 1.4 | 44.5 19.7 14.1 11.4 5.7 2.3 1.0 1.3 |
| Online social networks (MySpace, Facebook, etc.) None Less than one hour 1 to 2 hours 3 to 5 hours 6 to 10 hours 11 to 15 hours 16 to 20 hours Over 20 hours | 11.6 21.2 24.7 19.8 10.4 4.8 2.5 5.0 | 8.4 18.6 25.9 23.9 11.2 5.5 2.5 4.0 | 8.1 18.8 28.1 24.7 11.8 4.1 2.0 2.5 | 9.0 17.5 24.5 22.4 11.5 6.3 3.0 5.8 | 9.8 17.4 25.1 24.4 11.4 6.2 2.2 3.5 | 6.2 16.2 27.9 26.6 12.9 5.2 2.2 2.8 | 9.1 16.1 23.8 20.3 12.9 6.5 3.9 7.4 | 8.3 16.8 25.1 25.2 12.9 5.6 2.5 3.4 | 7.8 15.9 25.5 25.2 13.5 6.0 2.6 3.4 | 6.3 15.3 27.9 28.1 13.0 5.1 2.1 |
| The following reasons were "very important" in deciding to go to this particular college: My parents wanted me to come here My relatives wanted me to come here My teacher advised me This college has a very good academic reputation This college has a good reputation for its social | 26.6 13.3 13.2 48.1 | 20.0 7.2 8.7 53.5 | 16.3 5.8 6.2 63.9 | 25.5 11.1 12.3 67.9 | 23.8 7.6 7.9 68.8 | 19.6 7.5 7.4 70.7 | 25.8 12.2 9.6 47.9 | 20.5 7.7 6.6 63.4 | 21.5 8.8 6.6 61.7 | 17.1 5.8 7.5 72.5 |
| activities I was offered financial assistance | 36.0 43.9 | 35.6 36.7 | 35.7 38.5 | 35.5 64.7 | 35.8 73.9 | 46.4 61.4 | 34.8 67.5 | 39.4 68.1 | 40.4 68.2 | 40.8 61.2 |

2009 CIRP Freshman Survey
Weighted National Norms—Public, Catholic, and Other Religious 4-year Colleges by Selectivity

| The following reasons were "very important" in deciding to go to this particular college: The cost of attending this college 53.3 54.3 49.3 41.3 46.1 33.2 37.0 34.9 32.4 28. High school counselor advised me 16.0 12.5 8.4 17.4 11.5 11.5 11.5 12.7 7.1 7.9 9. Private college counselor advised me 5.4 3.0 1.7 7.5 5.7 4.9 7.1 4.6 6.1 5.1 I wanted to live near home 32.6 29.6 19.4 33.0 33.0 19.4 21.2 23.0 22.6 14. Not offered aid by first choice 16.6 16.1 12.4 14.2 13.5 10.0 13.1 9.0 8.5 8. This college's graduates gain admission to top graduate/professional schools 24.8 23.2 30.9 44.4 38.9 39.9 26.1 31.3 32.2 38. This college's graduates gain admission to top graduate/professional schools 24.8 23.2 30.9 44.4 38.9 39.9 26.1 31.3 32.2 38. This college's graduates gain admission to top graduate/professional schools 24.8 23.2 30.9 44.4 38.9 39.9 26.1 31.3 32.2 38. This college's graduates gain admission to top graduate/professional schools 24.8 23.2 30.9 44.4 38.9 39.9 26.1 31.3 32.2 38. This college's graduates gain admission to top graduate/professional schools 24.8 23.2 30.9 44.4 38.9 39.9 26.1 31.3 32.2 38. This college's graduates gain admission to top graduate/professional schools 24.8 23.2 30.9 44.4 38.9 39.9 26.1 31.3 32.2 38. This college's graduates gain admission to top graduate/professional schools 24.8 23.2 30.9 44.4 38.9 39.9 26.1 31.3 32.2 38. The college 32.8 38.4 39.3 44.7 53.2 55.6 66.5 56.5 56.5 56.5 57.0 57.7 54.0 57.7 54.0 57.7 54.0 57.7 54.0 57.7 54.0 57.7 54.0 57.7 54.0 57.7 54.0 57.7 54.0 57.7 54.0 57.7 54.0 57.0 54.0 57.7 54.0 57.0 54.0 57.7 54.0 57.0 54.0 57.0 57.0 54.0 57.0 54.0 57.0 54.0 57.0 54.0 57.0 | | Pub | olic 4-year Colleg | jes | Cat | tholic 4-year Col | leges | Ot | her Religiou | s 4-year College | S |
|--|---|------|--------------------|------|------|-------------------|-------|----------|--------------|------------------|------|
| deciding to go to this particular college: The cost of attending this college 53.3 54.3 49.3 41.3 46.1 33.2 37.0 34.9 32.4 28.8 High school counselor advised me 16.0 12.5 8.4 17.4 11.5 11.5 12.7 7.1 7.9 9.9 Private college counselor advised me 5.4 3.0 1.7 7.5 5.7 4.9 7.1 4.6 6.1 5.1 I wanted to live near home 32.6 29.6 19.4 33.0 33.0 19.4 21.2 23.0 22.6 14.1 Not offered aid by first choice 10.9 9.6 7.2 13.3 12.1 10.0 13.2 8.4 8.0 7.0 Could not afford first choice 16.6 16.1 12.4 14.2 13.5 10.0 13.1 9.0 8.5 8.8 This college's graduates gain admission to top graduates graduates gain admission to top graduates get good jobs 44.6 46.5 56.9 66.0 65.9 64.1 46.0 57.7 54.0 57. I was attracted by the religious affiliation/orientation of the college 6.8 3.1 3.9 14.6 15.0 20.3 23.8 30.1 31.7 25. I wanted to go to a school about the size of this college 32.8 38.4 39.3 44.7 53.2 55.6 46.5 56.5 54.2 57. Rankings in national magazines 8.2 8.2 15.9 16.8 13.8 19.1 7.8 12.4 11.6 21.1 I mormation from a website 17.1 17.3 17.9 23.3 17.3 18.9 21.0 15.3 16.1 20.1 Decision program 7.7 8.9 12.3 13.3 9.8 20.5 10.3 10.6 10.8 17. Public department recruited me 7.9 7.9 8.6 12.8 20.9 12.7 21.2 29.5 21.8 14. A visit to the campus 30.6 38.2 41.6 38.3 45.5 52.7 41.2 50.6 49.6 54. Ability to take online courses 5.9 2.8 2.0 4.7 3.1 2.1 5.7 3.0 2.6 1.1 Vour probable field of study: Art, fine and applied 2.3 3.7 1.9 2.1 2.2 1.1 1.2 2.0 2.8 2.2 1.1 1.2 2.0 2.8 2.2 1.1 1.2 2.0 2.8 2.2 1.1 1.2 2.0 2.8 2.2 1.1 1.2 2.0 2.8 2.2 1.1 1.2 2.0 2.3 1.3 1.1 1.3 1.9 3.1 1.1 1.3 1.9 3.1 1.1 1.3 1.9 3.1 1.1 | | Low | Medium | High | Low | Medium | High | Very Low | Low | Medium | High |
| The cost of attending this college | The following reasons were "very important" in | | | | | | | | | | |
| High school counselor advised me | deciding to go to this particular college: | | | | | | | | | | |
| Private college counselor advised me | | | | | | | | | 34.9 | | 28.3 |
| Not offered aid by first choice 10,9 9.6 7.2 13.3 12.1 10.0 13.2 8.4 8.0 7.2 7 | | | | | | | | | | | 9.0 |
| Not offered aid by first choice Could not afford first choice This college's graduates gain admission to top graduate/professional schools This college's graduates get good jobs His college's graduates get good jobs I was attracted by the religious affiliation/orientation of the college I wanted to go to a school about the size of this college Rankings in national magazines Rankings in national magazines Rankings in national magazines Rankings in patient of the college Rankings in patient of the college Rankings in rational magazines Rankings in ration | Private college counselor advised me | | | | | | | | | | 5.3 |
| Could not afford first choice This college's graduates gain admission to top graduate/professional schools 24.8 23.2 30.9 44.4 38.9 39.9 26.1 31.3 32.2 38. This college's graduates get good jobs I was attracted by the religious affiliation/orientation of the college 10.8 10.8 10.8 10.8 10.8 10.8 10.8 10.8 | | | | | | | | | | | 14.2 |
| This college's graduates gain admission to top graduate/professional schools 24.8 23.2 30.9 44.4 38.9 39.9 26.1 31.3 32.2 38. This college's graduates get good jobs 44.6 46.5 56.9 66.0 65.9 64.1 46.0 57.7 54.0 57. I was attracted by the religious affiliation/orientation of the college 6.8 3.1 3.9 14.6 15.0 20.3 23.8 30.1 31.7 25. I was to a school about the size of this college 8.2 8.2 8.2 15.9 16.8 13.8 19.1 7.8 12.4 11.6 21. Information from a website 17.1 17.3 17.9 23.3 17.3 18.9 21.0 15.3 16.1 20. I was admitted through an Early Action or Early Decision program 7.7 8.9 12.3 13.3 9.8 20.5 10.3 10.6 10.8 17. The athletic department recruited me 7.9 7.9 8.6 12.8 20.9 12.7 21.2 29.5 21.8 14. A visit to the campus 30.6 38.2 41.6 38.3 45.5 52.7 41.2 50.6 49.6 54. Ability to take online courses 5.9 2.8 2.0 4.7 3.1 2.1 5.7 3.0 2.6 1. Art, fine and applied 5 tudy: Art and Humanities 4.1 1.3 2.5 1.6 0.9 1.3 2.6 1.1 1.3 1.9 3. Il story 0.7 1.5 2.2 0.6 1.2 2.2 1.1 1.3 1.3 1.9 3. Il alaquage and literature) 1.7 1.5 1.2 0.9 1.8 1.6 1.2 2.0 2.0 3. 0.7 1. Il alaquage and Literature (except English) 0.3 0.5 0.8 0.1 0.2 0.6 0.2 0.3 0.7 1. Music 24.8 23.2 3.9 44.4 38.9 39.9 44.4 38.9 39.9 46.1 1.3 1.7 2.4 4 4.4 5.5 5.7 4.1 2.2 4.0 5.0 6 1.0 2.0 5.0 4.0 5.7 1.0 5.0 4.0 5.7 1.0 5.0 4.0 5.0 5.0 4.0 5.0 5.0 5.0 5.0 5.0 5.0 5.0 5.0 5.0 5 | | | | | | | | | | | 7.5 |
| Graduate/professional schools 24.8 23.2 30.9 44.4 38.9 39.9 26.1 31.3 32.2 38.8 31.5 31.5 college's graduates get good jobs 44.6 46.5 56.9 66.0 65.9 64.1 46.0 57.7 54.0 57.5 | | 16.6 | 16.1 | 12.4 | 14.2 | 13.5 | 10.0 | 13.1 | 9.0 | 8.5 | 8.0 |
| This college's graduates get good jobs 44.6 46.5 56.9 66.0 65.9 64.1 46.0 57.7 54.0 57.7 1 was attracted by the religious affiliation/orientation of the college 6.8 3.1 3.9 14.6 15.0 20.3 23.8 30.1 31.7 25 25.0 | This college's graduates gain admission to top | | | | | | | | | | |
| I was attracted by the religious affiliation/orientation of the college 1 of the college 2 of the college 3 of the college 4 | graduate/professional schools | | | | | | | | | | 38.4 |
| of the college 6.8 3.1 3.9 14.6 15.0 20.3 23.8 30.1 31.7 25. I wanted to go to a school about the size of this college 32.8 38.4 39.3 44.7 53.2 55.6 46.5 56.5 54.2 57. Rankings in national magazines 8.2 8.2 15.9 16.8 13.8 19.1 7.8 12.4 11.6 21. Information from a website 17.1 17.3 17.9 23.3 17.3 18.9 21.0 15.3 16.1 20. I was admitted through an Early Action or Early Decision program 7.7 8.9 12.3 13.3 9.8 20.5 10.3 10.6 10.8 17. The athletic department recruited me 7.9 7.9 8.6 12.8 20.9 12.7 21.2 29.5 21.8 14. A visit to the campus 30.6 38.2 41.6 38.3 45.5 52.7 41.2 50.6 49.6 54. Ability to take online courses 5.9 2.8 2.0 4.7 3.1 2.1 5.7 3.0 2.6 1. Your probable field of study: Arts and Humanities | This college's graduates get good jobs | 44.6 | 46.5 | 56.9 | 66.0 | 65.9 | 64.1 | 46.0 | 57.7 | 54.0 | 57.1 |
| I wanted to go to a school about the size of this college 32.8 38.4 39.3 44.7 53.2 55.6 46.5 56.5 54.2 57. Sankings in national magazines 8.2 8.2 15.9 16.8 13.8 19.1 7.8 12.4 11.6 21. 11.6 11. | | | | | | | | | | | |
| college 32.8 38.4 39.3 44.7 53.2 55.6 46.5 56.5 54.2 57.8 Rankings in national magazines 8.2 8.2 15.9 16.8 13.8 19.1 7.8 12.4 11.6 21. Information from a website 17.1 17.3 17.9 23.3 17.3 18.9 21.0 15.3 16.1 20.0 I was admitted through an Early Action or Early Decision program 7.7 8.9 12.3 13.3 9.8 20.5 10.3 10.6 10.8 17. The athletic department recruited me 7.9 7.9 8.6 12.8 20.9 12.7 21.2 29.5 21.8 14. A visit to the campus 30.6 38.2 41.6 38.3 45.5 52.7 41.2 50.6 49.6 54. Ability to take online courses 5.9 2.8 2.0 4.7 3.1 2.1 1.2 5.7 3.0 2.6 1. < | | 6.8 | 3.1 | 3.9 | 14.6 | 15.0 | 20.3 | 23.8 | 30.1 | 31.7 | 25.8 |
| Rankings in national magazines | I wanted to go to a school about the size of this | | | | | | | | | | |
| Information from a website 17.1 17.3 17.9 23.3 17.3 18.9 21.0 15.3 16.1 20.0 | college | | | | | | | | | | 57.7 |
| I was admitted through an Early Action or Early Decision program 7.7 8.9 12.3 13.3 9.8 20.5 10.3 10.6 10.8 17. 17. 1.5 1.2 1.9 1.2 1.5 1.2 1.9 1.2 1.2 1.5 1.2 1 | Rankings in national magazines | | | | | | | | | | 21.0 |
| Decision program | | 17.1 | 17.3 | 17.9 | 23.3 | 17.3 | 18.9 | 21.0 | 15.3 | 16.1 | 20.1 |
| The athletic department recruited me A visit to the campus 30.6 38.2 41.6 38.3 45.5 52.7 41.2 50.6 49.6 54. Ability to take online courses 5.9 2.8 2.0 4.7 3.1 2.1 5.7 3.0 2.6 1.9 Your probable field of study: Arts and Humanities Art, fine and applied 5.9 5.9 5.9 5.9 5.9 5.9 5.9 5.9 5.9 5.9 | | | | | | | | | | | |
| A visit to the campus 30.6 38.2 41.6 38.3 45.5 52.7 41.2 50.6 49.6 54. Ability to take online courses 5.9 2.8 2.0 4.7 3.1 2.1 5.7 3.0 2.6 1. Your probable field of study: Arts and Humanities Art, fine and applied 2.3 3.7 1.9 2.1 2.2 1.1 1.2 2.0 2.8 2. English (language and literature) 1.3 2.5 1.6 0.9 1.3 2.6 1.1 1.3 1.9 3. History 0.7 1.5 2.2 0.6 1.2 2.2 1.7 1.4 1.7 2. Journalism 1.7 1.5 1.2 0.9 1.8 1.6 1.2 1.1 1.2 1. Language and Literature (except English) 0.3 0.5 0.8 0.1 0.2 0.6 0.2 0.3 0.7 1. Music 2.6 1.7 1.3 1.2 0.5 0.4 1.3 1.7 2.4 4.4 | | | | | | | | | | | 17.8 |
| Ability to take online courses 5.9 2.8 2.0 4.7 3.1 2.1 5.7 3.0 2.6 1. Your probable field of study: Arts and Humanities Art, fine and applied 2.3 3.7 1.9 2.1 2.2 1.1 1.2 2.0 2.8 2. English (language and literature) 1.3 2.5 1.6 0.9 1.3 2.6 1.1 1.3 1.9 3. History 0.7 1.5 2.2 0.6 1.2 2.2 1.7 1.4 1.7 2. Journalism 1.7 1.5 1.2 0.9 1.8 1.6 1.2 1.1 1.2 1. Language and Literature (except English) 0.3 0.5 0.8 0.1 0.2 0.6 0.2 0.3 0.7 1. Music 2.6 1.7 1.3 1.2 0.5 0.4 1.3 1.7 2.4 4. | | | | | | | | | | | 14.0 |
| Your probable field of study: Arts and Humanities 2.3 3.7 1.9 2.1 2.2 1.1 1.2 2.0 2.8 2.1 English (language and literature) 1.3 2.5 1.6 0.9 1.3 2.6 1.1 1.3 1.9 3. History 0.7 1.5 2.2 0.6 1.2 2.2 1.7 1.4 1.7 2. Journalism 1.7 1.5 1.2 0.9 1.8 1.6 1.2 1.1 1.2 1. Language and Literature (except English) 0.3 0.5 0.8 0.1 0.2 0.6 0.2 0.3 0.7 1. Music 2.6 1.7 1.3 1.2 0.5 0.4 1.3 1.7 2.4 4. | | | | | | | | | | | 54.0 |
| Arts and Humanities Art, fine and applied 2.3 3.7 1.9 2.1 2.2 1.1 1.2 2.0 2.8 2 English (language and literature) 1.3 2.5 1.6 0.9 1.3 2.6 1.1 1.3 1.9 3. History 0.7 1.5 2.2 0.6 1.2 2.2 1.7 1.4 1.7 2. Journalism 1.7 1.5 1.2 0.9 1.8 1.6 1.2 1.1 1.2 1. Language and Literature (except English) 0.3 0.5 0.8 0.1 0.2 0.6 0.2 0.3 0.7 1. Music 2.6 1.7 1.3 1.2 0.5 0.4 1.3 1.7 2.4 4. | Ability to take online courses | 5.9 | 2.8 | 2.0 | 4.7 | 3.1 | 2.1 | 5.7 | 3.0 | 2.6 | 1.5 |
| Art, fine and applied 2.3 3.7 1.9 2.1 2.2 1.1 1.2 2.0 2.8 2. English (language and literature) 1.3 2.5 1.6 0.9 1.3 2.6 1.1 1.3 1.9 3. History 0.7 1.5 2.2 0.6 1.2 2.2 1.7 1.4 1.7 2. Journalism 1.7 1.5 1.2 0.9 1.8 1.6 1.2 1.1 1.2 1. Language and Literature (except English) 0.3 0.5 0.8 0.1 0.2 0.6 0.2 0.3 0.7 1. Music 2.6 1.7 1.3 1.2 0.5 0.4 1.3 1.7 2.4 4. | Your probable field of study: | | | | | | | | | | |
| English (language and literature) 1.3 2.5 1.6 0.9 1.3 2.6 1.1 1.3 1.9 3. History 0.7 1.5 2.2 0.6 1.2 2.2 1.7 1.4 1.7 2. Journalism 1.7 1.5 1.2 0.9 1.8 1.6 1.2 1.1 1.2 1. Language and Literature (except English) 0.3 0.5 0.8 0.1 0.2 0.6 0.2 0.3 0.7 1. Music 2.6 1.7 1.3 1.2 0.5 0.4 1.3 1.7 2.4 4. | Arts and Humanities | | | | | | | | | | |
| English (language and literature) 1.3 2.5 1.6 0.9 1.3 2.6 1.1 1.3 1.9 3. History 0.7 1.5 2.2 0.6 1.2 2.2 1.7 1.4 1.7 2. Journalism 1.7 1.5 1.2 0.9 1.8 1.6 1.2 1.1 1.2 1. Language and Literature (except English) 0.3 0.5 0.8 0.1 0.2 0.6 0.2 0.3 0.7 1. Music 2.6 1.7 1.3 1.2 0.5 0.4 1.3 1.7 2.4 4. | Art, fine and applied | 2.3 | 3.7 | 1.9 | 2.1 | 2.2 | 1.1 | 1.2 | 2.0 | 2.8 | 2.6 |
| History 0.7 1.5 2.2 0.6 1.2 2.2 1.7 1.4 1.7 2. Journalism 1.7 1.5 1.2 0.9 1.8 1.6 1.2 1.1 1.2 1. Language and Literature (except English) 0.3 0.5 0.8 0.1 0.2 0.6 0.2 0.3 0.7 1. Music 2.6 1.7 1.3 1.2 0.5 0.4 1.3 1.7 2.4 4. | English (language and literature) | 1.3 | 2.5 | 1.6 | 0.9 | 1.3 | 2.6 | 1.1 | 1.3 | 1.9 | 3.7 |
| Language and Literature (except English) 0.3 0.5 0.8 0.1 0.2 0.6 0.2 0.3 0.7 1. Music 2.6 1.7 1.3 1.2 0.5 0.4 1.3 1.7 2.4 4. | | | | | | | | | | | 2.4 |
| Language and Literature (except English) 0.3 0.5 0.8 0.1 0.2 0.6 0.2 0.3 0.7 1. Music 2.6 1.7 1.3 1.2 0.5 0.4 1.3 1.7 2.4 4. | Journalism | 1.7 | 1.5 | 1.2 | 0.9 | 1.8 | 1.6 | 1.2 | 1.1 | 1.2 | 1.3 |
| Music 2.6 1.7 1.3 1.2 0.5 0.4 1.3 1.7 2.4 4. | Language and Literature (except English) | | | | | | | | 0.3 | | 1.5 |
| | | 2.6 | 1.7 | 1.3 | 1.2 | 0.5 | 0.4 | 1.3 | 1.7 | 2.4 | 4.7 |
| | Philosophy | | | 0.2 | | 0.1 | 0.5 | | 0.3 | 0.1 | 0.6 |
| | | 0.2 | 0.2 | 0.1 | 0.0 | 0.2 | 0.2 | 0.0 | 0.1 | 0.1 | 0.0 |
| Theater or Drama 1.2 1.9 1.3 0.3 0.4 0.5 1.1 1.2 1.4 2. | Theater or Drama | 1.2 | 1.9 | 1.3 | 0.3 | 0.4 | 0.5 | 1.1 | 1.2 | 1.4 | 2.0 |
| Theology or Religion 0.0 0.0 0.1 0.1 0.3 0.3 0.9 1.5 1.8 1. | Theology or Religion | 0.0 | 0.0 | 0.1 | 0.1 | 0.3 | 0.3 | 0.9 | 1.5 | 1.8 | 1.0 |
| | | 1.4 | 1.9 | 0.8 | 0.6 | 0.6 | 0.6 | 0.7 | 0.8 | 8.0 | 1.9 |
| Biological Science | Riological Science | | | | | | | | | | |
| | | 4.6 | 3.2 | 45 | 9.2 | 6.6 | 7.2 | 4.7 | 48 | 47 | 6.1 |
| Biochemistry or Biophysics 0.8 0.6 0.7 0.9 1.2 1.1 0.4 1.3 1.0 1. | Biochemistry or Biophysics | | | | | | | | | | 1.5 |
| | | | | | | | | | | | 0.1 |
| | | | | | | | | | | | 1.5 |
| | | | | | | | | | | | 0.8 |
| | | | | | | | | | | | 0.2 |
| | | | | | | | | | | | 0.3 |
| | Other Biological Science | | | | | | | | | | 0.4 |

2009 CIRP Freshman Survey
Weighted National Norms—Public, Catholic, and Other Religious 4-year Colleges by Selectivity

| | Pub | olic 4-year Colleg | jes | Cat | tholic 4-year Co | lleges | Ot | her Religiou | s 4-year College | es . |
|---|-----|--------------------|------|------|------------------|--------|----------|--------------|------------------|------|
| | Low | Medium | High | Low | Medium | High | Very Low | Low | Medium | High |
| Your probable field of study (continued): | | | | | | | | | | |
| Business | | | | | | | | | | |
| Accounting | 2.7 | 2.0 | 2.1 | 2.4 | 3.0 | 4.2 | 2.6 | 3.3 | 2.9 | 1.4 |
| Business Administration (general) | 2.9 | 2.7 | 3.2 | 2.3 | 2.1 | 3.5 | 4.4 | 2.5 | 3.6 | 2.9 |
| Finance | 0.7 | 0.8 | 0.9 | 0.4 | 0.8 | 2.9 | 0.5 | 0.6 | 8.0 | 0.9 |
| International Business | 0.7 | 0.8 | 1.2 | 0.9 | 1.0 | 2.2 | 0.6 | 0.7 | 1.3 | 1.5 |
| Marketing | 2.3 | 2.0 | 2.4 | 1.4 | 2.1 | 5.7 | 1.9 | 2.0 | 1.6 | 1.6 |
| Management | 4.1 | 3.4 | 3.1 | 3.9 | 3.4 | 4.0 | 5.4 | 3.5 | 3.6 | 2.2 |
| Secretarial Studies | 0.0 | 0.0 | 0.0 | 0.0 | 0.0 | 0.0 | 0.0 | 0.1 | 0.0 | 0.0 |
| Other Business | 0.6 | 0.6 | 0.5 | 0.4 | 0.6 | 1.0 | 0.6 | 0.6 | 0.7 | 1.3 |
| Education | | | | | | | | | | |
| Business Education | 0.2 | 0.1 | 0.1 | 0.1 | 0.0 | 0.0 | 0.2 | 0.0 | 0.1 | 0.1 |
| Elementary Education | 5.3 | 7.3 | 4.4 | 3.8 | 5.1 | 4.2 | 7.7 | 7.0 | 6.7 | 3.3 |
| Music or Art Education | 0.9 | 1.1 | 8.0 | 0.1 | 0.6 | 0.2 | 0.8 | 1.4 | 1.6 | 1.4 |
| Physical Education or Recreation | 1.3 | 1.9 | 0.7 | 0.3 | 1.1 | 0.3 | 3.1 | 2.5 | 1.2 | 0.6 |
| Secondary Education | 2.8 | 4.0 | 2.5 | 1.8 | 4.3 | 2.8 | 3.0 | 4.6 | 4.1 | 2.4 |
| Special Education | 0.6 | 1.3 | 0.6 | 0.6 | 1.3 | 0.9 | 0.4 | 1.2 | 0.9 | 0.4 |
| Other Education | 0.5 | 8.0 | 0.3 | 0.3 | 0.5 | 0.1 | 0.7 | 0.4 | 0.3 | 0.2 |
| Engineering | | | | | | | | | | |
| Aeronautical or Astronautical Engineering | 0.1 | 0.1 | 2.4 | 0.1 | 0.1 | 0.2 | 0.1 | 0.1 | 0.1 | 0.1 |
| Civil Engineering | 1.2 | 0.3 | 1.9 | 0.1 | 0.3 | 1.3 | 0.3 | 1.0 | 0.3 | 0.7 |
| Chemical Engineering | 0.1 | 0.1 | 0.8 | 0.1 | 0.2 | 0.4 | 0.2 | 0.0 | 0.3 | 0.3 |
| Computer Engineering | 1.5 | 0.6 | 1.1 | 0.2 | 0.3 | 0.6 | 0.9 | 0.5 | 0.4 | 0.4 |
| Electrical or Electronic Engineering | 0.9 | 0.5 | 1.2 | 0.1 | 0.2 | 0.6 | 0.2 | 0.2 | 0.3 | 0.4 |
| Industrial Engineering | 0.2 | 0.1 | 0.1 | 0.0 | 0.0 | 0.0 | 0.1 | 0.0 | 0.1 | 0.0 |
| Mechanical Engineering | 1.7 | 0.9 | 3.3 | 0.1 | 0.3 | 1.5 | 0.4 | 0.7 | 0.5 | 1.1 |
| Other Engineering | 0.8 | 1.2 | 1.9 | 0.2 | 0.4 | 0.5 | 0.2 | 0.3 | 0.4 | 0.7 |
| Physical Science | | | | | | | | | | |
| Astronomy | 0.1 | 0.1 | 0.1 | 0.1 | 0.0 | 0.0 | 0.0 | 0.0 | 0.1 | 0.1 |
| Atmospheric Science (incl. Meteorology) | 0.0 | 0.0 | 0.1 | 0.0 | 0.0 | 0.0 | 0.0 | 0.0 | 0.1 | 0.2 |
| Chemistry | 0.7 | 1.0 | 1.6 | 2.4 | 0.9 | 1.2 | 0.8 | 1.3 | 1.5 | 1.4 |
| Earth Science | 0.1 | 0.2 | 0.2 | 0.0 | 0.0 | 0.0 | 0.1 | 0.0 | 0.1 | 0.3 |
| Marine Science (incl. Oceanography) | 0.0 | 0.2 | 0.5 | 0.0 | 0.1 | 0.1 | 0.1 | 0.1 | 0.0 | 0.2 |
| Mathematics | 0.5 | 0.7 | 0.9 | 0.4 | 0.7 | 0.9 | 0.4 | 0.6 | 0.9 | 1.0 |
| Physics | 0.3 | 0.3 | 0.9 | 0.1 | 0.2 | 0.4 | 0.1 | 0.2 | 0.6 | 1.0 |
| Other Physical Science | 0.3 | 0.2 | 0.2 | 0.4 | 0.3 | 0.1 | 0.4 | 0.3 | 0.4 | 0.2 |
| Professional | | | | | | | | | | |
| Architecture or Urban Planning | 0.3 | 0.6 | 0.2 | 0.1 | 1.2 | 0.0 | 0.3 | 0.2 | 0.1 | 0.1 |
| Family & Consumer Sciences | 0.4 | 0.1 | 0.0 | 0.0 | 0.3 | 0.1 | 0.1 | 0.3 | 0.1 | 0.1 |
| Health Technology (medical, dental, laboratory) | 0.5 | 8.0 | 0.5 | 1.1 | 1.1 | 0.4 | 0.5 | 0.4 | 0.5 | 0.4 |
| Library or Archival Science | 0.2 | 0.1 | 0.1 | 0.2 | 0.2 | 0.1 | 0.2 | 0.1 | 0.2 | 0.1 |
| Medicine, Dentistry, Veterinary Medicine | 2.5 | 2.3 | 3.1 | 4.9 | 5.7 | 4.2 | 4.0 | 4.3 | 3.9 | 5.0 |
| Nursing | 7.3 | 5.0 | 6.6 | 22.1 | 11.2 | 5.0 | 4.1 | 5.9 | 5.2 | 3.1 |
| Pharmacy | 1.2 | 0.8 | 0.9 | 5.6 | 2.1 | 0.5 | 1.0 | 1.9 | 4.2 | 0.5 |
| Therapy (occupational, physical, speech) | 2.2 | 2.8 | 2.2 | 2.0 | 6.3 | 3.1 | 2.9 | 4.1 | 3.2 | 2.4 |
| Other Professional | 0.7 | 1.5 | 0.6 | 0.9 | 2.1 | 8.0 | 0.7 | 1.4 | 0.9 | 0.5 |

2009 CIRP Freshman Survey Weighted National Norms—Public, Catholic, and Other Religious 4-year Colleges by Selectivity

| | Pub | lic 4-year Colleg | ges | Cat | holic 4-year Co | lleges | Ot | her Religiou | s 4-year College | es . |
|--|--------------|-------------------|------|--------------|-----------------|--------------|----------|--------------|------------------|------|
| | Low | Medium | High | Low | Medium | High | Very Low | Low | Medium | High |
| Your probable field of study (continued): | | | | | | | | | | |
| Social Science | | | | | | | | | | |
| Anthropology | 0.2 | 0.3 | 0.4 | 0.0 | 0.0 | 0.2 | 0.1 | 0.2 | 0.2 | 0.8 |
| Economics | 0.1 | 0.1 | 0.5 | 0.0 | 0.1 | 0.7 | 0.0 | 0.1 | 0.2 | 1.0 |
| Ethnic Studies | 0.0 | 0.1 | 0.1 | 0.0 | 0.0 | 0.0 | 0.1 | 0.0 | 0.1 | 0.1 |
| Geography | 0.1 | 0.1 | 0.0 | 0.0 | 0.0 | 0.0 | 0.0 | 0.1 | 0.1 | 0.1 |
| Political Science (gov't., international relations) | 1.7 | 1.5 | 3.8 | 1.9 | 2.1 | 4.1 | 2.8 | 1.9 | 2.0 | 5.0 |
| Psychology | 6.5 | 5.9 | 5.0 | 5.9 | 5.3 | 6.1 | 7.6 | 4.9 | 4.8 | 5.5 |
| Public Policy | 0.0 | 0.1 | 0.1 | 0.0 | 0.0 | 0.1 | 0.0 | 0.1 | 0.1 | 0.1 |
| Social Work | 1.5 | 0.9 | 0.5 | 0.7 | 0.8 | 0.6 | 2.2 | 1.2 | 0.9 | 0.7 |
| Sociology | 1.4 | 0.9 | 0.4 | 0.9 | 0.6 | 0.7 | 0.5 | 0.7 | 0.4 | 0.7 |
| Women's Studies | 0.0 | 0.0 | 0.0 | 0.0 | 0.0 | 0.0 | 0.0 | 0.0 | 0.0 | 0.1 |
| Other Social Science | 0.3 | 0.6 | 0.3 | 0.2 | 0.2 | 0.4 | 0.2 | 0.1 | 0.7 | 0.4 |
| Technical | | | | | | | | | | |
| Building Trades | 0.0 | 0.1 | 0.0 | 0.0 | 0.0 | 0.0 | 0.0 | 0.0 | 0.0 | 0.0 |
| Data Processing or Computer Programming | 0.8 | 0.5 | 0.7 | 0.2 | 0.5 | 0.2 | 1.1 | 0.5 | 0.7 | 0.5 |
| Drafting or Design | 0.4 | 0.2 | 0.1 | 0.2 | 0.3 | 0.0 | 0.2 | 0.6 | 0.3 | 0.1 |
| Electronics | 0.1 | 0.1 | 0.1 | 0.0 | 0.0 | 0.0 | 0.1 | 0.1 | 0.0 | 0.0 |
| Mechanics | 0.0 | 0.1 | 0.0 | 0.0 | 0.0 | 0.0 | 0.1 | 0.3 | 0.1 | 0.0 |
| Other Technical | 0.1 | 0.1 | 0.1 | 0.1 | 0.1 | 0.0 | 0.2 | 0.2 | 0.1 | 0.1 |
| Other Fields | | | | | | | | | | |
| Agriculture | 2.7 | 0.1 | 0.1 | 0.0 | 0.1 | 0.0 | 0.8 | 0.2 | 0.2 | 0.1 |
| Communications | 1.6 | 2.1 | 1.5 | 2.1 | 1.8 | 2.0 | 1.5 | 1.9 | 1.8 | 1.6 |
| Computer Science | 1.2 | 8.0 | 1.3 | 0.4 | 1.3 | 0.6 | 1.2 | 0.9 | 0.9 | 0.6 |
| Forestry | 0.2 | 0.1 | 0.1 | 0.0 | 0.1 | 0.0 | 0.2 | 0.0 | 0.1 | 0.1 |
| Kinesiology | 2.0 | 0.9 | 0.7 | 0.1 | 0.3 | 0.3 | 0.3 | 1.8 | 0.9 | 0.6 |
| Law Enforcement | 2.6 | 3.0 | 1.7 | 2.1 | 1.9 | 1.0 | 5.7 | 2.1 | 2.0 | 0.4 |
| Military Science | 0.0 | 0.0 | 0.7 | 0.1 | 0.1 | 0.2 | 0.1 | 0.1 | 0.1 | 0.0 |
| Other Field | 1.6 | 1.9 | 1.0 | 1.1 | 1.3 | 1.0 | 3.4 | 2.7 | 1.7 | 1.3 |
| Undecided | 6.2 | 9.2 | 7.4 | 4.8 | 5.2 | 7.4 | 4.3 | 5.4 | 5.4 | 7.2 |
| Objectives considered to be "Essential" or | | | | | | | | | | |
| "Very Important": | | | | | | | | | | |
| Becoming accomplished in one of the performing arts | 20.0 | 47.0 | 42.0 | 47.5 | 42.7 | 42.5 | 400 | 443 | 47.6 | 22.0 |
| (acting, dancing, etc.) | 20.9 | 17.2 | 12.8 | 17.3 | 13.7 | 12.6 | 19.8 | 14.3 | 17.6 | 22.8 |
| Becoming an authority in my field | 59.6 | 55.2 | 57.5 | 62.4 | 60.3 | 56.9 | 65.6 | 55.7 | 55.8 | 55.9 |
| Obtaining recognition from my colleagues for | 57.6 | 55.9 | 51.9 | C1 7 | F0 0 | 55.8 | 59.0 | 40.4 | F0.2 | 50.2 |
| contributions to my special field Influencing the political structure | | 55.9 18.6 | 18.7 | 61.7 24.7 | 59.0 19.1 | | 28.7 | 49.4 17.5 | 50.3 19.6 | 20.5 |
| Influencing the political structure Influencing social values | 24.9 45.3 | 41.4 | 39.7 | 48.0 | 44.3 | 21.1 44.9 | 52.9 | 42.2 | 46.3 | 46.3 |
| Raising a family | 74.2 | 75.3 | 76.2 | 75.6 | 81.2 | 80.9 | 78.0 | 79.2 | 78.2 | 73.8 |
| Being very well off financially | 84.6 | 80.5 | 76.2 | 87.6 | 83.9 | 78.8 | 85.3 | 74.2 | 78.2 72.4 | 62.2 |
| Helping others who are in difficulty | 70.5 | 66.6 | 67.4 | 77.4 | 74.0 | 73.7 72.7 | 74.0 | 72.8 | 72.4 | 73.2 |
| Making a theoretical contribution to science | 22.4 | 16.4 | 18.1 | 30.3 | 21.6 | 19.4 | 22.6 | 16.5 | 18.1 | 18.5 |
| Writing original works (poems, novels, short stories, | 22.7 | 10.4 | 10.1 | 30.3 | 21.0 | 13.4 | 22.0 | 10.5 | 10.1 | 10.5 |
| etc.) | 19.4 | 17.2 | 12.2 | 19.8 | 15.1 | 13.9 | 20.6 | 13.4 | 15.8 | 20.3 |
| Creating artistic work (painting, sculpture, | | | | . 5.0 | | | -5.0 | .5 | . 5.0 | _0.5 |
| decorating, etc.) | 19.4 | 17.4 | 12.0 | 16.8 | 14.5 | 12.3 | 17.3 | 13.9 | 15.5 | 18.3 |
| Becoming successful in a business of my own | 52.2 | 40.1 | 34.7 | 51.1 | 41.6 | 41.9 | 56.3 | 38.4 | 37.9 | 34.0 |
| Becoming involved in programs to clean up the | | - | - | - | - | - | | | | |
| environment | 29.6 | 23.9 | 21.3 | 32.4 | 26.4 | 25.2 | 32.8 | 22.5 | 22.6 | 27.1 |

2009 CIRP Freshman Survey
Weighted National Norms—Public, Catholic, and Other Religious 4-year Colleges by Selectivity


| | Pub | olic 4-year Colleg | jes | Cat | tholic 4-year Col | leges | Ot | her Religiou | s 4-year College | es . |
|---|------|--------------------|------|------|-------------------|-------|----------|--------------|------------------|------|
| | Low | Medium | High | Low | Medium | High | Very Low | Low | Medium | High |
| Objectives considered to be "Essential" or | | | | | | | | | | |
| "Very Important": | | | | | | | | | | |
| Developing a meaningful philosophy of life | 46.2 | 44.5 | 44.9 | 48.8 | 44.3 | 47.5 | 49.0 | 43.3 | 43.8 | 54.0 |
| Participating in a community action program | 32.3 | 25.7 | 23.4 | 37.9 | 29.3 | 34.5 | 39.5 | 28.2 | 28.9 | 34.1 |
| Helping to promote racial understanding | 38.0 | 31.0 | 26.3 | 43.8 | 33.7 | 32.7 | 45.5 | 29.0 | 30.3 | 35.2 |
| Keeping up to date with political affairs | 31.7 | 28.8 | 34.6 | 32.6 | 31.7 | 38.2 | 34.4 | 27.1 | 29.6 | 38.7 |
| Becoming a community leader | 36.8 | 30.7 | 34.3 | 38.6 | 33.4 | 39.6 | 43.7 | 33.1 | 35.5 | 38.2 |
| Improving my understanding of other | | | | | | | | | | |
| countries/cultures | 44.4 | 42.4 | 46.3 | 49.7 | 43.9 | 50.8 | 48.5 | 41.0 | 44.6 | 58.9 |
| Adopting "green" practices to protect the | | | | | | | | | | |
| environment | 39.6 | 39.4 | 35.3 | 42.4 | 39.8 | 41.3 | 37.9 | 30.2 | 31.6 | 43.3 |
| Student estimates "Very Good Chance" that | | | | | | | | | | |
| they will: | | | | | | | | | | |
| Change major field | 12.4 | 14.2 | 13.1 | 7.7 | 8.7 | 14.0 | 7.9 | 8.9 | 9.2 | 14.5 |
| Change career choice | 10.3 | 12.2 | 11.9 | 5.8 | 7.3 | 14.7 | 7.0 | 8.3 | 9.3 | 16.4 |
| Participate in student government | 8.5 | 6.0 | 5.8 | 8.9 | 5.7 | 7.7 | 9.7 | 5.6 | 6.6 | 7.3 |
| Get a job to help pay for college expenses | 48.0 | 56.6 | 43.6 | 49.5 | 55.3 | 48.4 | 47.0 | 49.3 | 47.7 | 50.7 |
| Work full-time while attending college | 12.0 | 10.3 | 7.9 | 10.0 | 7.8 | 4.5 | 9.4 | 5.3 | 4.8 | 3.9 |
| Join a social fraternity or sorority | 17.4 | 8.5 | 8.7 | 14.6 | 4.1 | 4.9 | 19.1 | 5.1 | 9.7 | 8.7 |
| Play club, intramural, or recreational sports | 21.5 | 28.1 | 36.3 | 24.0 | 30.0 | 39.8 | 26.4 | 34.0 | 33.1 | 33.3 |
| Play intercollegiate athletics (eg NCAA or | 21.5 | 20.1 | 30.5 | 24.0 | 30.0 | 33.0 | 20.4 | 34.0 | 33.1 | 33.3 |
| NAIA-sponsored) | 12.9 | 14.1 | 14.5 | 18.5 | 26.8 | 18.3 | 29.2 | 35.5 | 27.9 | 21.1 |
| Make at least a "B" average | 59.5 | 64.0 | 63.0 | 66.1 | 70.2 | 69.6 | 60.8 | 64.6 | 65.5 | 70.7 |
| | 39.3 | 04.0 | 03.0 | 00.1 | 70.2 | 09.0 | 00.0 | 04.0 | 03.3 | 70.7 |
| Need extra time to complete your degree | 10.1 | 7.4 | г 4 | 7.5 | 7.0 | 5.0 | 10.4 | 7.4 | 6.8 | 4.0 |
| requirements | 10.1 | 7.4 | 5.4 | 7.5 | 7.9 | | | 7.4 | | 4.8 |
| Participate in student protests or demonstrations | 6.5 | 5.5 | 3.8 | 7.2 | 5.7 | 5.4 | 7.2 | 3.6 | 4.2 | 7.0 |
| Transfer to another college before graduating | 12.3 | 9.4 | 8.2 | 7.2 | 6.3 | 4.2 | 15.0 | 6.4 | 7.8 | 3.8 |
| Be satisfied with your college | 43.7 | 49.1 | 54.9 | 52.0 | 55.6 | 61.8 | 42.1 | 57.9 | 57.8 | 65.5 |
| Participate in volunteer or community service work | 22.9 | 22.6 | 26.2 | 32.6 | 29.5 | 40.3 | 31.6 | 31.7 | 34.0 | 42.5 |
| Seek personal counseling | 11.2 | 8.8 | 6.3 | 10.8 | 7.8 | 8.0 | 10.2 | 6.4 | 7.0 | 8.4 |
| Communicate regularly with your professors | 31.4 | 32.4 | 34.8 | 40.4 | 38.8 | 41.2 | 36.7 | 35.7 | 37.5 | 47.3 |
| Socialize with someone of another racial/ethnic group | 54.8 | 60.3 | 64.8 | 63.9 | 60.7 | 62.7 | 62.4 | 62.2 | 61.5 | 69.8 |
| Participate in student clubs/groups | 34.5 | 36.9 | 44.0 | 43.3 | 42.3 | 51.5 | 41.8 | 36.0 | 41.3 | 52.3 |
| Participate in a study abroad program | 18.9 | 22.8 | 25.9 | 24.2 | 23.4 | 39.2 | 23.6 | 21.2 | 24.4 | 47.4 |
| Have a roommate of different race/ethnicity | 26.0 | 23.9 | 27.7 | 30.4 | 22.2 | 22.4 | 34.6 | 26.2 | 23.7 | 29.7 |
| Discuss course content with students outside of class | 33.9 | 36.1 | 45.0 | 42.6 | 42.6 | 45.9 | 37.0 | 40.5 | 41.7 | 55.8 |
| Work on a professor's research project | 36.1 | 30.7 | 28.6 | 44.2 | 30.6 | 27.4 | 42.5 | 32.8 | 29.3 | 27.0 |
| Do you give the Higher Education Research | | | | | | | | | | |
| Institute (HERI) permission to include your ID | | | | | | | | | | |
| number should your college request the data for | | | | | | | | | | |
| additional research analyses? | | | | | | | | | | |
| Yes | 76.0 | 67.6 | 75.3 | 64.5 | 66.7 | 64.7 | 68.5 | 69.2 | 69.9 | 66.4 |
| No | 24.0 | 32.4 | 24.7 | 35.5 | 33.3 | 35.3 | 31.5 | 30.8 | 30.1 | 33.6 |
| | | <u></u> | | | | | 1 2 | | | 55.5 |

2009 CIRP Freshman Survey
Weighted National Norms—Public, Catholic, and Other Religious 4-year Colleges by Selectivity

| | Pub | lic 4-year Colleg | jes | Cat | tholic 4-year Col | leges | 01 | her Religiou | s 4-year College | s |
|---|------|-------------------|------|------|-------------------|-------|----------|--------------|------------------|------|
| | Low | Medium | High | Low | Medium | High | Very Low | Low | Medium | High |
| CIRP Construct: Habits of Mind | | | | | | | | | | |
| High Construct Score Group | 22.5 | 22.9 | 26.6 | 26.6 | 25.0 | 27.6 | 24.2 | 19.1 | 23.8 | 31.8 |
| Average Construct Score Group | 34.9 | 38.6 | 40.9 | 35.3 | 38.3 | 39.7 | 36.6 | 38.0 | 38.3 | 40.1 |
| Low Construct Score Group | 42.6 | 38.5 | 32.6 | 38.1 | 36.7 | 32.7 | 39.2 | 42.9 | 38.0 | 28.1 |
| Mean Score | 48.7 | 49.1 | 50.2 | 49.7 | 49.5 | 50.4 | 49.0 | 48.3 | 49.2 | 51.3 |
| CIRP Construct: Academic Self-Concept | | | | | | | | | | |
| High Construct Score Group | 16.5 | 13.7 | 22.8 | 18.5 | 19.0 | 19.6 | 18.0 | 17.5 | 20.8 | 27.4 |
| Average Construct Score Group | 33.7 | 36.2 | 43.3 | 33.3 | 40.1 | 44.7 | 30.0 | 38.2 | 39.1 | 43.3 |
| Low Construct Score Group | 49.8 | 50.1 | 33.8 | 48.2 | 40.9 | 35.7 | 51.9 | 44.3 | 40.1 | 29.2 |
| Mean Score | 46.6 | 46.2 | 49.1 | 47.0 | 47.8 | 48.5 | 46.7 | 47.3 | 48.0 | 50.1 |
| CIRP Construct: Social Self-Concept | | | | | | | | | | |
| High Construct Score Group | 28.9 | 25.3 | 28.9 | 29.5 | 26.7 | 29.4 | 35.9 | 27.6 | 29.0 | 29.0 |
| Average Construct Score Group | 35.3 | 37.9 | 39.0 | 32.9 | 38.7 | 40.1 | 32.5 | 38.5 | 36.4 | 39.2 |
| Low Construct Score Group | 35.8 | 36.8 | 32.1 | 37.6 | 34.6 | 30.4 | 31.6 | 33.9 | 34.7 | 31.8 |
| Mean Score | 49.1 | 48.4 | 49.4 | 49.0 | 48.9 | 49.8 | 50.4 | 49.0 | 49.2 | 49.5 |
| CIRP Construct: Pluralistic Orientation | | | | | | | | | | |
| High Construct Score Group | 25.6 | 24.3 | 25.9 | 25.6 | 24.0 | 25.3 | 25.3 | 20.9 | 22.4 | 27.8 |
| Average Construct Score Group | 33.2 | 36.5 | 37.4 | 34.4 | 36.0 | 37.6 | 32.1 | 33.9 | 34.4 | 38.3 |
| Low Construct Score Group | 41.3 | 39.2 | 36.7 | 40.0 | 40.0 | 37.0 | 42.7 | 45.2 | 43.2 | 33.9 |
| Mean Score | 48.9 | 49.2 | 49.6 | 49.2 | 49.1 | 49.6 | 48.8 | 47.9 | 48.4 | 50.2 |
| CIRP Construct: Social Agency | | | | | | | | | | |
| High Construct Score Group | 30.9 | 23.9 | 22.2 | 35.7 | 27.8 | 30.9 | 40.5 | 25.1 | 26.4 | 31.5 |
| Average Construct Score Group | 38.9 | 40.5 | 41.4 | 40.6 | 40.0 | 42.0 | 36.2 | 40.5 | 42.3 | 41.5 |
| Low Construct Score Group | 30.2 | 35.6 | 36.4 | 23.7 | 32.2 | 27.1 | 23.3 | 34.4 | 31.4 | 27.0 |
| Mean Score | 48.8 | 47.3 | 47.0 | 50.2 | 48.2 | 49.2 | 50.8 | 47.6 | 48.1 | 49.3 |
| CIRP Construct: College Reputation Orientation | | | | | | | | | | |
| High Construct Score Group | 22.0 | 21.4 | 29.1 | 41.4 | 37.0 | 38.1 | 23.1 | 29.3 | 29.7 | 34.8 |
| Average Construct Score Group | 24.7 | 26.9 | 29.1 | 26.7 | 30.3 | 27.4 | 24.4 | 30.0 | 26.1 | 25.2 |
| Low Construct Score Group | 53.3 | 51.8 | 41.8 | 32.0 | 32.8 | 34.5 | 52.5 | 40.7 | 44.1 | 40.0 |
| Mean Score | 46.4 | 46.8 | 48.5 | 50.2 | 50.1 | 50.1 | 46.5 | 48.5 | 48.2 | 49.3 |
| CIRP Construct: Likelihood of College Involvement | | | | | | | | | | |
| High Construct Score Group | 18.6 | 19.7 | 23.8 | 27.3 | 24.0 | 34.8 | 26.1 | 21.3 | 25.1 | 40.1 |
| Average Construct Score Group | 35.7 | 37.6 | 39.3 | 37.2 | 36.8 | 37.9 | 35.3 | 37.2 | 38.1 | 37.0 |
| Low Construct Score Group | 45.7 | 42.7 | 37.0 | 35.5 | 39.2 | 27.3 | 38.6 | 41.4 | 36.8 | 22.9 |
| Mean Score | 43.7 | 44.2 | 45.2 | 45.5 | 44.9 | 47.2 | 45.2 | 44.5 | 45.2 | 48.1 |

Note: CIRP Constructs are scored on a normal curve, a "Low" score represents students who are one-half standard deviation or more below the mean, a "High" score represents students who are one-half standard deviation or more above the mean, and an "Average" score represents students whose scores are within one-half standard deviation of the mean.

APPENDIX A Research Methodology



RESEARCH METHODOLOGY

The data reported here have been weighted to provide a normative picture of the American college first-year student population for persons engaged in policy analysis, human resource planning, campus administration, educational research, and guidance and counseling, as well as for the general community of students and parents. This Appendix provides a brief overview of the CIRP methodology and describes the procedures used to weight the annual freshman survey results to produce the national normative estimates.

Historical Overview

From 1966 to 1970, approximately 15 percent of the nation's institutions of higher education were selected by sampling procedures and invited to participate in the program. As the academic community became aware of the value of program participation, additional institutions asked to participate. Beginning in 1971, all institutions that have entering freshman classes and that respond to the U.S. Department of Education's Higher Education General Information Survey were invited to participate. A minimal charge plus a unit rate based on the number of forms processed helps to defray the direct costs of the survey.

The National Population for 2009

For the purposes of the 2009 CIRP Freshman Survey, the population has been defined as all institutions of higher education admitting first-time first-year students and granting a baccalaureate-level degree or higher listed in the U.S. Department of Education's Integrated Postsecondary Education Data System (IPEDS). An institution is considered eligible if it was operating at the time of the IPEDS survey and had a first-time, full-time first-year class of at least 25 students. In addition, a small number of institutions or their branches are included even though their separate enrollments were not available from the IPEDS files. In 2009, the national population included 1,555 institutions. It should be noted that the population reflects institutions of "higher education," rather than "postsecondary education." Most proprietary, special vocational or semiprofessional institutions are not currently included in the population.

Institutional Stratification Design

The institutions identified as part of the national population are divided into 26 stratification groups based on type (four-year college, university), control (public, private nonsectarian, Roman Catholic, other religious), institutional race (predominantly non-black, predominantly black), and the "selectivity level" of the institution. Selectivity, defined as the median SAT Verbal and Math scores of the entering class (or ACT composite score), was made an integral part of the stratification design in 1968. The selectivity figures were revised and updated in 1975, 2001, and 2008. Table A1 shows the distribution of institutions across the 26 stratification cells. The dividing lines between low, medium and high selectivity levels are different for different types of institutions and should not be used as a measure of institutional or program quality.

A comprehensive restratification of the national population was undertaken in 2008, reviewing not only institutions' selectivity scores, but also their type, control, and religious affiliation (if any). All decisions on stratification cell assignment were based on data reported to IPEDS by the institutions themselves. Appendix C lists the current stratification cell assignment of institutions that participated in the 2009 CIRP Freshman Survey.

Having defined the population in terms of the stratification cell scheme, the IPEDS file is used to compute the male and female first-time, full-time (FTFT) population in each cell. These population counts form the target counts of the weighting procedure.

Identifying the Norms Sample

Generally speaking, an institution is included in the national norms if it provided a representative sample of its FTFT population. The minimum percentage required of a sample is based on the type of institution from which it was collected. For four-year colleges the minimum is 75 percent, while for universities, the minimum is 65 percent. Institutions whose sample proportions were less than but close to these cutoffs are included if the method used to administer the survey showed no systematic biases in first-year class coverage.

Information about the FTFT population and the method of survey administration is obtained from participating institutions at the time they return their completed surveys. In the event an institution did not return FTFT information, counts from the most recent IPEDS survey are used. This procedure, although not optimal, is adequate unless the institution experienced a substantial change in its FTFT population since the last IPEDS survey.

The 2009 Data

Although 278,012 respondents at 418 colleges and universities returned their forms in time for their data to be included in the 2008 norms, the normative data presented here are based on responses from 219,864 FTFT first-year students entering 297 baccalaureate institutions.

The normative data presented here were collected by administering the 2009 CIRP Freshman Survey during registration, first-year orientation, or the first few weeks of classes (i.e., before the students have had any substantial experience with college life). The survey is designed to elicit a wide range of biographic and

Table A1. 2009 CIRP Freshman Survey National Norms Sample and Population

| | | Selectivity | | Selectivity Institutions First-time, Full-time Freshmen | | Institutions First-time, Full-time Freshme | | | time, Full-time Freshmen | | | Neights |
|------------------|--------|-------------|-----------|---|--------|--|------------|-----------|--------------------------|-------|-------|----------------|
| Institution | Strat | | Average | | | Norms | Unweighted | | Weighted | | | |
| Туре | Cell | Level | Score | Population | Survey | Sample | Number | Number | Men | Women | Men | Women |
| Public | 1 | low | 800–1069 | 43 | 8 | 5 | 10,237 | 104,790 | 46.0% | 54.0% | 8.75 | 8.81 |
| Universities | 2 | medium | 1070–1149 | 41 | 10 | 5 | 15,037 | 146,910 | 48.8% | 51.2% | 8.20 | 8.17 |
| Offiversities | 3 | high | 1150–1600 | 43 | 14 | 11 | 36,942 | 190,485 | 48.1% | 51.9% | 4.15 | 4.19 |
| Private | 4 | medium | 800–1189 | 22 | 12 | 8 | 10,311 | 27,852 | 45.2% | 54.8% | 2.15 | 2.38 |
| Universities | 5 | high | 1190-1319 | 22 | 10 | 8 | 10,856 | 42,071 | 46.1% | 53.9% | 3.36 | 3.15 |
| Universities | 6 | very high | 1320–1600 | 27 | 14 | 11 | 15,581 | 45,347 | 49.6% | 50.4% | 2.23 | 2.30 |
| Public | 7,10 | low | 800–969 | 127 | 12 | 7 | 8,786 | 111,851 | 43.6% | 56.4% | 11.12 | 10.65 |
| 4-year | 8 | medium | 970-1129 | 118 | 23 | 12 | 10,728 | 159,419 | 45.0% | 55.0% | 14.13 | 11.37 |
| Colleges | 9 | high | 1130–1600 | 126 | 26 | 20 | 21,085 | 189,848 | 46.9% | 53.1% | 6.72 | 8.15 |
| Private | 11,15 | low | 800–989 | 137 | 17 | 10 | 1,766 | 39,861 | 50.3% | 49.7% | 20.67 | 15.67 |
| Nonsectarian | 12 | medium | 990-1069 | 68 | 18 | 12 | 4,956 | 33,054 | 43.5% | 56.5% | 5.71 | 5.49 |
| 4-year | 13 | high | 1070-1199 | 77 | 28 | 24 | 8,982 | 36,316 | 44.2% | 55.8% | 3.52 | 3.66 |
| Colleges | 14 | very high | 1200–1600 | 75 | 46 | 33 | 13,401 | 35,605 | 43.7% | 56.3% | 2.27 | 2.38 |
| Catholic | 16,19 | low | 800–979 | 52 | 14 | 10 | 2,689 | 13,774 | 31.4% | 68.6% | 4.36 | 4.44 |
| 4-year | 17 | medium | 980-1039 | 49 | 15 | 11 | 3,601 | 16,831 | 39.1% | 60.9% | 4.55 | 3.98 |
| Colleges | 18 | high | 1040-1600 | 55 | 26 | 22 | 13,112 | 36,157 | 42.3% | 57.7% | 2.52 | 2.34 |
| Other | 20, 24 | very low | 800–979 | 102 | 10 | 5 | 1,440 | 24,414 | 47.1% | 52.9% | 12.67 | 16.14 |
| Religious | 21 | low | 980-1029 | 91 | 22 | 17 | 5,017 | 24,944 | 46.8% | 53.2% | 4.33 | 4.20 |
| 4-year | 22 | medium | 1030-1089 | 97 | 26 | 19 | 5,357 | 34,507 | 43.3% | 56.7% | 5.32 | 5.23 |
| Colleges | 23 | high | 1090–1600 | 104 | 39 | 32 | 14,490 | 53,404 | 43.4% | 56.6% | 3.11 | 3.16 |
| Predominantly | 34 | public | _ | 37 | 8 | 5 | 2,340 | 29,241 | 43.0% | 57.0% | 7.10 | 7.21 |
| Black Colleges | 35 | private | _ | 42 | 11 | 10 | 3,150 | 19,787 | 40.8% | 59.2% | 5.15 | 4.88 |
| All Institutions | | | | 1,555 | 409 | 297 | 219,864 | 1,416,468 | 45.9% | 54.1% | | |

Note:

⁻ The broad categories of Institution Type are defined by data submitted to Integrated Postsecondary Educational Data System (IPEDS).

⁻ Selectivity is based on median SAT Verbal + Math scores and/or ACT composite scores of the entering class as reported to IPEDS. Institutions with unknown selectivity are grouped with the low-selectivity institutions when computing national norms. The stratification design presented here is used to group schools to develop population weights and should not be used as a measure of institutional or program quality.

⁻ Cell Weights is the ratio between the number of first-time, full-time first-year students enrolled in all colleges and the number of first-time, full-time first-year students enrolled in the norms sample colleges.

⁻ Two-year colleges are not included in the norms sample. Therefore, the 9 two-year colleges participating in the 2009 CIRP Freshman Survey are not included in this table.

demographic data, as well as data on the high school background, career plans, educational aspirations, financial arrangements, high school activities, and current attitudes. In addition to standard biographic and demographic items that have been administered annually to each entering class, the survey also contains other research-oriented items that may have been modified from previous years. The inclusion of modified items permits a more thorough coverage of student characteristics but also represents a compromise between two mutually exclusive objectives: (1) comparability of information from year to year which is required for assessing trends; and (2) flexibility in item content to meet changing information and research needs.

The survey, reproduced as Appendix B, has been developed in collaboration with students, professional associations, participating institutions, government agencies, educational researchers, administrators, policy makers, and members of the CIRP Advisory Committee. The survey content is reviewed annually by the research directors at the Higher Education Research Institute (HERI) at UCLA with the assistance of the CIRP Advisory Committee as well as others interested in the annual freshman survey program.

First-time, full-time students enrolled at institutions meeting minimal quality requirements for inclusion in the norms were differentially weighted to represent the national FTFT population. Part-time students and those who are not first-time college students (i.e., transfers and former enrollees) were excluded from the normative sample.

Weighting the Sample

Those institutions identified as being part of the norms sample are weighted by a two-step procedure. The first weight is designed to adjust for response bias within institutions. Counts of the male and female FTFT population for each institution are divided by that institution's male and female FTFT respondent count. The resulting weights, when applied to each respondent, bring the male and female respondent counts up to the corresponding counts for the population at that institution.

The second weight is designed to compensate for nonparticipating institutions within each stratification cell. The weighted male and female counts for all participating institutions in each stratification cell are first summed, and then are divided into the national male and female FTFT counts for all institutions in that stratification cell, producing a second set of cell weights (see Table A1).

The final weight is simply the product of the first and second weights. Weighting each response in the norms sample using the final weight brings the male and female counts up to the national number of first-time full-time freshmen in each stratification cell (see Table A1).

The weighted data are combined separately to form various comparison groups. Comparison groups are hierarchically organized, allowing participating institutions to compare their results by type (four-year college, university), control (public, private nonsectarian, Roman Catholic, other religious), and selectivity level.

CIRP Constructs

CIRP Constructs represent sets of related survey items that measure an underlying trait or aspect of a student's life. Item Response Theory (IRT), a modern psychometric method that has several advantages over methods used in more traditional factor analysis, is used to create a construct score for each respondent. Computing an individual's construct score in IRT involves deriving a maximum likelihood score estimate based on the pattern of the person's responses to the entire set of survey items for that construct (or to a sub-set of the items that were answered). Items that tap into the trait more effectively are given greater weight in the estimation process (see Table A2). A respondent's construct score is

thus not a simple arithmetic mean or weighted sum, but rather the estimated score that is most likely, given how the student answered the set of items. CIRP Constructs are scored on a Z-score metric and rescaled for a mean of approximately fifty and standard deviation of ten. The low, average, and high construct score group percentages and the mean for the construct are reported here. Low scores represent students who are onehalf standard deviation below the mean. Average scores represent students whose scores are within one-half standard deviation of the mean. High scores represent students who are one-half standard deviation or more above the mean. Please visit HERI's website for more detailed information about CIRP Constructs.

Table A2. List of CIRP Freshman Survey Constructs

(including survey items and estimation 'weights')

Habits of Mind—a unified measure of the behaviors and traits associated with academic success.

These learning behaviors are seen as the foundation for lifelong learning.

How often in the past year did you:

- Seek solutions to problems and explain them to others (2.29)
- Support your opinions with a logical argument (1.97)
- Seek alternative solutions to a problem (1.89)
- Evaluate the quality or reliability of information you received (1.70)
- Seek feedback on your academic work (1.38)
- Ask guestions in class (1.32)

• Take a risk because you felt you had more to gain (1.30)

- Explore topics on your own, even though it was not required for a class (1.28)
- Accept mistakes as part of the learning process (1.08)
- Revise your papers to improve your writing (1.07)
- Look up scientific research articles and resources (0.96)

Academic Self-Concept—is a unified measure of students' beliefs about their abilities and confidence in academic environments.

Rate yourself on each of the following traits as compared with the average person your age:

- Academic ability (3.01)
- Self-confidence—intellectual (1.51)

- Drive to achieve (1.18)
- Mathematical ability (1.14)

Social Self-Concept—is a unified measure of students' beliefs about their abilities and confidence in social situations.

Rate yourself on each of the following traits as compared with the average person your age:

- Leadership ability (2.36)
- Public speaking ability (1.84)

- Popularity (1.77)
- Self-confidence—social (1.69)

Pluralistic Orientation—measures skills and dispositions appropriate for living and working in a diverse society.

Rate yourself on each of the following traits as compared with the average person your age:

- Ability to work cooperatively with diverse people (2.60)
- Tolerance of others with different beliefs (2.52)
- Openness to having my views challenged (2.29)

- Ability to discuss and negotiate controversial issues (2.11)
- Ability to see the world from someone else's perspective (1.99)

Social Agency—measures the extent to which students' value political and social involvement as a personal goal.

Indicate the importance to you personally of each of the following:

- Participating in a community action program (2.64)
- Helping to promote racial understanding (2.15)
- Becoming a community leader (2.06)

- Influencing social values (1.62)
- Keeping up to date with political affairs (1.42)
- Helping others who are in difficulty (1.36)

College Reputation Orientation—measures the degree to which students value academic reputation and future career potential as a reason for choosing this college.

How important was each reason in your decision to come here?

- This college's graduates get good jobs (4.88)
- This college's graduates gain admission to top graduate/professional schools (2.67)
- This college has a very good academic reputation (1.56)

Likelihood of College Involvement—is a unified measure of students' expectations about their involvement in college life generally.


What is your best guess as to the chances that you will:

- Socialize with someone of another racial/ethnic group (2.56)
- Participate in a study abroad program (1.66)
- Participate in a volunteer or community service work (1.65)

- Participate in student government (1.52)
- Participate in student clubs/groups (1.21)

APPENDIX B

The 2009 CIRP Freshman Survey Instrument



2009 CIRP FRESHMAN SURVEY



PLEASE PRINT IN ALL CAPS YOUR NAME AND PERMANENT/HOME ADDRESS (one letter or number per box). When were you born? LAST NAME: Day Month Year ADDRESS: (01-12)(01-31)PHONE: CITY: STATE: ZIP: STUDENT ID# (as instructed): EMAIL (print letters carefully): 9. From what kind of high school did you 18. Are your parents: (Mark one) MARKING DIRECTIONS graduate? (Mark one) Both alive and living with each other?... Use a #2 pencil or black or blue pen. # Public school (not charter or magnet) Both alive, divorced or living apart?..... • Erase cleanly any answer you wish Public charter school to change or "X" out mark if in pen. One or both deceased?..... $\overline{\triangleleft}$ Public magnet school CORRECT MARK INCORRECT MARKS 19. Have you had, or do you feel you will need, Private religious/parochial school any special tutoring or remedial work in any $\bigcirc \bigcirc \bigcirc \bigcirc$ Private independent college-prep school Ш of the following subjects? Will Need В (Mark all that apply) Home school Group Code 10. Prior to this term, have you ever taken courses for credit at this institution? English..... 1. Your sex: Male Female Yes O No Reading 2. How old will you be on December 31 Mathematics of this year? (Mark one) 11. Since leaving high school, have you ever Social Studies..... 16 or younger. 21-24 taken courses, whether for credit or not Science..... 17..... 25-29 for credit, at any other institution Foreign Language (university, 4- or 2-year college, technical, 18..... 30-39 vocational, or business school)? Writing 40-54 19..... ○ Yes 55 or older. 20..... 20. How many Advanced Placement courses or exams did you take in high school? 12. Where do you plan to live during the fall 3. Is English your native language? (Mark one in each row) term? (Mark one) ○ Yes With my family or other relatives 4. In what year did you graduate from Other private home, apartment, or room. high school? (Mark one) 4 College residence hall..... 2009..... Oid not graduate but Fraternity or sorority house AP Courses 0000 passed G.E.D. test. 2008..... Other campus student housing AP Exams...... 0000 2007..... Never completed Other..... high school..... 2006 or earlier 21. What is the highest academic degree that you intend to obtain? 13. To how many colleges other than this one 5. Are you enrolled (or enrolling) as a: did you apply for admission this year? (Mark one in each column) (Mark one) Full-time student?..... 7-10 🔾 None 1 (4 Part-time student?..... 2 (5 ○ 11 or more ○ 6. How many miles is this college from 3 🔾 6 your permanent home? (Mark one) Associate (A.A. or equivalent) 101-500 5 or less 11-50 14. Were you accepted by your first choice college? 6-10 🔾 51-100 🔾 Over 500 Yes Bachelor's degree (B.A., B.S., etc.)..

... Master's degree (M.A., M.S., etc.).... 7. What was your average grade in high 15. Is this college your: (Mark one) school? (Mark one) First choice?..... Less than third A or A+ C Second choice?..... choice?..... A- \bigcirc B- ($D \bigcirc$ J.D. (Law)..... Third choice?..... C+ 🔾 B+ 🔾 B.D. or M.DIV. (Divinity) 16. Citizenship status: 8. What were your scores on the SAT I U.S. citizen and/or ACT? 22. How would you describe the racial composition Permanent resident (green card) SAT VERBAL..... of the high school you last Neither attended and the neighborhood where you grew up? SAT MATH..... 17. Are you a veteran? (Mark one) (Mark one in each row) Yes Nο SAT WRITING High school I last attended.... Neighborhood where I grew up. ACT Composite

| 23. How much of your first year's educational expenses (room, board, tuition, and fees) do you expect to cover from each of the sources listed below? (Mark one answer for each possible source) Family resources (parents, | 27. For the activities below, indicate which ones you did during the past year. If you engaged in an activity frequently, mark ©. If you engaged in an activity one or more times, but not frequently, mark © (Occasionally). Mark ® (Not at all) if you have not performed the activity during the past year. | 29. Rate yourself on each of the following traits as compared with the average person your age. We want the most accurate estimate of how you see yourself. (Mark one for each item) Ability to see the world |
|---|--|---|
| Family resources (parents, relatives, spouse, etc.) O O O O | if you have not performed the activity during the past year. (Mark one for each item) Attended a religious service | Ability to see the world from someone else's perspective |
| My own resources (savings from work, work-study, other income) | Was bored in class F | Tolerance of others with different beliefs . OOOO |
| Aid which need <u>not</u> be repaid (grants, scholarships, military funding, etc.) | Tutored another student F | Openness to having my own views challenged |
| Aid which must be repaid (loans, etc.) | Drank beer | Ability to discuss and negotiate controversial issues |
| 24. What is your <u>best estimate</u> of your parents' total income last year? Consider income from all sources before taxes. (Mark <u>one</u>) | Performed volunteer work F ① N Played a musical instrument F ② N Asked a teacher for advice after class F ② N | cooperatively with diverse people |
| Less than \$10,000\$50,000-59,999\$10,000-14,999\$60,000-74,999 | Voted in a student election F N Socialized with someone of another racial/ethnic group F N | education obtained by your parents? (Mark one in each column) Father Mother |
| \$15,000-19,999 \$75,000-99,999 \$20,000-24,999 \$100,000-149,999 \$25,000-29,999 \$150,000-199,999 | Came late to class | Grammar school or less |
| \$30,000-39,999 \$200,000-249,999 \$40,000-49,999 \$250,000 or more | To read news sites | Postsecondary school other than college |
| 25.Do you have any concern about your ability to finance your college education? (Mark one) | Performed community service as a part of a class | College degree |
| None (I am confident that I will have sufficient funds) Some (but I probably will have enough funds) | Skipped school/class F @ N | Graduate degree |
| Major (not sure I will have enough funds to complete college) | 28. Rate yourself on each of the following traits as compared with the average | 31. How often in the past year did you? (Mark one for each item) Ask questions in class |
| 26. Current religious preference: (Mark one in each column) | person your age. We want the most accurate estimate of how you see yourself. (Mark one in each row) | Support your opinions with a logical argument F ① N |
| Baptist | Academic ability | Seek solutions to problems and explain them to others F |
| Church of Christ | Artistic ability | improve your writing F |
| Hindu Y F M Jewish Y F M | Creativity | you received F |
| LDS (Mormon) Y F M Lutheran Y F M Methodist Y F M | Emotional health | you have more to gain F |
| Muslim Y F M Presbyterian Y F M Quaker Y F M | Physical health | Look up scientific research articles and resources F ① N Explore topics on your own, |
| Roman Catholic | Self-confidence (intellectual) | even though it was not required for a class F ① N |
| United Church of Christ/Congregational . Other Christian Other Religion Y F M Other Religion Y F M | Self-confidence (social) | Accept mistakes as part of the learning process F ① N Seek feedback on your |
| None | Understanding of others | academic work |
| | Writing ability | Work with other students on class assignments F |

| 32. Mark only three response | s, <u>one</u> in | 34. Mark one in each | row: | ① Disagre ② Disagree So | ٠, ١ |
|---|------------------|--|--|--|---|
| each column. | | | | ③ Agree Somewh | |
| M Your mother's occupation | on — | | | 4 Agree Strongly — | — |
| F Your <u>father's</u> occupation— | | | | | 1 1 1 1 |
| Your probable career occupation | n | | | rights of criminals | |
| | 1 1 1 | | | | |
| Accountant or actuary | | · · | - | | |
| Actor or entertainer | Y F M Y F M | Racial discriminatio | n is no longer a major probl | em in America | . 4321 |
| Architect or urban planner Artist | Y F M | Realistically, an indi | ividual can do little to bring a | bout changes in our society | . 4321 |
| Business (clerical) | Y F M | Same-sex couples | should have the right to lega | I marital status | . 4321 |
| Business executive | | | | es | |
| (management, administrator) | Y F M | Dissent is a critical | component of the political p | ocess | . 4321 |
| Business owner or proprietor | Y F M | Colleges have the r | ight to ban extreme speaker | s from campus | . 4321 |
| Business salesperson or buyer Clergy (minister, priest) | Y F M | | _ | ds should be given preferential | |
| Clergy (other religious) | Y F M | _ | • | | |
| Clinical psychologist | Y F M | Colleges should pro | phibit racist/sexist speech or | campus | . (4) (3) (2) (1) |
| College administrator/staff | Y F M | | | | |
| College teacher | Y F M | | | | |
| Computer programmer or analyst Conservationist or forester | Y F M Y F M | 35. How would you ch | aracterize your | 38. Below are some reasons t | |
| Dentist (including orthodontist) | Y F M | political views? (N | | have influenced your deci | sion to |
| Dietitian or nutritionist | Y F M | ○ Far left | | attend this particular colle important was each reaso | Very Important Somewhat Important Not Important |
| Engineer | Y F M | ○ Liberal | | your decision to come her | Very Important Somewhat Impor |
| Farmer or rancher | Y F M | Middle-of-the-r | road | (Mark one answer for each | Impo |
| Foreign service worker (including diplomat) | Y F M | Conservative | | possible reason) | ery Some |
| Homemaker (full-time) | Y F M | Far right | | My parents wanted me to come | |
| Interior decorator (including designer). | Y F M | | | My relatives wanted me to come | |
| Lab technician or hygienist | Y F M | 36. In deciding to go t important to you v | vas each of the | My teacher advised me | |
| Law enforcement officer | Y F M | following reasons | very Important Not Important N | This call and large warms and | V S N |
| Lawyer (attorney) or judge | Y F M Y F M | (Mark one answer f | or each possible | This college has a very good academic reputation | |
| Musician (performer, composer) | Y F M | reason) | was each of the ? or each possible variable with the property of the property | This college has a good reputa | |
| Nurse | Y F M | My parents wanted | me to go $\ensuremath{\mathbb{V}}$ $\ensuremath{\mathbb{S}}$ $\ensuremath{\mathbb{N}}$ | for its social activities | |
| Optometrist | Y F M | To be able to get a | better job VSN | I was offered financial assistance | |
| Pharmacist Physician | | To gain a general e | | The cost of attending this college | |
| Policymaker/Government | | | of ideas V S N | High school counselor advised | - |
| School counselor | | To make me a more | | Private college counselor advised | |
| School principal or superintendent. | Y F M | ' | V S N more money V S N | I wanted to live near home | |
| Scientific researcherSocial, welfare, or recreation worker. | Y F M | | , | | |
| Therapist (physical, occupational, | | To learn more abou | t tnings that | Not offered aid by first choice | |
| speech) | Y F M | intoroot mo | | Could not afford first choice | (V) (S) (N) |
| Teacher or administrator | | | ear in high school, how | This college's graduates gain admission to top graduate/ | |
| (elementary)Teacher or administrator | Y F W | week doing the | spend during a typical | professional ashable | V S N |
| (secondary) | Y F M | following activities | .5 None Less than 1-2 3-5 6-10 11-15 16-20 Over 2n | This college's graduates get goo | |
| Veterinarian | | Hours per week: | lone -ess 1 hou 2 2 2 10 10 15 15 10 15 15 15 | I was attracted by the religious | ,,,,,,,,,,,,,,,,,,,,,,,,,,,,,,,,,,,,,,, |
| Writer or journalist | | | 0000000 | affiliation/orientation of the col | llege V S N |
| Skilled tradesLaborer (unskilled) | | | 0000000 | I wanted to go to a school abou | ut the |
| Semi-skilled worker | Y F M | Talking with teachers | | size of this college | V S N |
| Unemployed | | | 0000000 | Rankings in national magazines | s V S N |
| Other | | Exercise or sports | 0000000 | Information from a website | V S N |
| Undecided | Y | Partying | 0000000 | I was admitted through an Early | y |
| | | Working (for pay) | 0000000 | Action or Early Decision progr | ram V S N |
| 33. Are you: (Mark <u>all</u> that apply) | | | 0000000 | The athletic department recruite | ed me. \mathbb{V} \mathbb{S} \mathbb{N} |
| White/Caucasian | | Student clubs/groups | 0000000 | A visit to the campus | V S N |
| African American/Black | | | 0000000 | Ability to take online courses | V S N |
| American Indian/Alaska Native | | Household/childcare | | | |
| Asian American/Asian Native Hawaiian/Pacific Islander | | | 0000000 | | |
| Mexican American/Chicano | | | 0000000 | | |
| Puerto Rican | | Playing video/ | 0000000 | | |
| Other Latino | | | 0000000 | | |
| Other | | Online social networks (MySpace Facebook etc.) | 0000000 | | |
| OUIDI | $\overline{}$ | (,, | | | |

39. Below is a list of different undergraduate major fields grouped into general categories. Mark only <u>one</u> oval to indicate your probable field of study.

| ARTS AND HUMANITIES | | PHYSICAL SCIENCE | |
|---------------------------|------|-----------------------------|---------------|
| Art, fine and applied | 1 | Astronomy | (43) |
| English (language and | | Atmospheric Science | |
| literature) | 2 | (incl. Meteorology) | (44) |
| History | 3 | Chemistry | |
| Journalism | 4 | Earth Science | |
| Language and Literature | | Marine Science (incl. | |
| (except English) | 5 | Oceanography) | (47) |
| Music | 6 | Mathematics | |
| Philosophy | 7 | Physics | |
| Speech | | Other Physical Science | |
| Theater or Drama | | PROFESSIONAL | |
| Theology or Religion | 10 | Architecture or Urban | |
| Other Arts and Humanities | 11) | Planning | (51) |
| BIOLOGICAL SCIENCE | | Family & Consumer Sciences. | |
| Biology (general) | (12) | Health Technology (medi- | |
| Biochemistry or | | cal, dental, laboratory) | (53) |
| Biophysics | (13) | Library or Archival Science | |
| Botany | | Medicine, Dentistry, | |
| Environmental Science | (15) | Veterinary Medicine | (55) |
| Marine (Life) Science | (16) | Nursing | |
| Microbiology or | | Pharmacy | |
| Bacteriology | 17) | Therapy (occupational, | |
| Zoology | | physical, speech) | (58) |
| Other Biological Science | 19) | Other Professional | |
| BUSINESS | | SOCIAL SCIENCE | |
| Accounting | 20 | Anthropology | (60) |
| Business Admin. (general) | 21) | Economics | |
| Finance | (22) | Ethnic Studies | |
| International Business | 23) | Geography | $\overline{}$ |
| Marketing | 24) | Political Science (gov't., | |
| Management | | international relations) | (64) |
| Secretarial Studies | | Psychology | |
| Other Business | 27) | Public Policy | |
| EDUCATION | | Social Work | |
| Business Education | (28) | Sociology | |
| Elementary Education | 29) | Women's Studies | |
| Music or Art Education | 30 | Other Social Sciences | |
| Physical Education or | | TECHNICAL | |
| Recreation | (31) | Building Trades | (71) |
| Secondary Education | (32) | Data Processing or | |
| Special Education | (33) | Computer Programming | (72) |
| Other Education | (34) | Drafting or Design | |
| ENGINEERING | | Electronics | |
| Aeronautical or | | Mechanics | |
| Astronautical Eng | (35) | Other Technical | (76) |
| Civil Engineering | 36) | OTHER FIELDS | |
| Chemical Engineering | (37) | Agriculture | (77) |
| Computer Engineering | (38) | Communications | |
| Electrical or Electronic | | Computer Science | |
| Engineering | (39) | Forestry | |
| Industrial Engineering | | Kinesiology | (81) |
| Mechanical Engineering | | Law Enforcement | |
| Other Engineering | | Military Science | |
| _ | | Other Field | |
| | | Undecided | (85) |
| | | | |
| | | | |
| | | | |

| | nportant ——— |
|--|--|
| personally of each of the following: Somewhat | at Important ¬ |
| (Mark one for each item) | |
| Becoming accomplished in one of | |
| the performing arts (acting, dancing, etc.) | E V S N |
| Becoming an authority in my field | |
| Obtaining recognition from my colleagues for | |
| contributions to my special field | E V S N |
| Influencing the political structure | |
| Influencing social values | |
| Raising a family | |
| Being very well off financially | |
| Helping others who are in difficulty | |
| Making a theoretical contribution to science | |
| Writing original works (poems, novels, short stories, etc.) | |
| Creating artistic works (painting, sculpture, decorating, etc. | |
| | |
| Becoming successful in a business of my own | |
| Becoming involved in programs to clean up the environme | |
| Developing a meaningful philosophy of life | |
| Participating in a community action program | |
| Helping to promote racial understanding | |
| Keeping up to date with political affairs | |
| Becoming a community leader | |
| Improving my understanding of other countries and culture | |
| Adopting "green" practices to protect the environment | E V S N |
| 11. What is your best guess as to | Chance ———————————————————————————————————— |
| the chances that you will: Some Ch | ance ——— |
| (Mark one for each item) Very Good C | hance — |
| | |
| Change major field? | VSL |
| Change career choice? | V S L (|
| Change career choice? Participate in student government? | |
| Change career choice? Participate in student government? Get a job to help pay for college expenses? | |
| Change career choice? Participate in student government? Get a job to help pay for college expenses? Work full-time while attending college? | |
| Change career choice? | |
| Change career choice? Participate in student government? Get a job to help pay for college expenses? Work full-time while attending college? | |
| Change career choice? | V S L (|
| Change career choice? Participate in student government? Get a job to help pay for college expenses? Work full-time while attending college? Join a social fraternity or sorority? Play club, intramural, or recreational sports? Play intercollegiate athletics (e.g., NCAA or NAIA-sponso Make at least a "B" average? Need extra time to complete your degree requirements? | |
| Change career choice? | V S L (|
| Change career choice? | V S L (|
| Change career choice? Participate in student government? Get a job to help pay for college expenses? Work full-time while attending college? Join a social fraternity or sorority? Play club, intramural, or recreational sports? Play intercollegiate athletics (e.g., NCAA or NAIA-sponso Make at least a "B" average? Need extra time to complete your degree requirements? Participate in student protests or demonstrations? Transfer to another college before graduating? Be satisfied with your college? | V S L (V S L |
| Change career choice? | V S L (|
| Change career choice? Participate in student government? | V S L (V S L |
| Change career choice? Participate in student government? | V S L (V S |
| Change career choice? Participate in student government? Get a job to help pay for college expenses? Work full-time while attending college? Join a social fraternity or sorority? Play club, intramural, or recreational sports? Play intercollegiate athletics (e.g., NCAA or NAIA-sponso Make at least a "B" average? Need extra time to complete your degree requirements? Participate in student protests or demonstrations? Transfer to another college before graduating? Be satisfied with your college? Participate in volunteer or community service work? Seek personal counseling? Communicate regularly with your professors? Socialize with someone of another racial/ethnic group?. Participate in student clubs/groups? | |
| Change career choice? Participate in student government? | V S L (V S L |
| Change career choice? Participate in student government? | V S L (V S L |
| Change career choice? Participate in student government? | |
| Change career choice? Participate in student government? Get a job to help pay for college expenses? Work full-time while attending college? Join a social fraternity or sorority? Play club, intramural, or recreational sports? Play intercollegiate athletics (e.g., NCAA or NAIA-sponse Make at least a "B" average? Need extra time to complete your degree requirements? Participate in student protests or demonstrations? Transfer to another college before graduating? Be satisfied with your college? Participate in volunteer or community service work? Seek personal counseling? Communicate regularly with your professors? Socialize with someone of another racial/ethnic group? Participate in student clubs/groups? Participate in a study abroad program? Have a roommate of a different race/ethnicity? Discuss course content with students outside of class? Work on a professor's research project? | V S L (V S L |
| Change career choice? Participate in student government? | V S C |


The remaining ovals are provided for questions specifically designed by your college rather than the Higher Education Research Institute. If your college has chosen to use the ovals, please observe carefully the supplemental directions given to you.

| 43. (A) (B) (C) (D) (E) | 47. (A) (B) (C) (D) (E) | 51. (A) (B) (C) (D) (E) | 55. (A) (B) (C) (D) (E) | 59. (A) (B) (C) (D) (E) |
|-------------------------|--------------------------------|--------------------------------|--------------------------------|--------------------------------|
| | | | | |
| 44. A B C D E | 48. A B C D E | 52. (A) (B) (C) (D) (E) | 56. (A) (B) (C) (D) (E) | 60. A B C D E |
| 45. A B C D E | 49. (A) (B) (C) (D) (E) | 53. A B C D E | 57. (A) (B) (C) (D) (E) | 61. A B C D E |
| 46. (A) (B) (C) (D) (E) | 50. (A) (B) (C) (D) (E) | 54. (A) (B) (C) (D) (E) | 58. (A) (B) (C) (D) (E) | 62. (A) (B) (C) (D) (E |

O No

THANK YOU!

APPENDIX C



| ACE | Institution | City | State | Stratification Cell | Included in National Norms |
|------|---|---------------------|-----------|------------------------|-------------------------------|
| 1243 | Adrian College | Adrian | MI | 21 | yes |
| | Alabama A & M University | Normal | AL | 34 | yes |
| | Alaska Pacific University | Anchorage | AK | 13 | yes |
| | Albertus Magnus College | New Haven | CT | 16 | yes |
| | Albright College | Reading | PA | 21 | yes |
| | Alfred University | Alfred | NY | 13 | yes |
| | Allegheny College | Meadville | PA | 23 | no |
| | American University | Washington | DC | 05 | yes |
| | Amherst College | Amherst | MA | 14 | • |
| | Anderson University | Anderson | SC | 21 | yes |
| | Art Center College of Design | Pasadena | CA | 12 | yes |
| | | | MA | 18 | yes |
| | Assumption College | Worcester | | | yes |
| | Augsburg College | Minneapolis | MN | 22 | no |
| | Augustana College | Sioux Falls | SD | 23 | no |
| | Augustana College | Rock Island | IL. | 23 | yes |
| | Austin College | Sherman | TX | 23 | yes |
| 2782 | Averett University | Danville | VA | 11 | yes |
| 1141 | Babson College | Babson Park | MA | 14 | yes |
| | Bard College | Annandale-on-Hudson | NY | 14 | no |
| | Bates College | Lewiston | ME | 14 | yes |
| 2596 | Baylor University | Waco | TX | 05 | yes |
| 0947 | Bellarmine University | Louisville | KY | 18 | yes |
| 2519 | Belmont University | Nashville | TN | 23 | yes |
| | Beloit College | Beloit | WI | 14 | yes |
| | Benedictine College | Atchison | KS | 18 | yes |
| | Benedictine University | Lisle | IL | 17 | yes |
| | Bennett College for Women | Greensboro | NC | 38 | yes |
| | Bennington College | Bennington | VT | 14 | yes |
| 0503 | Berry College | Mount Berry | GA | 13 | yes |
| | Bethany College | Bethany | WV | 21 | yes |
| | Bethany Lutheran College | Mankato | MN | 22 | yes |
| 1641 | Bloomfield College | Bloomfield | NJ | 20 | no |
| | Bluffton University | Bluffton | OH | 21 | |
| | Boston College | Chestnut Hill | MA | 06 | yes |
| | <u> </u> | Brunswick | ME | 14 | yes |
| | Bowdoin College | | | | yes |
| 0605 | Bradley University | Peoria | IL NAA | 04 | yes |
| | Brandeis University | Waltham | MA | 06 | no |
| | Brevard College | Brevard | NC | 21 | no |
| 1193 | Bridgewater State College | Bridgewater | MA | 08 | yes |
| | Brunswick Community College | Supply | NC | 99 | no |
| | Bryant University | Smithfield | RI | 13 | yes |
| 2231 | Bryn Athyn College of the New Church | Bryn Athyn | PA | 23 | no |
| 2236 | Bryn Mawr College | Bryn Mawr | PA | 14 | no |
| 2237 | Bucknell University | Lewisburg | PA | 14 | yes |
| 0749 | Butler University | Indianapolis | IN | 04 | yes |
| | Cabrini College | Radnor | PA | 16 | no |
| | California Baptist University | Riverside | CA | 21 | yes |
| 0135 | California Institute of Technology | Pasadena | CA | 06 | yes |
| | California State University-Fresno | Fresno | CA | 07 | no |
| | California State University-Long Beach | Long Beach | CA | 08 | no |
| | California State University-Los Angeles | Los Angeles | CA | 07 | no |
| | California State University-Northridge | Northridge | CA | 07 | yes |
| 0230 | | | | | , |
| | California State University-San Marcos | San Marcos | CA | 07 | yes |

| ACE | Institution | City | State | Stratification Cell | Included in National Norms |
|------|--|----------------------------------|----------|------------------------|-------------------------------|
| 1936 | Campbell University Inc | Buies Creek | NC | 22 | yes |
| | Canisius College | Buffalo | NY | 18 | no |
| | Cardinal Stritch University | Milwaukee | WI | 17 | no |
| | Carleton College | Northfield | MN | 14 | yes |
| | Carthage College | Kenosha | WI | 22 | yes |
| | Castleton State College | Castleton | VT | 08 | yes |
| | Catholic University of America | Washington | DC | 04 | no |
| | Cazenovia College | Cazenovia | NY | 11 | no |
| | Central State University | Wilberforce | ОН | 34 | yes |
| | Chapman University | Orange | CA | 23 | yes |
| | Chowan University | Murfreesboro | NC | 20 | yes |
| | Christian Brothers University | Memphis | TN | 18 | yes |
| | Christopher Newport University | Newport News | VA | 09 | yes |
| | Citadel Military College of South Carolina | Charleston | SC | 09 | yes |
| | Claremont McKenna College | Claremont | CA | 14 | yes |
| | Clark University | Worcester | MA | 14 | yes |
| | Clarkson University | Potsdam | NY | 04 | yes |
| | Coker College | Hartsville | SC | 11 | yes |
| | Colby College | Waterville | ME | 14 | yes |
| | Colgate University | Hamilton | NY | 14 | no |
| | College of Mount Saint Vincent | Riverdale | NY | 16 | |
| | College of Notre Dame of Maryland | Baltimore | MD | 17 | yes |
| | College of St Catherine | Saint Paul | MN | 18 | yes |
| | College of the Holy Cross | | MA | 18 | yes |
| 7/02 | Colorado Christian University | Worcester Lakewood | CO | 22 | yes |
| | | | | 14 | yes |
| | Colorado College | Colorado Springs Fort Collins | CO | 02 | yes |
| | Colorado State University | Bronxville | NY | 20 | no |
| | Concordia College | | | | no |
| | Connecticut College | New London | CT | 14 | no |
| | Corcoran College of Art and Design | Washington | DC NY | 12 06 | yes |
| | Cornell University | Ithaca | | | yes |
| | Cottey College | Nevada | MO | 99 | no |
| | Covenant College | Lookout Mountain | GA | 23 05 | no |
| | Creighton University | Omaha | NE | | yes |
| | CUNY Lehman College | Bronx | NY | 07 | no |
| | CUNY Medgar Evers College | Brooklyn | NY | 34 | no |
| 1942 | Davidson College | Davidson | NC | 23 | yes |
| 2244 | , , | Doylestown | PA | 12 | yes |
| 0631 | DePaul University | Chicago | IL | 04 | no |
| 5882 | DeSales University | Center Valley | PA | 18 | no |
| 2247 | Dickinson College | Carlisle | PA | 14 | yes |
| 1005 | Dillard University | New Orleans | LA | 38 | yes |
| 0687 | Dominican University | River Forest | IL | 17 | yes |
| | Drew University | Madison | NJ | 23 | yes |
| 2251 | Drexel University | Philadelphia | PA | 04 | yes |
| 1943 | | Durham | NC | 06 | yes |
| | Earlham College | Richmond | IN | 23 | yes |
| | Eastern Kentucky University | Richmond | KY | 07 | no |
| | Eastern Michigan University | Ypsilanti | MI | 08 | no |
| | Eastern Washington University | Cheney | WA | 08 | no |
| | Eckerd College | Saint Petersburg | FL | 23 | yes |
| | Elizabeth City State University | Elizabeth City | NC | 34 | no |
| | Elmhurst College | Elmhurst | IL | 22 | |
| 0634 | Ellillast College | Lillingist | 16 | ~~ | yes |

| ACE | Institution | City | State | Stratification Cell | Included in National Norms |
|------|---|------------------------|----------|------------------------|-------------------------------|
| 1158 | Emmanuel College | Boston | MA | 18 | yes |
| | Emory and Henry College | Emory | VA | 21 | yes |
| | Emory University | Atlanta | GΑ | 06 | yes |
| 2444 | | Due West | SC | 22 | no |
| 5387 | Evangel University | Springfield | MO | 22 | no |
| | | - | | | |
| | Fairfield University | Fairfield - | CT | 18 | yes |
| | Ferrum College | Ferrum | VA | 20 | yes |
| | Fisher College | Boston | MA | 15 | no |
| | Fisk University | Nashville | TN | 35 | yes |
| | Florida College | Temple Terrace | FL | 22 | yes |
| | Florida Southern College | Lakeland | FL | 22 | yes |
| | Florida State University | Tallahassee | FL | 03 | yes |
| | Fordham University | New York | NY | 05 | yes |
| | Franklin Pierce University | Rindge | NH | 11 | yes |
| 2528 | Freed-Hardeman University | Henderson | TN | 22 | yes |
| 2446 | Furman University | Greenville | SC | 14 | no |
| 2261 | Gannon University | Erie | PA | 18 | yes |
| 0421 | Georgetown University | Washington | DC | 06 | yes |
| | Georgia College & State University | Milledgeville | GA | 09 | yes |
| | Georgia Institute of Technology—Main Campus | Atlanta | GA | 03 | yes |
| | Gettysburg College | Gettysburg | PA | 23 | yes |
| | Glenville State College | Glenville | WV | 07 | yes |
| | Gonzaga University | Spokane | WA | 18 | yes |
| | Gordon College-Wenham | Wenham | MA | 23 | yes |
| | Grace College and Theological Seminary | Winona Lake | IN | 22 | yes |
| | Grand View University | Des Moines | IA | 20 | no |
| | Greenville College | Greenville | İL | 22 | no |
| | Grinnell College | Grinnell | ΙA | 14 | yes |
| | Guilford College | Greensboro | NC | 23 | yes |
| | Gustavus Adolphus College | Saint Peter | MN | 23 | yes |
| | Gwynedd Mercy College | Gwynedd Valley | PA | 16 | yes |
| 1776 | Hamilton College | Clinton | NY | 14 | yes |
| 9107 | | Harrisburg | PA | 15 | no |
| | Hartwick College | Oneonta | NY | 13 | |
| | Harvey Mudd College | Claremont | CA | 14 | yes no |
| 2267 | | Haverford | PA | 14 | |
| 5160 | Highland Community College | Freeport | IL | 99 | yes no |
| | Hiram College | Hiram | OH | 12 | |
| | Hobart William Smith Colleges | Geneva | | | yes |
| | Hollins University | Roanoke | NY VA | 13 13 | yes no |
| 0152 | | Oakland | CA | 16 | no |
| 0424 | | Washington | DC | 41 | |
| | Huntingdon College | Montgomery | AL | 22 | no yes |
| | Illinois College | Jacksonville | | วา | no |
| | 5 | | IL | 22 | no |
| 0644 | 3) | Chicago | IL IA | 14 | no |
| 0835 | • | Ames Mount Pleasant | IA | 02 20 | yes |
| 0837 | Iowa Wesleyan College | iviount Pleasant | IA | 20 | yes |
| 0091 | | Siloam Springs | AR | 13 | yes |
| 1085 | Johns Hopkins University | Baltimore | MD | 06 | yes |
| | Johnson C Smith University | Charlotte | NC | 35 | yes |
| 2272 | Juniata College | Huntingdon | PA | 13 | yes |

| ACE | Institution | City | State | Stratification Cell | Included in National Norms |
|------|---|--------------------|-------|------------------------|-------------------------------|
| 1272 | Kalamazoo College | Kalamazoo | MI | 14 | yes |
| | Kansas Wesleyan University | Salina | KS | 21 | no |
| | Keene State College | Keene | NH | 08 | yes |
| | Kennesaw State University | Marietta | GA | 09 | yes |
| | Kettering University | Flint | MI | 13 | yes |
| | Keystone College | La Plume | PA | 11 | no |
| 0652 | | Galesburg | IL | 14 | no |
| 0032 | Knox conege | dalesburg | 16 | 14 | 110 |
| 4621 | Laguna College of Art and Design | Laguna Beach | CA | 15 | yes |
| | Lake Forest College | Lake Forest | IL | 13 | yes |
| | Lakeland College | Plymouth | WI | 20 | no |
| | Lawrence University | Appleton | WI | 14 | yes |
| | Lawson State Community College—Birmingham Campus | Birmingham | AL | 99 | no |
| 1794 | Le Moyne College | Syracuse | NY | 18 | yes |
| 2277 | Lebanon Valley College | Annville | PA | 23 | yes |
| 1958 | Lenoir-Rhyne University | Hickory | NC | 21 | no |
| | Lewis & Clark College | Portland | OR | 14 | yes |
| | Lincoln Memorial University | Harrogate | TN | 11 | no |
| | Lincoln University of Pennsylvania | Lincoln University | PA | 34 | yes |
| | Longwood University | Farmville | VA | 09 | no |
| | Loyola College in Maryland | Baltimore | MD | 18 | yes |
| | Loyola University Chicago | Chicago | IL | 04 | • |
| | | Decorah | IA | 23 | yes |
| 0841 | 3 | | | | yes |
| 2283 | Lycoming College | Williamsport | PA | 22 | yes |
| 0079 | Lyon College | Batesville | AR | 23 | yes |
| 1344 | 3 | Saint Paul | MN | 23 | yes |
| 5255 | Maine Maritime Academy | Castine | ME | 80 | yes |
| 0769 | Manchester College | North Manchester | IN | 21 | yes |
| 1796 | Manhattan College | Riverdale | NY | 18 | yes |
| 2077 | Marietta College | Marietta | ОН | 13 | yes |
| 2801 | Mary Baldwin College | Staunton | VA | 22 | yes |
| 1804 | | New York | NY | 12 | no |
| 2543 | | Maryville | TN | 23 | yes |
| | Maryville University of Saint Louis | Saint Louis | MO | 13 | yes |
| | Marywood University | Scranton | PA | 17 | yes |
| | Massachusetts College of Liberal Arts | North Adams | MA | 08 | yes |
| | McKendree University | Lebanon | IL | 21 | = |
| | McPherson College | McPherson | KS | 21 | yes |
| | | North Andover | MA | 18 | yes |
| | Merrimack College | | | | no |
| | Messiah College | Grantham | PA | 23 | yes |
| | Miami University-Oxford | Oxford | OH | 03 | yes |
| 1278 | , | Houghton | MI | 09 | yes |
| 2755 | | Middlebury | VT | 14 | yes |
| 0199 | | Oakland | CA | 13 | yes |
| 1471 | , | Joplin | MO | 09 | yes |
| 5475 | Molloy College | Rockville Centre | NY | 12 | yes |
| 1662 | Montclair State University | Montclair | NJ | 08 | yes |
| 2287 | | Philadelphia | PA | 11 | yes |
| 2289 | | Bethlehem | PA | 22 | yes |
| 5796 | , | Atlanta | GA | 35 | yes |
| 1094 | | Baltimore | MD | 34 | no |
| 0844 | | Sioux City | IA | 22 | yes |
| 1177 | | South Hadley | MA | 14 | no |
| 0203 | , , | Los Angeles | CA | 16 | |
| | Mount St Mary's College Mount St Mary's University | Emmitsburg | MD | | yes |
| 1030 | iviount of ivially a Offiversity | Lilling | ואוט | 18 | yes |

| ACE | Institution | City | State | Stratification Cell | Included in National Norms |
|------|--|--------------------|-------|------------------------|-------------------------------|
| 6542 | Mount Vernon Nazarene University | Mount Vernon | ОН | 21 | yes |
| 0204 | Mt San Antonio College | Walnut | CA | 99 | no |
| 8602 | Naropa University | Boulder | CO | 15 | no |
| 5888 | | Aston | PA | 16 | yes |
| 1818 | Niagara University | Niagara University | NY | 18 | yes |
| | North Central College | Naperville | IL | 23 | yes |
| 5403 | North Central Missouri College | Trenton | MO | 99 | no |
| 2022 | North Dakota State University—Main Campus | Fargo | ND | 02 | no |
| | North Georgia College & State University | Dahlonega | GA | 09 | yes |
| 2157 | Northeastern State University | Tahlequah | OK | 07 | yes |
| | Northeastern University | Boston | MA | 05 | no |
| | Northern Illinois University | De Kalb | IL | 01 | yes |
| | Northwest Christian University | Eugene | OR | 21 | yes |
| | Northwest Nazarene University | Nampa | ID | 22 | no |
| 0679 | | Evanston | IL | 06 | yes |
| 1820 | | Nyack | NY | 20 | yes |
| 1286 | Oakland University | Rochester | MI | 08 | yes |
| | Oberlin College | Oberlin | ОН | 14 | no |
| | Occidental College | Los Angeles | CA | 14 | yes |
| | Ohio Dominican University | Columbus | OH | 17 | no |
| | Ohio University—Main Campus | Athens | OH | 02 | yes |
| | Oklahoma City University | Oklahoma City | OK | 23 | yes |
| | Oklahoma Wesleyan University | Bartlesville | OK | 22 | yes |
| | Otis College of Art and Design | Los Angeles | CA | 12 | yes |
| | Oxford College of Emory University | Oxford | GA | 99 | no |
| 0214 | Pacific Union College | Angwin | CA | 21 | no |
| | Pacific University | Forest Grove | OR | 13 | no |
| | Palm Beach Atlantic University-West Palm Beach | West Palm Beach | FL | 22 | yes |
| | Patrick Henry College | Purcellville | VA | 99 | no |
| | Pepperdine University | Malibu | CA | 23 | no |
| | Philander Smith College | Little Rock | AR | 38 | yes |
| | Point Park University | Pittsburgh | PA | 12 | yes |
| | Polytechnic Institute of New York University | Brooklyn | NY | 13 | yes |
| | Pratt Institute-Main | Brooklyn | NY | 04 | no |
| 0683 | | Elsah | IL. | 13 | yes |
| 2409 | Providence College | Providence | RI | 18 | yes |
| 0373 | Quinnipiac University | Hamden | СТ | 13 | no |
| 2825 | Radford University | Radford | VA | 08 | no |
| 7241 | * . | Mahwah | NJ | 09 | yes |
| 2805 | | Lynchburg | VA | 23 | yes |
| 2209 | | Portland | OR | 14 | yes |
| 1187 | | Weston | MA | 16 | yes |
| 0534 | 5 5 | Waleska | GA | 20 | no |
| | Rhode Island College | Providence | RI | 07 | yes |
| | Rhode Island School of Design | Providence | RI | 14 | yes |
| | Rhodes College | Memphis | TN | 23 | yes |
| | Rice University | Houston | TX | 06 | no |
| 1667 | | Lawrenceville | NJ | 12 | no |
| 8430 | • | Sarasota | FL | 15 | yes |
| | | Rockford | IL | 99 | |
| 5826 | Rock Valley College | ROCKTOTO | - 11 | 27 | no |


| ACE | Institution | City | State | Stratification Cell | Included in National Norms | |
|------|--|-------------------|-------|------------------------|-------------------------------|--|
| 0468 | Rollins College | Winter Park | FL | 13 | yes | |
| 2309 | Rosemont College | Rosemont | PA | 16 | no | |
| 1835 | Russell Sage College | Troy | NY | 13 | yes | |
| 1672 | Rutgers University-Camden | Camden | NJ | 09 | yes | |
| 1673 | | Newark | NJ | 01 | no | |
| 5082 | Sacred Heart University | Fairfield | CT | 18 | yes | |
| 6101 | Sage College of Albany | Troy | NY | 11 | yes | |
| 1838 | Saint Bonaventure University | Saint Bonaventure | NY | 17 | yes | |
| 0976 | Saint Catharine College | Saint Catharine | KY | 19 | yes | |
| | Saint Francis University | Loretto | PA | 17 | yes | |
| | Saint Joseph College | West Hartford | CT | 17 | yes | |
| | Saint Joseph's College of Maine | Standish | ME | 16 | yes | |
| | Saint Joseph's University | Philadelphia | PA | 18 | yes | |
| | Saint Mary's College | Notre Dame | IN | 18 | yes | |
| | Saint Marys College of California | Moraga | CA | 18 | yes | |
| | Saint Mary's University of Minnesota | Winona | MN | 17 | no | |
| | Saint Michaels College | Colchester | VT | 18 | yes | |
| | Saint Norbert College | De Pere | WI | 18 | yes | |
| | Saint Peters College | Jersey City | NJ | 16 | yes | |
| | Saint Xavier University | Chicago | IL | 17 | yes | |
| | San Jose State University | San Jose | CA | 80 | no | |
| | Santa Clara University | Santa Clara | CA | 05 | yes | |
| | Savannah College of Art and Design | Savannah | GA | 13 | yes | |
| | School of Visual Arts | New York | NY | 12 | yes | |
| | Scripps College | Claremont | CA | 14 | yes | |
| | Seattle Pacific University | Seattle | WA | 23 | yes | |
| | Sewanee: The University of the South | Sewanee | TN | 23 | yes | |
| | Smith College | Northampton | MA | 14 | no | |
| | Sonoma State University | Rohnert Park | CA | 08 | yes | |
| | South Dakota State University | Brookings | SD | 01 | no | |
| | Southern Illinois University Edwardsville | Edwardsville | IL | 09 | no | |
| | Southern Methodist University | Dallas | TX | 05 | no | |
| | Southern New Hampshire University | Manchester | NH | 11 | yes | |
| | Southern Virginia University | Buena Vista | VA | 12 | no | |
| | Southwestern University | Georgetown | TX | 23 | yes | |
| | Spelman College | Atlanta | GA | 35 | yes | |
| | Spring Hill College | Mobile | AL | 18 | no | |
| | St Andrews Presbyterian College | Laurinburg | NC | 21 | yes | |
| | St John's University-New York | Jamaica | NY | 04 | yes | |
| | St Lawrence University | Canton | NY | 13 | no | |
| | Stevenson University | Stevenson | MD | 12 | yes | |
| | Stony Brook University | Stony Brook | NY | 03 | yes | |
| | SUNY at Purchase College | Purchase | NY | 09 | no | |
| | SUNY College at Brockport | Brockport | NY | 09 | yes | |
| | SUNY College at Buffalo | Buffalo | NY | 08 | yes | |
| | SUNY College at Postdam | Potsdam | NY | 09 | no | |
| | SUNY Institute of Technology at Utica-Rome | Utica | NY | 09 | no | |
| | Susquehanna University | Selinsgrove | PA | 23 | yes | |
| 2336 | Swarthmore College | Swarthmore | PA | 14 | no | |
| | Tabor College | Hillsboro | KS | 22 | yes | |
| | Tarleton State University | Stephenville | TX | 07 | yes | |
| 783 | Taylor University | Upland | IN | 23 | yes | |
| 2677 | Texas A & M University-Kingsville | Kingsville | TX | 07 | yes | |
| 26/5 | Texas Christian University | Fort Worth | TX | 04 | no | |

| ACE Institution City State Cell National Norms 2683 Texas Tech University Lubbock TX 02 no 2682 Texas Woman's University Denton TX 01 yes 1753 The College of New Rochelle New Rochelle NY 11 yes 4075 The University of Texas at Austin Austin TAMPA FL 12 yes 2031 The University of Texas at Austin Austin Train Austin | | Caustification Industrial | | | | | | | | | |
|--|------|---------------------------------------|-----------------|-------|------------------------|-------------------------------|--|--|--|--|--|
| 2682 Texas Woman's University Denton TX 01 yes 0476 The University of Tampa Tampa FL 12 yes 2591 The University of Texas at Austin Austin TX 03 yes 2591 The University of the Arts Philadelphia PA 12 no 1725 Tour College New York NY 12 no 1092 Towson University Washington DC 16 no 1486 Truman State University Kirksville MO 09 yes 2561 Tusculum College Greeneville TN 20 yes 2561 Tusculum College Greeneville TN 20 yes 2562 Union University Jackson NY 14 yes 2562 Union University Jackson NY 14 yes 2562 Union University Jackson NY 14 yes 2562 University | ACE | Institution | City | State | Stratification Cell | Included in National Norms | | | | | |
| 2682 Texas Woman's University Denton TX 01 yes 0476 The University of Tampa Tampa FL 12 yes 2591 The University of Texas at Austin Austin TX 03 yes 2591 The University of the Arts Philadelphia PA 12 no 1725 Tour College New York NY 12 no 1092 Towson University Washington DC 16 no 1486 Truman State University Kirksville MO 09 yes 2561 Tusculum College Greeneville TN 20 yes 2561 Tusculum College Greeneville TN 20 yes 2562 Union University Jackson NY 14 yes 2562 Union University Jackson NY 14 yes 2562 Union University Jackson NY 14 yes 2562 University | 2683 | Texas Tech University | Lubbock | TX | 02 | no | | | | | |
| Tampa | | | Denton | TX | 01 | yes | | | | | |
| 2691 The University of Texas at Austin Austin TX 03 yes 2304 The University of Texas at Austin Philadelphia PA 12 no 7256 Touro College New York NY 12 no 0435 Trinity Washington University Washington DC 16 no 0435 Trinity Washington University Washington DC 16 no 1024 Tulane University of Louisiana New Orleans LA 05 yes 1024 Tulane University of Louisiana New Orleans LA 05 yes 1884 Union College-Schenectady Schenectady NY 14 yes 2561 Tusculum College-Schenectady Schenectady NY 14 yes 2561 Union College-Schenectady Schenectady NY 14 yes 2561 Union College-Schenectady Schenectady NY 14 yes 2561 Union College-Schenectady NY 14 | 1753 | The College of New Rochelle | New Rochelle | NY | 11 | yes | | | | | |
| 2304 The University of the Arts | 0476 | The University of Tampa | Tampa | FL | 12 | yes | | | | | |
| Touro College New York NY 12 no | 2691 | The University of Texas at Austin | Austin | TX | 03 | yes | | | | | |
| 1092 Towson University Washington University Washington DC 16 no no 1486 Truman State University Washington DC 16 no no 1486 Truman State University Striksville MO 09 yes yes 2561 Tusculum College Greeneville TN 20 yes 2561 Tusculum College-Schenectady Schenectady NY 14 yes 2562 Union University Jackson TN 23 no 23 23 23 23 23 23 23 2 | 2304 | The University of the Arts | Philadelphia | PA | 12 | no | | | | | |
| 0435 Trinity Washington University Washington DC 16 no 1486 Trunan State University Kirksville MO 09 yes 1024 Tulane University of Louisiana New Orleans LA 05 yes 2561 Tusculum College Greeneville TN 20 yes 2562 Union College-Schenectady Schenectady NY 14 yes 2630 University Gel Schenectady NY 14 yes 2630 University Colorado Springs Co 09 yes 2610 University of Edecademy Mondo NO 9 yes 2610 University of Edecademy Annapa No 9 yes | 7256 | Touro College | New York | NY | 12 | no | | | | | |
| 1486 Truman State Üniversity Louisiana New Orleans LA 05 yes | 1092 | Towson University | Towson | MD | 09 | yes | | | | | |
| 1024 Tulane University of Louisiana | 0435 | Trinity Washington University | Washington | DC | 16 | no | | | | | |
| 1884 | 1486 | Truman State University | Kirksville | MO | 09 | yes | | | | | |
| 1884 Union College-Schenectady | 1024 | Tulane University of Louisiana | New Orleans | LA | 05 | yes | | | | | |
| 2562 Union University Jackson TN 23 no 0340 United States Air Force Academy Colorado Springs CO 09 yes 0380 United States Sate Guard Academy New London CT 09 yes 1893 United States Naval Academy New London CT 09 yes 1893 University of Arkansas at Pine Bluff Pine Bluff Annapolis MD 09 yes 1070 University of Arkansas at Pine Bluff Pine Bluff AR 34 yes 0382 University of California-Riverside Riverside CA 03 yes 0260 University of California-Riverside Riverside CA 01 yes 0260 University of California-Riverside Riverside CA 03 yes 0260 University of California-Riverside Riverside CA 01 yes 0260 University of California-Riverside CA 03 yes 0450 University of California-Riv | 2561 | Tusculum College | Greeneville | TN | 20 | yes | | | | | |
| 0341 United States Áir Force Academy Colorado Springs CO 09 yes 0380 United States Coast Guard Academy New London CT 09 yes 1893 United States Military Academy West Point NY 09 yes 1100 United States Military Academy Annapolis MD 09 yes 0362 University of Bridgeport Bridgeport CT 11 no 0382 University of Bridgeport Bridgeport CT 11 no 0575 University of Galifornia-Riverside Riverside CA 03 yes 0560 University of California-San Diego La Jolla CA 01 yes 0450 University of Central Missouri Warrensburg MO 09 no 0451 University of Central Oklahoma Edmond OK 08 no 0470 University of Hawaii at Manoa Honolulu HI 07 no 090 University of Hawaii At Manoa Honolulu HI 00 no 0910 University of Idaho Pearl City HI 10 | | | | | | yes | | | | | |
| 0380 United States Coast Guard Academy New London CT 09 yes 1830 United States Military Academy West Point NY 09 yes 1100 United States Naval Academy Annapolis MD 09 yes 0076 University of Arkansas at Pine Bluff Pine Bluff AR 34 yes 0382 University of California-Riverside Bridgeport CT 11 no 0257 University of California-Riverside Riverside CA 03 yes 0260 University of California-San Diego La Jolla CA 03 yes 0260 University of Central Missouri Warrensburg MO 09 no 1456 University of Detroit Mercy Detroit MI 17 no 1274 University of Detroit Mercy Detroit MI 17 no 9567 University of Hawaii at Manoa Honolulu HI 02 no 9174 University of Mawaii at Manoa P | | • | | | | no | | | | | |
| 1893 United States Military Academy | | | | | | yes | | | | | |
| 1100 United States Naval Academy Annapolis MD 09 yes 0707 University of Arkansas at Pine Bluff Pine Bluff AR 34 yes 0382 University of Bridgeport Bridgeport CT 11 no 0257 University of Galifornia-Riverside CA 03 yes 0260 University of California-San Diego La Jolla CA 03 yes 0456 University of California-San Diego La Jolla CA 03 yes 0456 University of Central Oklahoma Edmond OK 08 no 1276 University of Detroit Mercy Detroit MI 17 no 0567 University of Hawaii at Manoa Honolulu HI 10 no 9109 University of Hawaii at Manoa Honolulu HI 10 no 9109 University of Hawaii at Manoa Honolulu HI 10 no 9109 University of Hawaii at Manoa Honolulu HI <td< td=""><td></td><td></td><td></td><td></td><td>09</td><td>yes</td></td<> | | | | | 09 | yes | | | | | |
| 0076University of Arkansas at Pine BluffPine BluffAR34yes0382University of BridgeportBridgeportCT11no0575University of California-Los AngelesLos AngelesCA03yes0560University of California-Sno DiegoLa JollaCA01yes0450University of Central MissouriWarrensburgMO09no1476University of Central OklahomaEdmondOK08no1276University of Detroit MercyDetroitMI17no0567University of Hawaii at ManoaHonoluluHI02no1099University of IdahoMoscowID01yes4890University of IdahoMoscowID01yes4890University of Ilinois at SpringfieldSpringfieldIL09yes4981University of May Hardin-BaylorBeltonTX21yes4071University of Massachusetts AmherstAmherstMA02yes4072University of Massachusetts-DartmouthNorth DartmouthMA09yes4080University of Michigan-FlintFlintMI03no1294University of Michigan-FlintFlintMI03no1375University of MorthealloMontevalloAnn ArborMI03no1480University of Forth Carolina at Chapel HillChapel HillNC03no <td></td> <td></td> <td></td> <td>NY</td> <td></td> <td>yes</td> | | | | NY | | yes | | | | | |
| 0382University of BridgeportBridgeportCT11no0257University of California-Los AngelesLos AngelesCA03yes0260University of California-RiversideRiversideCA01yes0260University of California-San DiegoLa JollaCA03yes0261University of Central MissouriWarrensburgMO09no02147University of Central OklahomaEdmondOK08no1276University of Detroit MercyDetroitMI17no0567University of Detroit MercyDetroitMI17no0570University of Hawaii at ManoaHonoluluHI02no0109University of Hawaii West OahuPearl CityHI10no0584University of IdahoMoscowID01yes0984University of Illinois at SpringfieldSpringfieldIL09yes0984University of LouisvilleLouisvilleKY02yes2631University of Massachusetts AmherstAmherstMA02yes1207University of Massachusetts AmherstAmherstMA02yes1208University of Michigan-FlintFlintMI03yes1209University of Michigan-FlintFlintMI03no1210University of NorthevalloAnn ArborMontevalloAL08yes1223 <td></td> <td></td> <td>•</td> <td>MD</td> <td>09</td> <td>yes</td> | | | • | MD | 09 | yes | | | | | |
| 0257University of California-Los AngelesLos AngelesCA03yes0262University of California-RiversideRiversideCA01yes0260University of California-San DiegoLa JollaCA03yes1456University of Central MissouriWarrensburgMO09no1276University of Central OklahomaEdmondOK08no1276University of Detroit MercyDetroitMI17no0567University of Hawaii at ManoaHonoluluHI02no0910University of Hawaii-West OahuPearl CityHI10no0584University of IdahoMoscowID01yes4890University of IdahoMoscowID01yes4891University of Mary Hardin-BaylorBeltonTX21yes2631University of Massachusetts AmherstAmherstMA02yes2773University of Missachusetts-DartmouthNorth DartmouthMA09yes400University of Michigan-Ann ArborAnn ArborMI03yes401University of Michigan-FlintFlintMI08no402University of MinotevalloAnn ArborMI03no403University of NorthevalloMontevalloAL08yes404University of North Carolina at Chapel HillChapel HillNC03no405 | | | Pine Bluff | | | yes | | | | | |
| 0262University of California-RiversideRiversideCA01yes0260University of California-San DiegoLa JollaCA03yes1456University of Central MissouriWarrensburgMO09no2147University of Central OklahomaEdmondOK08no1276University of Central OklahomaEdmondOK08no0567University of Hawaii at ManoaHonoluluHI02no9109University of Hawaii at ManoaHonoluluHI02no9109University of Hawaii-West OahuPearl CityHI10no9584University of IdlahoMoscowID01yes4890University of Illinois at SpringfieldSpringfieldIL09yes9984University of LouisvilleLouisvilleKY02yes201University of Massachusetts AmherstAmherstMA02yes2120University of Massachusetts AmherstAmherstMA02yes2120University of Massachusetts-DartmouthNorth DartmouthMA09yes2121University of Michigan-Ann ArborAnn ArborMI03yes2122University of Michigan-FlintFlintMI08no2123University of Michigan-FlintFlintMI08no2124University of MortevalloMontevalloAL08yes2125< | | | | CT | | no | | | | | |
| 0260 University of California-San Diego La Jolla CA 03 yes 1456 University of Central Missouri Warrensburg MO 09 no 1276 University of Central Oklahoma Edmond OK 08 no 1276 University of Detroit Mercy Detroit MI 17 no 1567 University of Hawaii at Manoa Honolulu HI 02 no 1909 University of Hawaii-West Oahu Pearl City HI 10 no 1584 University of Idlinois at Springfield Springfield IL 09 yes 1909 University of Hawaii-Baylor Belton TX 21 yes 1007 University of Massachusetts-Dartmouth North Dartmouth MA 02 yes 1207 University of Massachusetts-Dartmouth North Dartmouth MA 02 yes 1208 University of Michigan-Ann Arbor Ann Arbor MI 03 yes 1209 University of Michigan-Flint Flint MI 08 no 1200 University of Montevallo Montevallo AL 08 yes 1200 University of New Hampshire-Main Campus Durham NH 02 yes 1201 University of New Hampshire-Main Campus Durham NH 02 yes 1202 University of North Carolina at Chapel Hill NC 03 no 1203 University of North Carolina at Chapel Hill NC 03 no 1204 University of North Carolina at Chapel Hill NC 03 no 1205 University of North Carolina at Chapel Hill NC 03 no 1206 University of North Carolina -Wilmington NC 09 yes 1207 University of North Carolina -Wilmington NC 09 yes 1208 University of North Carolina -Wilmington NC 09 yes 1209 University of North Carolina -Wilmington NC 09 yes 1201 University of North Carolina -Wilmington PA 08 yes 1202 University of Pennsylvania Philadelphia PA 06 yes 1203 University of Pennsylvania Philadelphia PA 06 yes 1204 University of Pennsylvania Philadelphia PA 06 yes 1205 University of Pennsylvania Philadelphia PA 06 yes 1206 University of Pennsylvania Philadelphia PA 06 yes 1207 University of Pennsylvania Philadelphia PA 06 yes 1208 University of Pennsylvania Philadelphia PA 06 yes 1209 University of Pennsylvania Philadelphia PA 06 yes 1201 University of Pennsylvania Philadelphia PA 06 yes 1202 University of Pennsylvania Philadelphia PA 06 yes 1203 University of Pennsylvania Philadelphia PA 06 yes 1204 University of Pennsylvania Philadelphia PA 06 yes 1206 Univers | 0257 | University of California-Los Angeles | 3 | CA | 03 | yes | | | | | |
| 1456 University of Central Missouri 2147 University of Central Oklahoma Edmond OK 08 no 1276 University of Detroit Mercy Detroit MI 177 no 1767 University of Detroit Mercy Detroit MI 177 no 1768 University of Hawaii at Manoa Honolulu HI 02 no 1768 University of Hawaii at Manoa Honolulu HI 177 no 1878 University of Hawaii at Manoa Honolulu HI 187 No 1878 University of Hawaii at Manoa Honolulu HI 198 University of Hawaii-West Oahu Pearl City HI 199 University of Hawaii-West Oahu Hoscow HD 10 10 10 10 10 10 10 10 10 10 10 10 10 | 0262 | University of California-Riverside | Riverside | CA | 01 | yes | | | | | |
| 2147University of Central OklahomaEdmondOK08no1276University of Detroit MercyDetroitMI17no9767University of Hawaii at ManoaHonoluluHI02no9109University of Hawaii-West OahuPearl CityHI10no9584University of IdahoMoscowID01yes9895University of Ildinois at SpringfieldSpringfieldIL09yes9849University of LouisvilleLouisvilleKY02yes2631University of Mary Hardin-BaylorBeltonTX21yes2631University of Massachusetts AmherstAmherstMA02yes2737University of Massachusetts-DartmouthNorth DartmouthMA09yes1294University of Mishigan-Ann ArborAnn ArborMI03yes1294University of Michigan-FlintFlintMI08no1365University of Minnesota-Twin CitiesMinneapolisMN03no1002University of MorthevalloMontevalloAL08yes1034University of New Hampshire-Main CampusDurhamNH02yes1040University of North Carolina at Chapel HillChapel HillNC03no1071University of North Carolina-WilmingtonWilmingtonNC09yes1072University of Norther DameSouth BendIN06y | | | La Jolla | CA | 03 | yes | | | | | |
| 1276 University of Detroit Mercy Detroit University of Hawaii at Manoa Honolulu HI DO2 NO 109 University of Hawaii-West Oahu Pearl City HII 10 NO 10584 University of Idaho Moscow ID DI UNIVERSITY OF Idaho Vess ID DI DI Vess ID DI Vess ID DI | 1456 | University of Central Missouri | Warrensburg | MO | 09 | no | | | | | |
| OSF University of Hawaii at Manoa Honolulu HI O2 no | | | Edmond | OK | 80 | no | | | | | |
| 9109 University of Hawaii-West Oahu Pearl City HI 10 no 0584 University of Idaho Moscow ID 01 yes 4890 University of Illinois at Springfield Springfield IL 09 yes 2631 University of Mary Hardin-Baylor Belton TX 21 yes 2731 University of Mary Hardin-Baylor Belton TX 21 yes 2731 University of Massachusetts Amherst Amherst MA 02 yes 2731 University of Massachusetts Amherst North Dartmouth MA 09 yes 2741 University of Massachusetts-Dartmouth North Dartmouth MA 09 yes 2742 University of Michigan-Ann Arbor Ann Arbor MI 03 yes 2743 University of Michigan-Flint Flint MI 08 no 08 North Oath Oath Oath Oath Oath Oath Oath Oa | 1276 | University of Detroit Mercy | Detroit | MI | 17 | no | | | | | |
| 0584University of IdahoMoscowID01yes4890University of Illinois at SpringfieldSpringfieldIL09yes9084University of LouisvilleLouisvilleKY02yes2631University of Mary Hardin-BaylorBeltonTX21yes1207University of Massachusetts AmherstAmherstMA02yes5773University of Massachusetts-DartmouthNorth DartmouthMA09yes1294University of Michigan-Ann ArborAnn ArborMI03yes6400University of Michigan-FlintFlintMI08no1365University of MontevalloMontevalloAL08yes1609University of MontevalloMontevalloAL08yes1609University of Newada-RenoRenoNV01no1623University of New Hampshire-Main CampusDurhamNH02yes1984University of North Carolina at Chapel HillChapel HillNC03no1991University of North Carolina-WilmingtonWilmingtonNC09yes2031University of North DakotaGrand ForksND01yes322University of Northe DameSouth BendIN06yes2341University of PennsylvaniaPhiladelphiaPA06yes2341University of PennsylvaniaPhiladelphiaPA08yes | | | Honolulu | HI | 02 | no | | | | | |
| 4890University of Illinois at SpringfieldSpringfieldIL09yes0984University of LouisvilleLouisvilleKY02yes2631University of Mary Hardin-BaylorBeltonTX21yes1207University of Massachusetts AmherstAmherstMA02yes5773University of Michigan-Ann ArborAnn ArborMI03yes6400University of Michigan-FlintFlintMI08no1365University of Minnesota-Twin CitiesMinneapolisMN03no0002University of Nevada-RenoMontevalloAL08yes1699University of Nevada-RenoRenoNV01no1623University of New Hampshire-Main CampusDurhamNH02yes1984University of North Carolina at Chapel HillChapel HillNC03no1991University of North Carolina-WilmingtonWilmingtonNC09yes0322University of North DakotaGrand ForksND01yes0322University of Northe DameSouth BendIN06yes0324University of Pittsburgh-BradfordBradfordPA06yes2341University of Pittsburgh-BradfordBradfordPA08no2342University of Pittsburgh-BradfordBradfordPA08no2343University of Pittsburgh-BradfordBradfordPA08 <td></td> <td></td> <td>Pearl City</td> <td>HI</td> <td>10</td> <td>no</td> | | | Pearl City | HI | 10 | no | | | | | |
| 0984University of LouisvilleLouisvilleKY02yes2631University of Mary Hardin-BaylorBeltonTX21yes1207University of Massachusetts AmherstAmherstMA02yes5773University of Massachusetts-DartmouthNorth DartmouthMA09yes1294University of Michigan-Ann ArborAnn ArborMI03yes6400University of Michigan-FlintFlintMI08no3365University of Minnesota-Twin CitiesMinneapolisMN03no0002University of MontevalloMontevalloAL08yes1609University of Nevada-RenoRenoNV01no1623University of North Carolina at Chapel HillChapel HillNC03no1984University of North Carolina at Chapel HillChapel HillNC03no1991University of North Carolina-WilmingtonWilmingtonNC09yes2031University of North DakotaGrand ForksND01yes322University of Northern ColoradoGreeleyCO09yes2341University of PennsylvaniaPhiladelphiaPA06yes2342University of Pittsburgh-BradfordBradfordPA08yes2343University of Pittsburgh-JohnstownJohnstownPA08no2342University of Pittsburgh-Pittsburgh CampusPittsburgh </td <td>0584</td> <td>University of Idaho</td> <td>Moscow</td> <td>ID</td> <td>01</td> <td>yes</td> | 0584 | University of Idaho | Moscow | ID | 01 | yes | | | | | |
| 2631 University of Mary Hardin-Baylor 2631 University of Massachusetts Amherst 273 University of Massachusetts Amherst 274 University of Massachusetts Amherst 275 University of Massachusetts-Dartmouth 275 University of Michigan-Ann Arbor 276 University of Michigan-Flint 277 University of Michigan-Flint 278 University of Minesota-Twin Cities 279 University of Minnesota-Twin Cities 270 University of Montevallo 270 University of Montevallo 271 University of Montevallo 272 University of Nevada-Reno 273 University of New Hampshire-Main Campus 274 University of North Carolina at Chapel Hill 275 University of North Carolina at Chapel Hill 276 University of North Carolina-Wilmington 277 University of North Dakota 278 University of North Dakota 278 University of Northern Colorado 278 University of Northern Colorado 279 University of Northern Colorado 270 University of Northern Colorado 270 University of Pennsylvania 270 University of Pittsburgh-Bradford 271 University of Pittsburgh-Bradford 272 University of Pittsburgh-Bradford 273 University of Pittsburgh-Bradford 274 University of Puget Sound 275 University of Rochester 276 University of Rochester 277 University of San Diego 277 University of South Carolina-Aiken 278 University of South Carolina-Aiken 279 University of South Carolina-Aiken 270 University of South Carolina-Aiken 270 University of South Carolina-Aiken 271 University of South Carolina-Aiken 272 University of South Carolina-Aiken 273 University of South Carolina-Aiken 274 University of South Carolina-Aiken 275 University of South Carolina-Aiken 276 University of South Carolina-Aiken 277 University of South Carolina-Aiken 278 University of South Carolina-Aiken 279 University of South Carolina-Aiken 270 University of South Carolina-Aiken 270 University of South Carolina-Aiken | 4890 | University of Illinois at Springfield | Springfield | IL | 09 | yes | | | | | |
| 1207 University of Massachusetts Amherst Amherst MA 02 yes 5773 University of Massachusetts-Dartmouth North Dartmouth MA 09 yes 1294 University of Michigan-Ann Arbor Ann Arbor MI 03 yes 6400 University of Michigan-Flint Flint MI 08 no 1365 University of Minesota-Twin Cities Mineapolis MN 03 no 1465 University of Montevallo Montevallo AL 08 yes 1609 University of Nevada-Reno Reno NV 01 no 1623 University of New Hampshire-Main Campus Durham NH 02 yes 1984 University of North Carolina at Chapel Hill NC 03 no 1991 University of North Carolina-Wilmington Wilmington NC 09 yes 10322 University of North Dakota Grand Forks ND 01 yes 10322 University of Northern Colorado Greeley CO 09 yes 1041 University of Northern Colorado Greeley CO 09 yes 1041 University of Pennsylvania Philadelphia PA 06 yes 1042 University of Pittsburgh-Bradford Bradford PA 08 yes 1044 University of Pittsburgh-Bradford Bradford PA 08 yes 1044 University of Puget Sound Tacoma WA 14 yes 1045 University of Redlands Redlands Redlands CA 13 yes 1046 University of Redlands Redlands Redlands CA 13 yes 1046 University of San Diego CA 04 yes 1046 University of South Carolina-Aiken Aiken SC 08 yes 1046 University of South Carolina-Aiken Aiken SC 08 | 0984 | University of Louisville | Louisville | KY | | yes | | | | | |
| 5773 University of Massachusetts-Dartmouth 1294 University of Michigan-Ann Arbor Ann Arbor Ann Arbor MI 03 yes 6400 University of Michigan-Flint Flint MI 08 no 1365 University of Minnesota-Twin Cities Minneapolis MN 03 no 0002 University of Montevallo University of Nevada-Reno Reno NV 01 no 1623 University of New Hampshire-Main Campus University of North Carolina at Chapel Hill Chapel Hill NC 03 no 1991 University of North Carolina-Wilmington Wilmington Wilmington NC 09 yes 0322 University of Northen Colorado Greeley CO 09 yes 785 University of Northen Colorado Greeley CO 09 yes 2341 University of Pennsylvania Philadelphia PA 06 yes 2342 University of Pittsburgh-Bradford Bradford PA 08 yes 244 University of Pittsburgh-Johnstown Johnstown PA 08 yes 244 University of Puget Sound Tacoma WA 14 yes 245 University of Rodhester NY 05 yes 26138 University of South Carolina-Aiken Aiken SC 08 yes | 2631 | | Belton | TX | 21 | yes | | | | | |
| 1294 University of Michigan-Ann Arbor Ann Arbor Blint Blint MI 08 no 1365 University of Minnesota-Twin Cities Minneapolis MN 03 no 0002 University of Montevallo Montevallo AL 08 yes 1609 University of Nevada-Reno Reno NV 01 no 1623 University of New Hampshire-Main Campus Durham NH 02 yes 1984 University of North Carolina at Chapel Hill Chapel Hill NC 03 no 1991 University of North Carolina-Wilmington Wilmington NC 09 yes 1031 University of North Dakota Grand Forks ND 01 yes 1032 University of North Dakota Greeley CO 09 yes 101 University of Northen Colorado Greeley CO 09 yes 101 University of Pennsylvania Philadelphia PA 06 yes 101 University of Pittsburgh-Bradford Bradford PA 08 yes 101 University of Pittsburgh-Bradford Bradford PA 08 yes 101 University of Pittsburgh-Pittsburgh Campus Pittsburgh PA 03 yes 101 University of Pittsburgh-Pittsburgh Campus Pittsburgh PA 08 yes 101 University of Pittsburgh-Pittsburgh PA 08 yes 101 University of Pittsburgh PA 08 yes 101 University of Pachester PA 08 ye | 1207 | University of Massachusetts Amherst | Amherst | MA | | yes | | | | | |
| 6400 University of Michigan-Flint Flint MI 08 no 1365 University of Minnesota-Twin Cities Minneapolis MN 03 no 0002 University of Montevallo Montevallo AL 08 yes 1609 University of Nevada-Reno Reno NV 01 no 1623 University of New Hampshire-Main Campus Durham NH 02 yes 1984 University of North Carolina at Chapel Hill NC 03 no 1991 University of North Carolina-Wilmington Wilmington NC 09 yes 2031 University of North Dakota Grand Forks ND 01 yes 0322 University of Northen Colorado Greeley CO 09 yes University of Northen Colorado Greeley CO 09 yes 241 University of Norte Dame South Bend IN 06 yes 2341 University of Pennsylvania Philadelphia PA 06 yes 2340 University of Pittsburgh-Bradford Bradford PA 08 yes 2340 University of Pittsburgh-Johnstown Johnstown PA 08 no 2342 University of Pittsburgh-Pittsburgh Campus Pittsburgh PA 03 yes 2844 University of Redlands Redlands CA 13 yes 2844 University of Rochester Rochester NY 05 yes 26138 University of South Carolina-Aiken Aiken SC 08 yes | 5773 | University of Massachusetts-Dartmouth | North Dartmouth | MA | 09 | yes | | | | | |
| 1365 University of Minnesota-Twin Cities Minneapolis MN 03 no 0002 University of Montevallo Montevallo AL 08 yes 1609 University of Nevada-Reno Reno NV 01 no 1623 University of New Hampshire-Main Campus Durham NH 02 yes 1984 University of North Carolina at Chapel Hill Chapel Hill NC 03 no 1991 University of North Carolina-Wilmington Wilmington NC 09 yes 2031 University of North Carolina-Wilmington Grand Forks ND 01 yes 2032 University of Northern Colorado Greeley CO 09 yes 2040 University of Northern Colorado Greeley CO 09 yes 2341 University of Norte Dame South Bend IN 06 yes 2341 University of Pennsylvania Philadelphia PA 06 yes 2340 University of Pittsburgh-Bradford Bradford PA 08 yes 2340 University of Pittsburgh-Johnstown Johnstown PA 08 no 2342 University of Pittsburgh-Pittsburgh Campus Pittsburgh PA 03 yes 2844 University of Puget Sound Tacoma WA 14 yes 2844 University of Redlands Redlands CA 13 yes 285 University of Redlands Redlands CA 13 yes 286 University of Son Diego CA 04 yes 286 University of Son Diego CA 086 yes 286 University of Son Diego CA 086 yes 286 University of Son Diego CA 086 yes 286 University of South Carolina-Aiken Aiken SC 086 yes 286 University of South Carolina-Aiken | 1294 | University of Michigan-Ann Arbor | Ann Arbor | MI | 03 | yes | | | | | |
| 0002University of MontevalloMontevalloAL08yes1609University of Nevada-RenoRenoNV01no1623University of New Hampshire-Main CampusDurhamNH02yes1984University of North Carolina at Chapel HillChapel HillNC03no1991University of North Carolina-WilmingtonWilmingtonNC09yes2031University of North DakotaGrand ForksND01yes0322University of Northern ColoradoGreeleyCO09yes785University of Northe DameSouth BendIN06yes2341University of PennsylvaniaPhiladelphiaPA06yes6232University of Pittsburgh-BradfordBradfordPA08yes2340University of Pittsburgh-JohnstownJohnstownPA08no2342University of Pittsburgh-Pittsburgh CampusPittsburghPA03yes2844University of Puget SoundTacomaWA14yes0265University of RedlandsRedlandsCA13yes1889University of RochesterRochesterNY05yes1889University of San DiegoSan DiegoCA04yes6138University of South Carolina-AikenAikenSC08yes | 6400 | University of Michigan-Flint | Flint | MI | | no | | | | | |
| 1609 University of Nevada-Reno 1623 University of New Hampshire-Main Campus 1984 University of North Carolina at Chapel Hill 1991 University of North Carolina-Wilmington 1991 University of North Dakota 1992 University of North Dakota 1992 University of Northern Colorado 1993 University of Northern Colorado 1994 University of Northern Colorado 1995 University of Northern Colorado 1996 University of Pennsylvania 1997 University of Pennsylvania 1998 University of Pennsylvania 1999 University of Pennsylvania 1999 University of Pennsylvania 1990 University of Pennsylvania 1991 University of Pennsylvania 2006 University of Pittsburgh-Bradford 2007 University of Pittsburgh-Johnstown 2008 University of Pittsburgh-Pittsburgh Campus 2008 Pittsburgh 2009 PA 2009 University of Pittsburgh-Pittsburgh Campus 2009 PA 2 | | | | MN | 03 | no | | | | | |
| 1623 University of New Hampshire-Main Campus 1984 University of North Carolina at Chapel Hill 1991 University of North Carolina-Wilmington 1991 University of North Dakota 1991 University of North Dakota 1992 University of North Dakota 1993 University of Northern Colorado 1994 University of Northern Colorado 1995 Greeley 1996 CO 1996 Yes 1997 CO 1997 Yes 1998 University of Notre Dame 1999 University of Northern Colorado 1999 University of Northern Colorado 1990 Greeley 1999 CO 1999 Yes 1999 CO 1999 Yes 1999 CO 1999 Yes 1999 CO 1999 Yes 1999 Ves 2011 University of Pennsylvania 1991 University of Penns | 0002 | University of Montevallo | Montevallo | AL | 80 | yes | | | | | |
| 1984 University of North Carolina at Chapel Hill Chapel Hill NC 03 no 1991 University of North Carolina-Wilmington Wilmington NC 09 yes 2031 University of North Dakota Grand Forks ND 01 yes 0322 University of Northern Colorado Greeley CO 09 yes 785 University of Notre Dame South Bend IN 06 yes 2341 University of Pennsylvania Philadelphia PA 06 yes 6232 University of Pittsburgh-Bradford Bradford PA 08 yes 2340 University of Pittsburgh-Johnstown Johnstown PA 08 no 2342 University of Pittsburgh-Pittsburgh Campus Pittsburgh PA 03 yes 2844 University of Puget Sound Tacoma WA 14 yes 0265 University of Redlands Redlands CA 13 yes 1889 University of Son Diego San Diego CA 04 yes 6138 University of South Carolina-Aiken Aiken SC 08 yes | | | | | | no | | | | | |
| 1991 University of North Carolina-Wilmington 2031 University of North Dakota 322 University of Northern Colorado 323 University of Notre Dame 334 University of Pennsylvania 424 University of Pittsburgh-Johnstown 4342 University of Pittsburgh-Pittsburgh Campus 4344 University of Pittsburgh-Pittsburgh Campus 4345 University of Pittsburgh-Sound 4346 University of Pittsburgh Campus 4346 University of Pittsburgh Campus 4347 University of Pittsburgh Campus 4348 University of Pittsburgh Campus 4349 University of Pittsburgh Campus 4340 University of Pittsburgh Campus 4341 University of Pittsburgh Campus 4342 University of Pittsburgh Campus 4344 University of Pittsburgh Campus 4345 University of Redlands 445 University of Redlands 446 University of Redlands 456 University of Son Diego 457 University of Son Diego 458 University of South Carolina-Aiken 458 University of South Carolina-Aiken 458 University of South Carolina-Aiken 459 University of South Carolina-Aiken 450 University of South Carolina-Aiken | 1623 | | | | | yes | | | | | |
| 2031University of North DakotaGrand ForksND01yes0322University of Northern ColoradoGreeleyCO09yes785University of Notre DameSouth BendIN06yes2341University of PennsylvaniaPhiladelphiaPA06yes6232University of Pittsburgh-BradfordBradfordPA08yes2340University of Pittsburgh-JohnstownJohnstownPA08no2342University of Pittsburgh-Pittsburgh CampusPittsburghPA03yes2844University of Puget SoundTacomaWA14yes0265University of RedlandsRedlandsCA13yes1889University of RochesterRochesterNY05yes7274University of San DiegoSan DiegoCA04yes6138University of South Carolina-AikenAikenSC08yes | 1984 | | | | | no | | | | | |
| 0322University of Northern ColoradoGreeleyCO09yes785University of Notre DameSouth BendIN06yes2341University of PennsylvaniaPhiladelphiaPA06yes6232University of Pittsburgh-BradfordBradfordPA08yes2340University of Pittsburgh-JohnstownJohnstownPA08no2342University of Pittsburgh-Pittsburgh CampusPittsburghPA03yes2844University of Puget SoundTacomaWA14yes0265University of RedlandsRedlandsCA13yes1889University of RochesterRochesterNY05yes7274University of San DiegoSan DiegoCA04yes6138University of South Carolina-AikenAikenSC08yes | | | | | | yes | | | | | |
| 785 University of Notre Dame 2341 University of Pennsylvania Philadelphia PA 06 yes 6232 University of Pittsburgh-Bradford Bradford PA 08 yes 2340 University of Pittsburgh-Johnstown Johnstown PA 08 no 2342 University of Pittsburgh-Pittsburgh Campus Pittsburgh PA 03 yes 2844 University of Puget Sound Tacoma WA 14 yes 0265 University of Redlands Redlands Redlands CA 13 yes 1889 University of Son Diego San Diego CA 04 yes 6138 University of South Carolina-Aiken Aiken SC 08 | | | | | | yes | | | | | |
| 2341 University of Pennsylvania Philadelphia PA 06 yes 6232 University of Pittsburgh-Bradford Bradford PA 08 yes 2340 University of Pittsburgh-Johnstown Johnstown PA 08 no 2342 University of Pittsburgh-Pittsburgh Campus Pittsburgh PA 03 yes 2844 University of Puget Sound Tacoma WA 14 yes 0265 University of Redlands Redlands CA 13 yes 1889 University of Rochester Rochester NY 05 yes 7274 University of San Diego CA 04 yes 6138 University of South Carolina-Aiken Aiken SC 08 yes | | , | | | | yes | | | | | |
| 6232 University of Pittsburgh-Bradford Bradford PA 08 yes 2340 University of Pittsburgh-Johnstown Johnstown PA 08 no 2342 University of Pittsburgh-Pittsburgh Campus Pittsburgh PA 03 yes 2844 University of Puget Sound Tacoma WA 14 yes 0265 University of Redlands Redlands Redlands CA 13 yes 1889 University of Rochester Rochester NY 05 yes 7274 University of San Diego San Diego CA 04 yes 6138 University of South Carolina-Aiken Aiken SC 08 yes | | | | | | yes | | | | | |
| 2340University of Pittsburgh-JohnstownJohnstownPA08no2342University of Pittsburgh-Pittsburgh CampusPittsburghPA03yes2844University of Puget SoundTacomaWA14yes0265University of RedlandsRedlandsCA13yes1889University of RochesterRochesterNY05yes7274University of San DiegoSan DiegoCA04yes6138University of South Carolina-AikenAikenSC08yes | | | | | | yes | | | | | |
| 2342University of Pittsburgh-Pittsburgh CampusPittsburghPA03yes2844University of Puget SoundTacomaWA14yes0265University of RedlandsRedlandsCA13yes1889University of RochesterRochesterNY05yes7274University of San DiegoSan DiegoCA04yes6138University of South Carolina-AikenAikenSC08yes | 6232 | | Bradford | | | yes | | | | | |
| 2844University of Puget SoundTacomaWA14yes0265University of RedlandsRedlandsCA13yes1889University of RochesterRochesterNY05yes7274University of San DiegoSan DiegoCA04yes6138University of South Carolina-AikenAikenSC08yes | | | | | | no | | | | | |
| 0265University of RedlandsRedlandsCA13yes1889University of RochesterRochesterNY05yes7274University of San DiegoSan DiegoCA04yes6138University of South Carolina-AikenAikenSC08yes | | | 3 | | | yes | | | | | |
| 1889University of RochesterRochesterNY05yes7274University of San DiegoSan DiegoCA04yes6138University of South Carolina-AikenAikenSC08yes | | | | | | yes | | | | | |
| 7274 University of San Diego San Diego CA 04 yes 6138 University of South Carolina-Aiken Aiken SC 08 yes | | | | | | yes | | | | | |
| 6138 University of South Carolina-Aiken Aiken SC 08 yes | | | | | | yes | | | | | |
| | | | 3 | | | yes | | | | | |
| | | | | | | yes | | | | | |
| 2458 University of South Carolina-Columbia Columbia SC 03 no | 2458 | University of South Carolina-Columbia | Columbia | SC | 03 | no | | | | | |

| ACE | Institution | City | State | Stratification Cell | Included in National Norms |
|------|---|------------------|-------|------------------------|-------------------------------|
| 0624 | University of St Francis | Joliet | IL | 17 | yes |
| | University of the Pacific | Stockton | CA | 04 | yes |
| 2302 | University of the Sciences in Philadelphia | Philadelphia | PA | 13 | yes |
| 2731 | University of Utah | Salt Lake City | UT | 02 | no |
| | University of Vermont | Burlington | VT | 03 | yes |
| 4895 | University of South Florida-Saint Petersburg | Saint Petersburg | FL | 08 | no |
| 0544 | Valdosta State University | Valdosta | GA | 08 | no |
| 0787 | Valparaiso University | Valparaiso | IN | 23 | yes |
| 2567 | Vanderbilt University | Nashville | TN | 06 | yes |
| 5053 | Vanguard University of Southern California | Costa Mesa | CA | 21 | no |
| 1891 | Vassar College | Poughkeepsie | NY | 14 | no |
| | Villa Maria College Buffalo | Buffalo | NY | 16 | yes |
| | Villanova University | Villanova | PA | 05 | yes |
| 2824 | Virginia Polytechnic Institute and State University | Blacksburg | VA | 03 | yes |
| | Virginia Union University | Richmond | VA | 38 | yes |
| | Voorhees College | Denmark | SC | 38 | yes |
| 0789 | Wabash College | Crawfordsville | IN | 13 | yes |
| | Wake Forest University | Winston-Salem | NC | 06 | no |
| | Walsh University | Canton | ОН | 17 | yes |
| | Warren Wilson College | Swannanoa | NC | 23 | yes |
| | Washington & Jefferson College | Washington | PA | 13 | yes |
| | Washington and Lee University | Lexington | VA | 14 | yes |
| | Wayne State College | Wayne | NE | 08 | no |
| | Waynesburg University | Waynesburg | PA | 21 | yes |
| | Webb Institute | Glen Cove | NY | 14 | yes |
| | Webster University | Saint Louis | MO | 13 | yes |
| | Wells College | Aurora | NY | 13 | yes |
| | Wesleyan College | Macon | GA | 22 | yes |
| | Wesleyan University | Middletown | CT | 14 | yes |
| | West Virginia Wesleyan College | Buckhannon | WV | 22 | yes |
| | Western New England College | Springfield | MA | 12 | yes |
| | Westminster College-New Wilmington | New Wilmington | PA | 22 | no |
| | Wheaton College-Norton | Norton | MA | 14 | yes |
| | Wheaton College-Wheaton | Wheaton | IL | 23 | yes |
| | Wheeling Jesuit University | Wheeling | WV | 17 | yes |
| | Whitman College | Walla Walla | WA | 14 | yes |
| | Whitworth University | Spokane | WA | 23 | yes |
| | Widener University-Main Campus | Chester | PA | 12 | no |
| | Wilkes University | Wilkes-Barre | PA | 12 | yes |
| 2215 | Willamette University | Salem | OR | 14 | yes |
| | Williams College | Williamstown | MA | 14 | yes |
| | Wilson College | Chambersburg | PA | 21 | yes |
| | Wingate University | Wingate | NC | 21 | yes |
| | Winston-Salem State University | Winston-Salem | NC | 34 | yes |
| | Wofford College | Spartanburg | SC | 23 | no |
| 1026 | Xavier University of Louisiana | New Orleans | LA | 39 | yes |

APPENDIX D

The Precision of the Normative Data and Their Comparisons



THE PRECISION OF THE NORMATIVE DATA AND THEIR COMPARISONS

A common question asked about sample surveys relates to the precision of the data, which is typically reported as the accuracy of a percentage "plus or minus x percentage points." This figure, which is known as a confidence interval, can be estimated for items of interest if one knows the response percentage and its standard error.

Given the CIRP's large normative sample, the calculated standard error associated with any particular response percentage will be small (as will its confidence interval). It is important to note, however, that traditional methods of calculating standard error assume conditions which, (as is the case with most real sample survey data), do not apply here. Moreover, there are other possible sources of error which should be considered in comparing data across normative groups, across related item categories, and over time. In reference to the precision of the CIRP data, these concerns include:

1) Traditional methods of calculating standard error assume that the <u>individuals</u> were selected through simple random sampling. Given the complex stratified design of the CIRP, where whole institutions participate, it is likely that the actual standard errors will be somewhat larger than the standard error estimates produced through traditional computational methods. In addition, while every effort has been made to maximize the comparability of the institutional sample from year to year (repeat participation runs

about 90 percent), comparability is reduced by non-repeat participation and year-to-year variation in the quality of data collected by continuing institutional participants. While the CIRP stratification and weighting procedures are designed to minimize this institutional form of "response bias," an unknown amount of non-random variation is introduced into the results.

- 2) The wording of some questions in the survey instrument, the text and number of response options, and their order of presentation have changed over the years. We have found that even small changes can produce large order and context effects. Given this, the *exact* wording and order of items on the survey instrument (see Appendix B) should be examined carefully prior to making comparisons across survey years.
- 3) Substantial changes in the institutional stratification scheme were made in 1968, 1971, 1975, 2001, and 2008. These changes resulted in a revision of the weights applied to individual institutions. Stratification cell assignments of a few institutions may also change from time to time, but the scale of these changes and their effect on the national normative results are likely to be small in comparison to other sources of bias.

Since it is impractical to report statistical indicators for every percentage in every CIRP comparison group, it is important for those who are interested to be able to estimate the precision of the data. Toward this end, Table D1 provides estimates of standard errors for comparison groups of various sizes and for different percentages¹ which can be used to derive confidence interval estimates.

For example, suppose the item we are interested in has a response percentage of 15.7 percent among students at all nonsectarian four-year colleges (a normative group that is 39,525 in size). First, we choose the column that is closest to the observed percentage 15.7—in this case "15%." Next, we select the row closest to the unweighted sample size of 39,525—in this case "40,000." Consulting Table D1, we find the estimated standard error would be .179.

To calculate the confidence interval at the 95% probability level, we multiply the estimated standard error by the critical value of t for the unweighted sample size (which, for all CIRP comparison groups, will be equal to 1.96 at the .05 level of probability).3 In this example, we would multiply the estimated standard error of .179 by 1.96, which yields .350. If we round this figure to a single decimal point we would then estimate our confidence interval to be $15.7 \pm .4$. In practical terms, this confidence interval means that if we were to replicate this survey using the same size sample, we would expect that the resulting percentage would fall between 15.3 percent and 16.1 percent 95 times out of 100.

Table D1. Estimated Standard Errors of Percentages for Comparison Groups of Various Sizes

| Unweighted size of | Percentage | | | | | | | | | | |
|--------------------|------------|------|-------|-------|-------|-------|-------|-------|-------|-------|-------|
| comparison groups | 1% | 5% | 10% | 15% | 20% | 25% | 30% | 35% | 40% | 45% | 50% |
| 500 | .445 | .975 | 1.342 | 1.597 | 1.789 | 1.936 | 2.049 | 2.133 | 2.191 | 2.225 | 2.236 |
| 1,000 | .315 | .689 | .949 | 1.129 | 1.265 | 1.369 | 1.449 | 1.508 | 1.549 | 1.573 | 1.581 |
| 5,000 | .141 | .308 | .424 | .505 | .566 | .612 | .648 | .675 | .693 | .704 | .707 |
| 10,000 | .099 | .218 | .300 | .357 | .400 | .433 | .458 | .477 | .490 | .497 | .500 |
| 20,000 | .070 | .154 | .212 | .252 | .283 | .306 | .324 | .337 | .346 | .352 | .354 |
| 40,000 | .050 | .109 | .150 | .179 | .200 | .217 | .229 | .238 | .245 | .249 | .250 |
| 55,000 | .042 | .093 | .128 | .152 | .171 | .185 | .195 | .203 | .209 | .212 | .213 |
| 70,000 | .038 | .082 | .113 | .135 | .151 | .164 | .173 | .180 | .185 | .188 | .189 |
| 90,000 | .033 | .073 | .100 | .119 | .133 | .144 | .153 | .159 | .163 | .166 | .167 |
| 110,000 | .030 | .066 | .090 | .108 | .121 | .131 | .138 | .144 | .148 | .150 | .151 |
| 130,000 | .028 | .060 | .083 | .099 | .111 | .120 | .127 | .132 | .136 | .138 | .139 |
| 240,000 | .020 | .044 | .061 | .073 | .082 | .088 | .094 | .097 | .100 | .102 | .102 |

Note: Assumes simple random sampling.

 $^{^{1}\}text{Calculated by }\sqrt{\frac{x\%(100-x\%)}{N}}\text{ where }x\text{ is the percentage of interest and }N\text{ is the population count from Table A1}.$

²Since the distribution of the standard errors is symmetrical around the 50 percent mid-point, for percentages over 50 simply subtract the percentage from 100 and use the result to select the appropriate column. For example, if the percentage we were interested in was 59, 100 – 59 percent yields 41, so we would use the column labeled '40%.'

³To calculate the confidence interval at the 99% probability level the critical t value is 2.56.

ABOUT THE AUTHORS



John H. Pryor is Director of the Cooperative

Institutional Research Program (CIRP). He is also the Managing Director of the Higher Education Research Institute (HERI), where the CIRP surveys are administered. Mr. Pryor's specific interests are in college student alcohol use, health issues, at-risk behaviors and survey research methodology. As the Director of the CIRP surveys, he conducts longitudinal research on the changing nature of college students and the impact of college.

Sylvia Hurtado is Professor and Director of the Higher Education Research Institute at UCLA in the Graduate School of Education and Information Studies. Dr. Hurtado has published numerous articles and books related to her primary interest in student educational outcomes, campus climates, college impact on student development, and diversity in higher education. She has served on numerous editorial boards for journals in education and served on the boards for the American Association of Higher Education (AAHE), the Higher Learning Commission, and is past-President of the Association for the Study of Higher Education (ASHE). Black Issues in Higher Education named her among the top 15 influential faculty whose work has had an impact on the academy.

Linda DeAngelo is the Cooperative Institutional Research Program's (CIRP) Assistant Director for Research. Dr. DeAngelo's primary responsibility is conducting and promoting research for educational improvement using CIRP data. In this role she interfaces with educational and institutional researchers about the potential uses of CIRP data for studies of educational effectiveness and student outcomes and how the use of advanced research methodologies can further our understanding of the college experience. Her research interests include diversity issues, student learning and change in diverse environments, post-baccalaureate educational aspirations, graduate school access, and faculty diversity.

Laura Palucki Blake is the Cooperative Institutional Research Program's (CIRP) Assistant Director. Dr. Palucki Blake's primary responsibilities include working with institutions both to implement the various CIRP surveys and to develop and communicate about effective and innovative ways of using data for institutional improvement. Dr. Palucki Blake's research interests include assessment and accountability in higher education, the use of institutional data to foster greater understanding of student learning and development, and issues of access and equity during college.

Serge Tran is the Associate Director of Data Management and Analysis at HERI. As the Associate Director, he maintains HERI's research databases; computes the National Norms tables; and produces the Institutional Profile reports and other specialized reports.



PUBLICATIONS LIST

The American Freshman: National Norms Fall 2009*

December, 2009/71 pages \$25.00

Provides national normative data on the characteristics of students attending American colleges and universities as first-time, full-time freshmen. In 2009, data from approximately 219,864 freshmen students are statistically adjusted to reflect the responses of 1.4 million students entering college. This annual report covers financial concerns, political views, social responsibility, AP courses, remedial work, and veterans.

*Note: Publications from earlier years are also available: each year dating back to 1999 for \$25.00; earlier years dating back to 1966 for \$5.00 each.

The American Freshman: Forty Year Trends

March, 2006/261 pages \$30.00

Summarizes trends data in the Cooperative Institutional Research Program (CIRP) Freshman Survey between 1966 and 2006. The report examines changes in the diversity of students entering college; parental income and students' financial concerns, issues of access and affordability in college. Trends in students' political and social attitudes are also covered.

Degree Attainment Rates at American Colleges and Universities

January, 2005/74 pages \$15.00

Provides latest information on four- and six-year degree attainment rates collected longitudinally from 262 baccalaureate-granting institutions. Differences by race, gender, and institutional type are examined. The study highlights main predictors of degree completion and provides several formulas for calculating expected institutional completion rates.

The American College Teacher: National Norms for the 2007–08 HERI Faculty Survey*

February, 2009/298 pages \$25.00

Provides an informative profile of teaching faculty at American colleges and universities. The 2007–08 Norms covers two areas: Activities and Beliefs about Undergraduate Education and Faculty Work-Life. Within these two areas the following topics are covered: goals for undergraduate education, working with underprepared students, teaching and research practice and perspectives, engaged scholarship and academic citizenship, attitudes and beliefs about diversity, institutional values and priorities as faculty perceive them, career satisfaction and perspectives, technology use, and health and wellness. Results are reported for all faculty, male and female faculty, and faculty by academic rank and institutional type.

*Note: Publications from earlier years are also available: 2004-05, 2001-02 for \$25.00; 1998-99, 1995-96 for \$22.00 each; 1992-93 for \$20.00

Advancing in Higher Education: A Portrait of Latina/o College Freshmen at Four-Year Institutions, 1975–2006

October, 2008/90 pages \$15.00

The purpose of this report is to provide a portrait of Latina/o students entering four-year colleges and universities from 1975–2006. It is intended as a data resource for higher education in understanding the unique characteristics of the increasing numbers of Latina/o first-time, full-time freshmen. The national data come from the Cooperative Institutional Research Program (CIRP) Freshman Survey. For the first time, CIRP trends are disaggregated by specific Latina/o ethnic origin group and by gender, to highlight the heterogeneity in the population unavailable in other national reports on Hispanic college students.

Beyond Myths: The Growth and Diversity of Asian American College Freshmen: 1971–2005

September, 2007/63 pages \$15.00

The first-year student trends examined in this report help to address some common characterizations of Asian American students, particularly with respect to their educational success, that are often overstated and taken out of context. The findings suggest that Asian Americans still have to overcome a number of obstacles, such as levels of family income and financial aid, to earn a coveted spot in higher education. This report features data collected from the Cooperative Institutional Research Program (CIRP) Freshman Survey. It is based on the 361,271 Asian/Asian American first-time full-time college students from 1971–2005, representing the largest compilation and analysis of data on Asian American college students ever undertaken.

First in My Family: A Profile of First-Generation College Students at Four-Year Institutions Since 1971

February, 2007/62 pages \$15.00

First-generation college students are receiving increasing attention from researchers, practitioners, and policymakers with the aim of better understanding their college decision-making process and supporting their progress in higher education. This report explores the changing dynamic between first-generation college students and their non first-generation peers by utilizing longitudinal trends data collected through the CIRP Freshman Survey (1971–2005).

Black Undergraduates From Bakke to Grutter November, 2005/41 pages \$15.00

Summarizes the status, trends and prospects of Black college freshmen using data collected from 1971 to 2004 through the Cooperative Institutional Research Program (CIRP). Based on more than half a million Black freshman students, the report examines gender differences; socioeconomic status; academic preparation and aspirations; and civic engagement.

To order call 310-825-1925 or visit the HERI publications webpage: www.gseis.ucla.edu/heri/research-publications.php Selected titles also available in e-book format: www.ucpress.edu

